

Article

# Parameterization, Analysis, and Risk Management in a Comprehensive Management System with Emphasis on Energy and Performance (ISO 50001: 2018)

P. Pablo Poveda-Orjuela <sup>1,\*</sup>, J. Carlos García-Díaz <sup>2</sup>, Alexander Pulido-Rojano <sup>3</sup> and Germán Cañón-Zabala <sup>4</sup>

- <sup>1</sup> ASTEQ Technology, 53 Street No. 53-15, Barranquilla 080020, Colombia
- <sup>2</sup> Centre for Quality and Change Management, Universitat Politècnica de València, Camino de Vera, s/n. 46022 Valencia, Spain; juagardi@eio.upv.es
- <sup>3</sup> Industrial Engineering Department, Universidad Simón Bolívar, Av. 59 No. 59-92, Barranquilla 080020, Colombia; apulido3@unisimonbolivar.edu.co
- <sup>4</sup> QUARA Group, 157 Street No. 13 B-20, Bogotá 110121, Colombia; gcanonz@quaragroup.com
- \* Correspondence: pedpoor@doctor.upv.es or ppoveda@asteqtech.com; Tel.: +57-3008897111

Received: 7 September 2020; Accepted: 13 October 2020; Published: 26 October 2020



**Abstract:** The future of business development relies on the effective management of risks, opportunities, and energy and water resources. Here, we evaluate the application of best practices to identify, analyze, address, monitor, and control risks and opportunities (R/O) according to ISO 31000 and 50000. Furthermore, we shed light on tools, templates, ISO guides, and international documents that contribute to classifying, identifying, formulating control, and managing R/O parameterization in a comprehensive management system model, namely CMS QHSE3+, which consists of quality (Q), health and safety (HS), environmental management (E), energy efficiency (E2), and other risk components (+) that include comprehensive biosecurity and biosafety. By focusing on the deployment of R/O-based thinking (ROBT) at strategic and operational levels, we show vulnerability reduction in CMS QHSE3+ by managing energy, efficiency, and sustainability.

**Keywords:** risks and opportunities management; comprehensive management system; parameterization; vulnerability; energy efficiency; ISO 31000; sustainable success

### 1. Introduction. Problem Analysis, Research Objectives, and Study Approach

### 1.1. Vulnerability and Low Sustainability of Entrepreneurship Efforts

In the 1950s, no one could have imagined that the first few decades of the new millennium would give companies a harsh confrontation for survival due to the acute economic situation caused by COVID-19 [1–9]. Statistics between 2000 and 2019 revealed that more than 80% of SMEs declared bankruptcy within 5 years of operation due to issues related to profitability, external environment, and internal decision-making, planning, the execution of good management practices [5–9], or the weight of what Phillipe Kottler called the "marketing war" [10].

The problem is exacerbated by the difficult conditions that entrepreneurs face in a changing market, i.e., increasingly demanding customers, aggressive and unfair competitors, a voracious financial sector, more expensive resources including water and energy, as well as a level of experience and skills that makes them more vulnerable because they do not have the methods or tools to organize themselves and make the right decisions based on information intelligence and good QHSE3+ practices to effectively address the swarm of risks and the context of potential opportunities, for the sustainability of their businesses [2,4–10].



Moreover, the failure rate of ICT projects and the implementation of management systems until 2019 was above 60% in countries with the highest vulnerability [4,7–9]. The root causes of failure in these entrepreneurship efforts are directly related to competencies, discipline, culture, and the application of simple and effective tools to facilitate comprehensive risk management (CRM) by identification, immediate response, containment, evaluation, and treatment.

This is precisely the question that justifies the research efforts that this work supports: What to do to contribute to the sustainable management of SMEs and entrepreneurs? The authors' commitment is linked to the configuration of a Reference Framework for Comprehensive Risk Management (CRM), within the Comprehensive Management System CMS-QHSE3+, with tools that facilitate its application to entrepreneurs, supported by Good Practices of related ISO international standards.

It is important to note that the research uses the expressions Comprehensive Risk Management Model (CRM), and Comprehensive Management System (CMS), instead of Integrated Risk Management, or Integrated Management System, for the following reasons: In the first place, management in both cases is integral and holistic, since regardless of the scope or level they are managed in, its unit, its principles and strategic focus, as in DNA, are maintained. Furthermore, the integrated expression, in its etymology and definition of the DRAE, would limit the scope of the system to the sum of its parts, or to the sum of the response to the standards used in each component. Finally, it is emphasized that it is possible to have an integral management, even if it works or if it is certified with one, two, or three standards, to the extent that the dynamics around the strategy and all the processes are focused on the characteristics, priorities, interests, risks, and opportunities of the organization [4,7,11].

Previously, our research gave rise to the article entitled "ISO 50001: 2018 and its application in a Comprehensive Management System with an energy performance approach", in which the CMS Model QHSE3+, the Route, the Task Breakdown Structure and the products to be generated in a CMS QHSE3+ Implementation Project, with emphasis on the E2 energy component, were discussed. This paper focuses on the framework of reference for Comprehensive Risk Management CRM, and on the tools for its identification, analysis, and treatment at a strategic and operational level [11–13].

#### 1.2. Objectives

- (1). To present a CRM model using CMS QHSE3+ through the applications of best practices to identify, analyze, address, monitor, and control risks and opportunities (R/O), taking into account the guidelines of the families of ISO 31000 standards and ISO 50000, as well as tools, templates, and references to international ISO guides, documents that contribute to the classification, identification, formulation of controls, and parameterization for the deployment of R/O-based thinking (ROBT) at strategic and operational levels.
- (2). To present the results obtained on vulnerability reduction at strategic and operational levels through energy efficiency management and business sustainability.

These two objectives are directly linked to the purposes of the present research, which seeks to respond to the need among entrepreneurs and SMEs for tools, models, and instruments that facilitate the application of Good Practices of the families of standards related to the QHSE3+ components, and with Risk Management, to contribute to the sustainable development of entrepreneurship projects, and in the comprehensive generation of value for stakeholders.

#### 1.3. Article Outline

Section 2 presents the basic elements of the study, including (Section 2.1) the presentation of concepts, principles, and advances for comprehensive R/O management; (Section 2.2) energy efficiency; (Section 2.3) comprehensive biosecurity; and (Section 2.4) the integration of requirements associated with high-level hierarchical structure (HLS).

Section 3.1 presents the main objectives and methods of the research, and Section 3.2 the classification matrix of the types of QHSE3+ R/O, including those related to comprehensive biosecurity,

which can also be applied to health and safety (HS), environment, quality (Q), or the strategic analysis of risks and provisions to ensure business continuity. Section 3.3 describes the R/O integral management model incorporated into CMS QHSE3+, and Section 3.4 shows its flow and parameterization to facilitate its application through computer tools. Section 3.5 includes the achievements and general benefits obtained with the application of the tools and models presented in this study for the implementation/consolidation of CMS. Section 3.6 presents a discussion on the results obtained in terms of energy efficiency and vulnerability reduction for business sustainability.

Section 4 includes the conclusions. The Appendices include the logical structure and references to tools, guides, and best practices contained in the families of ISO 31000 (Figure A1), ISO 9000 (Figure A2), ISO 45000 (Figure A3), ISO 14000 (Figure A4), and ISO 50000 (Figure A5). Figure A6 presents the approach taken for the continuity plan to govern the COVID-19 pandemic based on the best practices of the ISO 22300 family of standards in a services company.

Figure A7 includes the chronology corresponding to the development of the QHSE3+ Standards in correlation with the milestones of musical, artistic, and transcendental expression of man, under a holistic approach. Figures A8–A14 presents the detail of the classification of internal and external R/O, according to the layers indicated in Sections 2.4 and 3.2.

#### 2. Materials and Inputs for Research

#### 2.1. Concepts and Principles of CRM

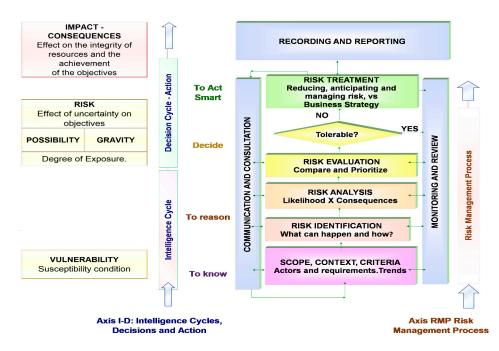
#### 2.1.1. Risks, Risk Management, Intelligence, and Decision-Making

Based on the definitions of ISO 31000: 2018, the ISO 73: 2009 Guide, the Guide for Comprehensive Risk Management published by the Standardization and Certification Body ICONTEC, from the perspective of the ILO, and the approach given by the US Federal National Security Agency to concepts related to danger, threats and risks, in its "Security Lexicon", as illustrated in Figure 1, the terms on risk management, the intelligence cycle, and the decision-making cycle can be correlated around the Protection of the Integrity of Resources and the Creation of Value, which is the reason of being of Risk Management [13–18].

In Figure 1, concepts associated with intelligence, risk and security are correlated, in the context of Management Systems, taking into account the vulnerability of organizations generated by various sources of risks, which combine the possibility or severity, and that have an impact or consequences, on the achievement of objectives, on capital, or on the integrity of resources.

Oriented from bottom to top of Figure 1, there is an Axis ID which brings together the Intelligence Cycle and the Decision-Making and Actions Cycle, to illustrate the sequence of Knowing (understanding), Reasoning, Deciding, and Acting with Intelligence.

In the area to the right of Figure 1, the flow of the Risk Management Process is proposed, in accordance with the ISO 31000: 2018 approach; the Axis RMP with the same name has been established. The process comprises a sequence of the following actions: (i) Establish the strategic, organizational and risk management context, scope and related criteria; (ii) Identify the risks, that is, determine what can happen and how; (iii) Analyze the risks. This implies analyzing the possibility, the consequences, and sometimes the degree of exposure; And (iv) Assess Risks, which involves listing risks according to their priority.



**Figure 1.** Relationship between the concepts of risk, risk management, intelligence, and decision-making, based on ISO 31000, ISO Guide 73: 2009 and DHS USA, 2008 [13,14,19,20].

So far, the steps mentioned in the Intelligence and Risks Cycle correspond to Knowing, Reasoning, and initiating the actions to Decide, based on priorities. Next, there is the stage of Acting with Intelligence. In the process, this corresponds to Treating Risk and Control, i.e., planning and implementing measures to eliminate, reduce, mitigate, or take contingency actions. Next comes the action of Monitoring the control system, and the status of the risk, to close the cycle with the action of Communicating and Consulting, which involves interacting with various parties to obtain a maximum of information about each risk and its context. Finally, all actions and risk treatment consider the Report and Record. In this approach, the following points stand out:

- The concept of risk is directly associated with uncertainty and constitutes the conjugation of the possibility of an event that may have a positive or negative impact on the achievement of objectives or the integrity of resources. Chance is the source of risk, and in some contexts, it is associated with the term "risk factor" [14,15,19,20].
- Uncertainty is the "state generated by the deficiency of information to understand or know an event, its consequences, and probability of occurrence" [16,19,20].
- Vulnerability is the condition of design, location, or operation that makes an asset, organism, product, service, process, or system susceptible to an attack [14,15,19,20]; its reduction can be assessed in terms of the proportion or percentage of reduction of the risk level, as indicated by Equation (1) [11], where *DismVul* denotes the percentage decrease in vulnerability after implementing antirisk measures, *Poi* and *Goi* are the initially assessed possibility and gravity, respectively, and *Pfi* and *Gfi* are the final possibility and gravity after adopting the planned measures, respectively.

$$\text{\%DismVul} = \left[\sum_{i=1}^{n} (Po_i)(Go_i) - \sum_{i=1}^{n} (Pf_i)(Gf_i)\right] / \left[\sum_{i=1}^{n} (Po_i)(Go_i)\right]$$
(1)

The *decisions cycle* plays a fundamental role in the activities of any organization. This cycle includes the *intelligence cycle*, as it considers the phases of capturing information, classifying it, analyzing it, and understanding its context and behavior to guide decision-making [13].

- In the intelligence cycle, *identification, analysis, and evaluation* must be integrated into *risk assessments*. The union of the two cycles brings together *know* (understand), *reason, decide, and act with intelligence,* linking "intelligence" with decision-making and the orientation of actions with reliable information and the criteria for analyses of the matter to be decided. Thus, with the intelligence of the information, it is possible to reduce the uncertainty linked to decisions.
- The result or impact of R/O is the effect an event can have on the integrity of the resources and objectives. As the impact or consequences can be economic, personal, or missionary, R/O management brings together "the coordinated actions to direct and control the organization concerning its risks and opportunities" [14,17], which focus on reducing their possibility of occurrence and impact, or enhancing opportunities, thereby leading to the creation or protection of value.
- Resilience is the adaptive capacity of an organization in a complex and changing environment [14,15,18]. The US Department of Homeland Security [19], expands this definition as a "systems' capacity, infrastructures, government, companies, and citizens to resist, absorb, recover from, or adapt to an adverse event that may cause harm, destruction, or loss of national importance," or the "capacity of an organization to recognize threats and dangers and make adjustments that improve future protection efforts and risk reduction measures."
- Threat [19] is a natural or man-made phenomenon generated by people, entities, or an action that has or projects potential damage to life, information, operations, the environment, or property. It considers the conditions of *intent or unintentionality* of the threat.
- The *scenario* corresponds to a hypothetical situation composed of hazards, an entity affected, and the associated conditions, including consequences when appropriate [19]. An *incident* is a natural or man-made phenomenon, or an action that has or projects potential harm to damage life, information, operations, the environment, and/or property.

### 2.1.2. Scope of Risk Management in Society and Companies

Many companies today face the difficulties of the market, competition, and sustainability, and see problems related to water, air, soil, energy, natural resources, global warming, and biosecurity. There are also multiple financial, social, and macroeconomic dangers related to the increase in interest rates, tax burdens, and the strengthening of the prevailing currencies. Thus, doing business is an increasingly difficult mission [12–15].

Changes in customs, habits, ways of doing business, and technological developments and restrictions on access to ICT also generate vulnerability. With this spectrum of adversities, the future of entrepreneurs and project leaders is marked by the need to make intelligent decisions that allow them to respond appropriately to adverse situations, opportunities, and contingencies.

Therefore, it is essential to apply risk management and foresight in strategy and operational dynamics [12–14,21–24]. Thus, it is necessary to determine the tools and guides necessary for the application of the good management practices that underlie each component of CMS QHSE3+:

- For Component Q, associated with the strategic and quality risks, the best practices of *ISO 9001*: 2015 and ISO 9000 family of standards, support this approach [25].
- For the HS component linked to occupational health and safety risks, the best practices of *ISO* 45001: 2018 and the ISO 45000 family of standards, also support this approach [26].
- For Component E of the environment related to risks due to contamination and deficiencies in environmental performance, *ISO* 14001: 2015 and the ISO 14000 family of standards, support the planning and application of best practices [27].
- For the energy efficiency component (E2), the best practices of *ISO 50001: 2018* and the ISO 50000 family of standards, support a management approach which reduces the vulnerability associated with the use, consumption, and performance of energy [28].

- The sign (+) at the end of the abbreviation corresponds to any other reference that may be applicable to, or required by the organization, such as *ISO 22000: 2018.* "Food safety management systems", or *ISO 27001: 2013* "Information Security Management Systems" [29,30].
- At this point, the risks related to corporate social responsibility can be considered part of the additional risks "plus (+)", as well as the risk of not taking actions that contribute to sustainable development [31].

From the integral perspective of risk management, the approach of ISO 31000: 2018 risk management is applied, and the terms and definitions for risk management and QHSE3+ components are adopted from ISO 73 GUIDE, ISO 9000: 2015, ISO 45001: 2018, ISO 14001: 2015, ISO 14050: 2009, ISO 50001: 2018, and ISO/IEC 13273: 2015 [16,25–28,30–33] (See Figures A1–A5, and Figures A8–A14)

Although there are no specific developments in Risk Management from a comprehensive QHSE3+ perspective, the work carried out by Aven T., Labodová A., the ISO Committee TC 262, ANDI, and ILO, among others, is highlighted [34–48]. See also Figure A1.

2.1.3. Principles of Risk Management

Risk Management must be based on the application of several principles that support its application in the processes and functions of the organization in the context of a business culture that focuses on continuous improvement, the integral generation of value, and sustainable success.

Figure 2 presents the principles of ISO 31000: 2018 [14] within a model in which its perspective is broadened, taking into account the critical factors that underlie the approaches of the previous paragraph regarding the scope and importance of the Management of Risks in companies and in society.

For this reason, the illustration uses three versions of "La Danse", a famous work by Henri Matisse [49], to highlight the holistic and social nature of Comprehensive Risk Management and its principles. Six basic perspectives are considered for its classification: Management and Leadership, Talent and Culture, Processes, Stakeholders, Decisions and Improvement.

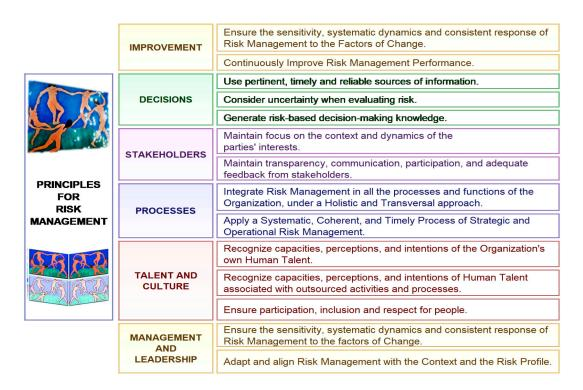


Figure 2. Principles of risk management based on ISO 31001 and ISO 22301 [13,14,50,51].

In a similar way to dashboards or strategy maps, Figure 2 is structured in terms of its perspectives, from the bottom up, in such a way that the foundations of the management of principles and values are based on Leadership and the example of the Management Team, which are reflected in Human Talent, Culture and capacities, to develop Processes, in interaction with Stakeholders, and are projected in the Decisions of the entire organization, to ensure Improvement, and Comprehensive Management of Risks on the factors associated with the dynamics of change.

#### 2.2. Basic Principles and Management Approach for E2

Given that organizations require energy resources for the operation of their processes and interactions with stakeholders, continuous and systematic improvement of energy performance is imperative from strategic and operational standpoints, based on the best practices of the ISO 50000 family of standards, considering (See Figures 3 and A5):

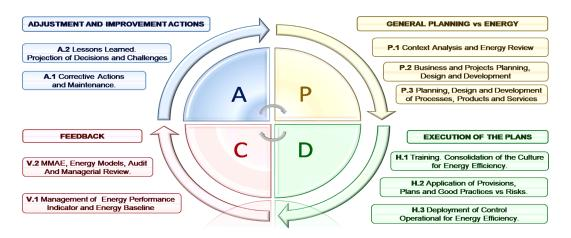


Figure 3. Management approach to energy efficiency [28,52].

#### 2.2.1. Aspects Related to Planning in Energy Management Systems (EnMS)

Aspects related to planning in Energy Management Systems include the planning, design, and development of businesses, products, services, processes, and projects, according to parameters and technology, with specific objectives, plans, and challenges to improve savings, energy performance, the registration of energy data, analyses, and associated risk management.

This stage also includes an analytical part called the "energy review", in which readings, consumption, trends in parameters, flows, and losses are analyzed, and areas of significant use are determined. This is the starting point to register, prioritize, and formalize the possible fronts for improvement with relevant strategic impact [52].

#### 2.2.2. Aspects Related to the Execution of the Plans and the Operation of the EnMS

Aspects Related to the execution of the plans and the operation of the EnMS include the execution of plans and provisions, and the implementation of established best practices, which also include the promotion of culture for energy management and the application of operational control (i.e., the management of the components of processes) through which it is possible to control parameters and address risks associated with energy efficiency (i.e., methods, competencies, maintenance, tuning, control of purchases, materials and contracts, and energy supply, among others).

#### 2.2.3. Aspects Related to EnMS Feedback

Aspects related to EnMS feedback include articulated feedback from the management of energy performance indicators (EnPI), the LBEn energy baseline, understood as the "quantitative reference that provides the basis for the comparison of performance in a given period," the measurement with

"energy models" to summarize and analyze the energy consumed by the system, monitoring, and other feedback and auditing mechanisms.

#### 2.2.4. Aspects Related to the Maintenance, Adjustment, and Improvement Actions of the EnMS

Aspects related to the maintenance, adjustment, and improvement actions of the EnMS include actions for the adjustment, correction, maintenance, or improvement in energy performance, which also include lessons learned and the projection of decisions and challenges resulting from management reviews and determining the future of the organization in terms of energy efficiency management.

#### 2.2.5. Developments Related to the Optimization and Improvement of EnMS

Although there has been a fairly broad spectrum of technological developments and advances in the optimization and improvement of the rational and efficient consumption of energy, works related to awareness raising and EnMS are highlighted, e.g., works carried out by J. Wu, B. Cheng, M. Wang and J. Chen, as well as those related to ISO TC 301, and those of other researchers such as R. Uriarte and J. Cosgrove [52–59]. See also Figure A5.

#### 2.3. Basic Principles and Management Approach for Biosecurity and Biosafety

#### 2.3.1. Biosecurity and Biosafety

In this section, the concepts of and approach to comprehensive management for biosafety and biosecurity are raised as an additional input element from the perspective of the WHO, ILO, and CDC [60–64]. According to the WHO [61], biosecurity, is "the set of principles, standards, protocols, technologies, and practices that are implemented to avoid the risk to health and the environment that comes from exposure to biological agents, causes of infectious, toxic or allergic diseases, such as COVID-2019".

According to the CDC and the BMBL [62], biosafety, "is the discipline that addresses safety against microbiological agents and toxins and threats they pose to human and animal health, the environment, and the economy; the misuse, exposure, or deliberate or intentional release of these biological agents".

#### 2.3.2. Comprehensive Biosecurity Management

Comprehensive biosecurity management (CBM) considers the synergy between biosafety and biosecurity, that is, it considers intentional and unintentional cases. For everything related to intentional cases or terrorism, the measures understood as Bioprotection Plans will be adopted. For the case in which companies are part of the food chain, as suppliers, processors, transporters, or distributors, the Food Defense Plans will be applied [60–64].

In line with the approaches described above, under the approaches of the CDC, BMBL, INSST, ILO, and WHO, Table 1 illustrates, as a conclusion, the three logical blocks corresponding to the *What*, *What for*, and *Where*, of the concept of Comprehensive Biosafety. With this perspective, it is proposed as a conclusion that Comprehensive Biosafety Management comprises the planning, application, feedback, and control required to ensure the vertical and transversal integration of the principles, norms, protocols, technologies, and practices required for the identification, prevention, containment, and response through good practices and infrastructure to the risks to health and the environment that come from exposure to biological agents that cause infectious, toxic, or allergic diseases, from or to the processes of an organization in their interaction with interest groups [60–64].

**Table 1.** Characteristics of comprehensive management for biosecurity based on CDC, BMBL, INSST, ILO, and WHO [60–64].

COMPONENT	KEY SENTENCE SUMMARY	DESCRIPTION
What?	<b>Thought, awareness, and action:</b> PDCA with full awareness BE, DO, and MAKE IT DO	Everything we do with full awareness in our work: <b>Think, Know and PHVA of</b> <b>Principles, Norms, Protocols,</b> <b>Technologies, and Practices.</b> This is: The planning, application, feedback, and control required to ensure the vertical and transversal integration of the required principles, standards, protocols, technologies, and practices
For What?	Self-care, care and protect: TO EFFECTIVELY IDENTIFY, PREVENT, CONTAIN, RESPOND, AND REDUCE VULNERABILITY AGAINST RISKS TO HEALTH AND THE ENVIRONMENT	<b></b> For the identification, prevention, containment, and effective response, through good practices, technology, and infrastructure, to risks to health and the environment
Where?	In the face of biological, chemical, physical, or mechanical risks: Due to EXPOSURE TO AGENTS GENERATING INFECTIOUS, TOXIC OR ALLERGIC DISEASES, FROM OR TOWARDS THE ORGANIZATION'S PROCESSES	In exposure to biological, chemical, physical and/or mechanical agents, from or to our activities and processes. In the interaction with areas, things, products, people, and internal and external environment; They can cause infectious, toxic, or allergic diseases.

2.3.3. Comprehensive Biosecurity and Biosafety Management: Risks, Strategy, and Business Continuity

In this section, advances, and developments in four areas which are associated with governance and the need for a comprehensive management model, i.e., risks, biosecurity and biosafety, business continuity, and strategic prospective, are provided.

In recent decades, the development of knowledge in risk management and biosecurity + biosafety has become vital for various fields and for technological development. This is reflected in the proliferation of management standards, such as the developments of the ISO TC 292 Technical Committee, that lead International Standards on Security and Resilience, including incident management, emergencies, contingency plans, and business continuity, e.g., ISO 22301: 2019, ISO 22313: 2020, and ISO 22317: 2015 [51,65,66].

Management for biosecurity and biosafety is a factor of mandatory consideration within CRM, for not only companies, but also for laboratories and the food chain, given the current context associated with COVID-19. The scope of biosecurity and biosafety management covers all processes, facilities, and products, and applies to workers or third parties who perform activities on behalf of companies and users who interact with them.

The ILO, WHO, and other researchers have developed guides, standards, and resolutions of mandatory applications. These developments in technology, regulation, and knowledge are associated with the multiplication of potential risk factors determined by acute moments of economic depression and geopolitical crisis, terrorist attacks, biological weapons, and other critical events, such as COVID-19.

With technological developments and regulations in the field of health, work, and well-being, management systems point toward integrality to support businesses; they require global management of intelligence in interactions with relevant parties and comprehensive management protection, which includes biosecurity and biosafety, with a transversal scope that covers ICT and generational change [67–75]. Figure A6 provides further information on www.sra.org (Society for Risk Analysis) and www.eird.org/americas/indexeng.html (UN Office for Disaster Risk Reduction) as sources that contribute to safety, care, and protection in operations and projects through developments, tools, and information at the service of stakeholders. These references are complemented with articles,

publications, and developments in the foundations and strategic and operational dimensions of risk management, resilience, and reliability [35,37,38,40,76,77].

It is a challenge for companies to choose the right tools to address the transformation of their processes and businesses under a CRM umbrella. This implies ensuring the relevance of services and processes and in a transversal way, self-care, care, protection, containment, and creative forms of response to the conjugation of contingencies which are maintained in crises under the premise of sustainability, health, and well-being [78–81].

In terms of strategic foresight, the developments have been led by French schools since 1990 by generating manuals, computer applications, and tools at the service of the community [82–85].

Despite these improvements and those mentioned in the preceding paragraphs, SMEs do not have simple and comprehensive tools that are grouped under the umbrella of strategic management, risk management, energy efficiency, business continuity plans, and response to potential and real crises such as COVID-19. In addition, they are mostly unaware of the best practices of the recognized international standards and guides [44–48,50,51] to respond to the basic needs that, for a CMS, and with regards to energy efficiency and biosafety, must apply to a company.

Figure 4 illustrates that under contingency conditions, companies must attend to a systematic plan for different types of incidents, which may be associated with a business strategy, quality, safety and regulatory requirements of products and services, aspects of health, safety, and impact on the environment, energy efficiency, information security, networks, and communications, or any other types of combined or independent risks [44,47,48,50,65,66]. The materialization of risks translates into incidents with potential implications in terms of vulnerability due to the interruption of operations, the supply chain, or business continuity. Then, business continuity plans [50,65,66] must address incidents by prioritizing their impact and potentiality.

Incidents, regarding their occurrence and association with QHSE3+ components, generate crises and situations associated with their implications and the collateral implications of the measures adopted to respond to them.

The governance of these crises should be included in the organization's management through the crisis management command bridge from where particular scenarios located in the "red" zone with the greatest probability, and their consequences, should be prioritized, and contingency plans should be formulated.

Importantly, within the QHSE3+ framework, the objectives of comprehensive biosafety management with its business continuity and contingency plans for crisis scenarios include: Protecting the health and well-being of people and the organization with an emphasis on self-care; Adapting the promise of value and the product/service to the conditions of the situation, and complying with excellence; and Guaranteeing the continuity and sustainability of the business, supply, and supply chain (See also Figure A6).

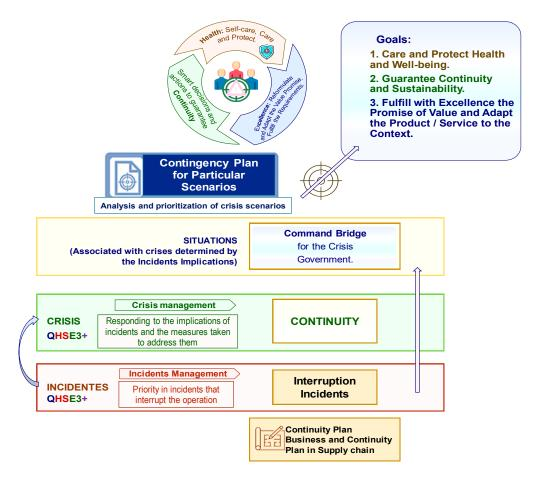


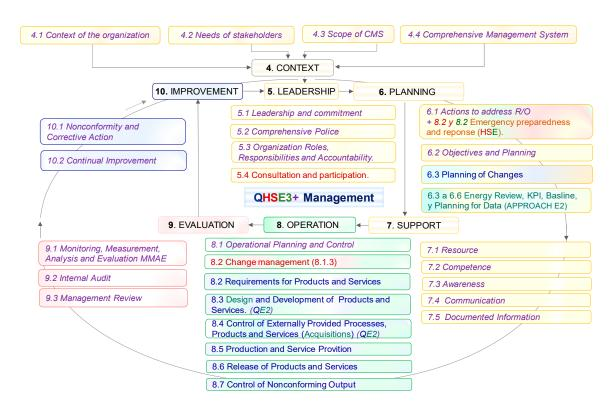
Figure 4. Crisis and Incident Management, and Business Continuity [65,66].

#### 2.4. Integration of CMS QHSE3+ Requirements and HLS

CMS QHSE3+ is a harmonious integration of the elements required to develop a management model that focuses on complying with agreements, requirements, and applicable legislation, preventing failures and risks, and having a proactive approach that shows the causes of failures and leads to continuous improvement in business performance. Since the end of the last century, a common structure has been envisioned in the required standards on management systems led by several standardization secretariats, such as BSI-England and AENOR-Spain, which generated UNE 66177:2005 and PAS 99:2012 [86,87], respectively.

See also, in Figure A7, under a holistic approach, the chronology corresponding to the historic development of the QHSE3+ Standards in correlation with the milestones of technology and the expression of man, throughout the ages.

In 2013, HLS was defined to guide these standards since 2015. This reference became the "Appendix SL" of the Supplement to the ISO/IEC Directives on the hierarchical structure of management systems standards [86–90]. Figure 5 summarizes the HLS approach under the PDCA cycle with which the requirements and mandatory basic structure of the management systems standards are defined and integrated; this approach meets the requirements from Chapters 4 to 10, given that initials 1 to 3 are intended for Scope (1), Normative References (2), and Terms and Definitions (3). Chapters 4 to 7 with a yellow background belong to the P for Planning and include 4. Context of the Organization, 5. Leadership, 6. Planning, and 7. Support. In the H of Doing with a green background, Chapter 8. Operation; In V of Verify with a light red background, the feedback topics under Chapter 9. Performance Evaluation; and in A of Act with a light blue background, Chapter 10. Improvements are outlined.



**Figure 5.** Integration of the logical structure of the requirements of CMS QHSE3+. Perspective of Application to Comprehensive Biosafety Management [25–31,86–90].

As a convention, the requirements in purple italics have the same title for the standards of the QHSE3+ components, and are given in the extension of Chapters 4, 7, and 10. ISO 45001:2018 includes several additional exclusive numerals for this reference identified in red (HS): accountability (Numeral 5.3 partial), participation and consultation (Numeral 5.4), change management (Item 8.1.3), and emergency preparedness and response (Numeral 8.2) are also included by ISO 14001:2015 (E), in the same paragraph (Numeral 8.2).

In Figure 5, under the criteria of affinity with risks and planning, numeral 8.2 Plans to Respond to Emergencies has been placed as part of the planning in numeral 6.1, i.e., Actions to address R/O. In its application, best practices for business continuity are considered both from a global strategic point of view, as well as for each service line and the supply chain.

ISO 9001:2015 has requirements specific to this component identified with a blue letter (Q): planning of changes (Numeral 6.3) requirements for products and services (Numeral 8.2), design and development (Numeral 8.3), control of externally supplied processes, products and services (Numeral 8.4), production and service provision (Numeral 8.5), release of products and services (Numeral 8.6), and control of nonconforming outputs (Numeral 8.7).

The ISO 50001: 2018 standard also includes particular requirements identified with the green letter petroleum (E2), the numerals: 6.3 energy review, 6.4 energy performance, 6.5 energy baseline, and 6.6 planning for the collection of energy data, as well as design (Numeral 8.2) and acquisitions (Numeral 8.3). To facilitate the comprehensive application of these requirements and additional ones such as ISO 27001: 2013, the authors provided reference [13], an excel application that is included in the approach of the structure of Figure 6, a checklist of common and uncommon requirements of the QHSE3+ standards in the support portal.

		External R/O					
	E.1.	Macroeconomic	E.6.	Market and Competition			
	E.2.	Geopolitical		Security and Public Order, Relationship with			
External General	E.3.	Legal and Regulatory	E.7.	Interest Groups			
Block.	E.4.	Natural phenomena	E.8.	Technology			
	E.5.	Contingencies. Epidemics	E.9.	Other external topics			
		Internal R/O					
	l.1.	Strategic management, Business Cor	ntinuity	and New Business Development NBD			
Layer I.	1.2.	Corporate Project Management	Corporate Project Management				
Strategy, NBD, and Human Management	l.3.	Behaviors. Culture, Discipline					
	I.4.	Decisions, Mistakes and Moments of	Decisions, Mistakes and Moments of Truth				
Layer II. Quality, Integrity and	l.5.1	Conditions for the conformity, integrity and safety of products, services and processes					
DNP	1.5. 2	Planning and Development of New P	roducts	s, Services and Processes.			
	l.6.	Operational and environmental conditions for the health, safety and protection of people.					
	I.6.1	R/O Physical HS					
	1.6.2	R/O Chemical HS					
Layer III.	1.6.3	R/O Biological HS					
People's Health and Safety	1.6.4	R/O Ergonomic HS					
Guidty	1.6.5	R/O Psychosocial HS					
	I.6.6	R/O Mechanical HS:					
	1.6.7	R/O Environmental HS:					
Layer IV.	I.7.	Conditions for the prevention of pollu	tion an	d the protection of the environment			
Prevent Pollution and	1.7.1	Conditions related to WHAT IS USED (Resources)					
Protect the	1.7.2	Conditions related to WHAT IS TRAI	NSFOR	RMED (Context, Land, Landscape)			
Environment.	1.7.3	Conditions related to WHAT IS GENERATED (Emissions, Vertimientos, Residues, Radiations)					
Layer V.	I.8.	Conditions for the rational use of ene	rgy and	for Energy Efficiency			
Energy	I.8.1	Rational Use of Energy					
efficiency	1.8.2	Energy Performance.					
Layer VI Facilities	1,8	Adequacy of infrastructure and maint	enance	)			
Layer VII ICT Management	1.9	ICT planning, infrastructure, operation	n and c	ontrol conditions.			
Layer VIII Financial management	1.10	Financial and economic aspects.					
Layer IX Other Internal Topics	1.11	Other Specialized Risks And Opportunities					

Figure 6. Classification matrix of topics related to the R/O of CMS QHSE3+ [25-30,91].

#### 3. Results, Achievements, and Discussion

#### 3.1. Fundamental Purpose of the Research. Methodology

The research that supports the results presented in this paper focuses on contributing to the effectiveness and sustainability of Entrepreneurship Projects and the Implementation of Comprehensive Management Systems QHSE3+, SMEs, and the business sector in general, through the design and preliminary application of instruments and tools that enable the understanding, implementation, and application of Good Practices for sustainable success, and, in the future, its massification, from a holistic perspective for the strategic and operational management of risks and opportunities (R/O).

The following are the specific objectives in the field of Comprehensive Risk Management: the design of the Model and Reference Framework, the development of tools for the identification and classification of R/O, the parameterization of the Risk Management Process, and the initial application of the Model and its Tools in goods and services companies. The methodology used combined both applied and qualitative research:

- The approach of the logical framework methodology developed by ECLAC and the IDB was applied in the formulation of this research project [92–94].
- The configuration of the model was carried out in a global and particular way for its main components, adapting the developments of the systemic design to the particular case of the functional, ergonomic, and formal design of a model of CMS [95,96].
- The applied research took place during consulting exercises in which the model and tools were validated and adapted to six cases of companies between 2014 and 2019, with positive results and the ratification of the approach.
- In 2020, with the contingency of COVID-19, there was the opportunity to incorporate biosafety and business continuity plans into the model in the design and deployment of the governance plan in one of the six reference companies (See Section 2.3, Section 2.4, Section 3.2 and Figure 4, and the summary of the strategic and operational approach in Figure A6).

The major results of this research include: (a) The structuring of the General Board of R/O QHSE3+ (See Section 3.2, Figure 6, and Figures A8–A14), (b) The configuration of the comprehensive R/O management model applicable to CMS QHSE3+ (See Section 3.3, and Figures 7 and 8), (c) The parameterization of the integral management of R/O of CMS QHSE3+ (See Section 3.4, and Figures 9 and 10), and (d) The general achievements obtained through the application of the model in different companies in terms of vulnerability reduction and energy efficiency (See Sections 3.5 and 3.6).

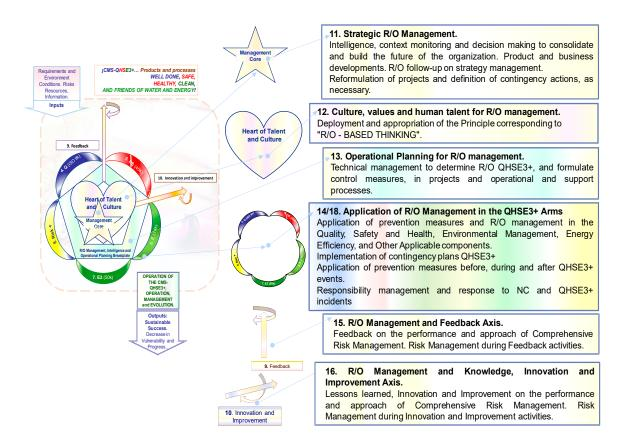


Figure 7. Model for the comprehensive R/O management of CMS QHSE3+.

	re the Intelligence for the eats and vulnerabilities, i								
Thought, Consciousness and					-	-	-		n
LEVELS OF PLANNING-ACTION:	Planning Board		Operational Plann	ing	Contingen	Contingency Plans		ty and Resp	onse Action
LAYERS OF FOUNDATION AND APPLICATION	Corporate Strategic Planning	Planning and project management	Planning and Development of Services / Portfolio	Planning of Support and Operative Processes	Before Dur	ing Post	Containment Correction	Feedback	Learned lessons Knowledge
L FOUNDATION IN PRINCIPLES AND VALUES Values and elements of the corporate philosophy that support the application of the Principle corresponding to Risk and Opportunities - Based Thinking R/OBT throughout the organization.	Offer GOOD, SAFE al Unc MAKE DECISIONS	Be response Being co and HEALTHY derstand the r Ensuring t WITH INTEL Thought, C	eality of processes hat we learn from e	egulations and o tegic purposes a ces, in accordan and the environr experience, mista REDUCE VULNE <b>nd Action to T</b>	f the law, for a and missionary ce with the pro- ment and ident kes, and the b RABILITY AN <b>Take Care of</b>	healthy coe role of the omise of valu tify dangers est that othe D TAKE AD <b>youreself</b> ,	existence company ue and the esta and opportunit ers can do. DVANTAGE OI <b>Take Care,</b>	ies	
	Ŷ		Ŷ		Ŷ			Ŷ	
2. LAYER FOR RISK MANAGEMENT AND STRATEGIC OPPORTUNITIES: 2.1 MANAGEMENT OF THE CHANGE AND INTEGRITY OF THE MANAGEMENT SYSTEM.	Analysis of scenarios Consumer study Study of the competitors Goals. Strategic Management Corporate MMAE	Study of opportunities, needs and formulation of Special Corporate Strategic Projects. Cutting-edge strategic developments <b>Reformulation of the Promise of Value</b> Analysis and Risk Management in Projects the Project Management Plans Monitoring, Messurement, Analysis and Evaluation		Biosafety and proto	Business Continuity Plan. Biosafety and Biosecurity protocols and Biosafety Biosecurity Biosafety and Biosecurity Biosafety and Biosecurity Biosafety Biosecurity Biosafety Biosecurity Bi		Analysis and E ge Management Review , Products		
2.2 RISK AND OPPORTUNITIES - BASED THINKING TO PLAN STRATEGIES BASED ON THE CONTEXT.	Integral Policy Specific Policies	MMAE Operational Process Planning Change management: (Infrastructure, Projects, Processes and Services)		Emergency plans		and Corporate Strategy New products development NPD New business development NBD Objectives and Projects.			
	Strategic decisions	Decisions in Projects	Decisions in Developments	Decisions in Process Planning	I decide on the P Response to C			ecide, I learn a anage the chai	
	Ŷ		Ŷ					Ŷ	
3. LAYER FOR OPERATIONAL R/O Management Q <del>HS</del> e3+.	Risk and Opportunity - Based Thinking (R/OBT) in Special Strategic Projects	R Anal Legal R/C Op	OBT in Innovation Pro /O studies Feasibility st ysis of R/O during deve Requirements Manager IBT in Infrastructure P perational Process PI2 Change management hensive Biosecurity M	udies. lopment. nent Study rojects inning nt.	Protocols and G fo Management a Not satist Nonconfo	r nd Treatment fied and	Incide Gene F	essons Learne from nts, Events and ration of Know Reformulation of ontrol measure	News. ledge.
	Business Intelligence and Good Practices	Good Practices	Good Practices	Good Practices	OPERATIONA	L CONTROL	Management o and	f Non-Conform Prevention Act	
3.1 SUB-LAYER FOR THE MANAGEMENT OF R/O OF QUALITY, SAFETY OR OTHER APPLICABLE TECHNICIANS (Q) (It include Biosecurity in component Q)	Policies and Decisions for the Management of Corporate Projects	Quality P	lans in Operations by	Service Line	Incident Ma and Treatme conformiti	ent of Non-	(Product -	and Reformula Process - Qual perations by lin	ity Plans in
3.2 SUB-LAYER FOR THE MANAGEMENT OF R/O OF INTEGRAL PHYSICAL SECURITY (HS). (It Include HS Biosecurity Risks)	Integral Policy HS Policy	HS Management in Projects	HS Component Management System	HS Programs			MMAE and F	teformulation v SECURITY	INTEGRAL
3.3 SUB-LAYER FOR R/O MANAGEMENT OF ENERGY EFFICIENCY AND ENVIRONMENTAL MANAGEMENT. (E3) It Include Environment Biosecurity Risks)	Integral Policy Sustainability Policy	Environmental and Energy Management in Projects	Management System Environmental and Energy Programs	Environmental and Energy Programs	Emergency and Contingency Preparation and Response Comprehensive Plan. Approach QHSE3+			Management R NMENTAL CON	
3.4 SUB-LAYER FOR ADDITIONAL R/O MANAGEMENT (+). For example: R/O FINANCIAL, R/O TIC, or RISK OF CORRUPTION, among others.	Personal Data Protection Policy Other Specific Policies	Management of additional R/O (+)	Other components of the Management System required.	Management vs. Habeas Data Law			MMAE and TIC Reformulation		nulation
	Û		Ŷ		Û			仓	
4. COMPLEMENTARY LAYER LINKED TO OTHER MEASURES TO SUPPORT THE DEPLOYMENT OF THOUGHT BASED ON RISKS AND OPPORTUNITIES	Dynamics of Corporate Strategy								

Figure 8. Functional matrix of comprehensive R/O management model layers and levels.

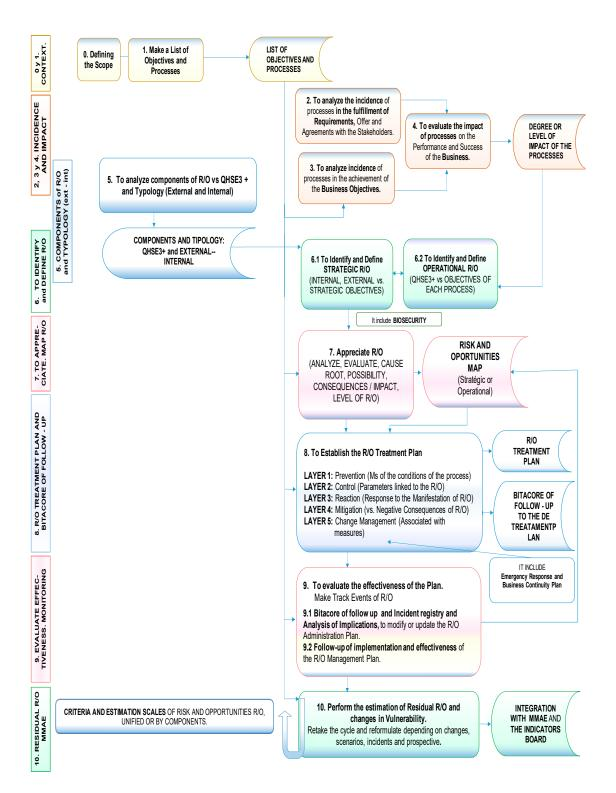


Figure 9. Parameterization of the application of the comprehensive R/O management model.

		CONSEQ	UENCES	PROBABILITY					
	~			EXCEPTIONALLY	OCCASIONALLY	REGULARLY	USUALLY	FOREVER	
	CL	ASSIFICATION	COMPETITIVENESS	1	2	3	4	5	
	5	EXTRAORDINARY	Great benefits in the market, profitability, speed, innovation and strategic alliances	5 - LOW	10 - MODERATE	15 - HIGH	20 - HIGH	25 - VERY HIGH	
NITIES	4	HIGHER	Significant increase in competitive capabilities and business performance	4 - LOW	8 - MODERATE	12 - HIGH	16 - HIGH	20 - HIGH	
<b>OPPORTUNITIES</b>	3	MEDIUM	Low increase in competitive capabilities and business performance	3 - VERY LOW	6 - LOW	9 - MODERATE	12 - HIGH	15 - HIGH	
	2	LESS	Low increase in business performance	2 - VERY LOW	4 - LOW	6 - LOW	8 - MODERATE	10 - MODERATE	
	1	INSIGNIFICANT	Non-perceptible benefits	1 - VERY LOW	2 - VERY LOW	3 - VERY LOW	4 - LOW	5 - LOW	
	1	INSIGNIFICANT	Minimum losses	1 - VERY LOW	2 - VERY LOW	3 - VERY LOW	4 - LOW	5 - LOW	
	2	LESS	Moderate dissatisfaction and low performance	2 - VERY LOW	4 - LOW	6 - LOW	8 - MODERATE	10 - MODERATE	
RISKS	3	MEDIUM	High dissatisfaction and losses that affect competitiveness	3 - VERY LOW	6 - LOW	9 - MODERATE	12 - HIGH	15 - HIGH	
Ŗ	4	HIGHER	Losses of customers under performance in products, economic, compliance and conflicts	4 - LOW	8 - MODERATE	12 - HIGH	16 - HIGH	20 - HIGH	
	5	CATASTROPHIC	Large losses of customers and products, economic, delays and conflicts	5 - LOW	10 - MODERATE	15 - HIGH	20 - HIGH	25 - VERY HIGH	

Figure 10. Parameterization of the application of the comprehensive R/O management model.

#### 3.2. General Directory of R/O Topics Regarding QHSE3+

One of the greatest difficulties that organizations may have in terms of R/O management is associated with the competencies of people to determine and unify the criteria for classifying R/O in their operations and interactions with different interest groups. Given this circumstance, an investigation of the R/O taxonomy was carried out, not only from the point of view of the families of the QHSE3+ norms and their approaches, but also from the perspective of management schools and the cases of companies that have a longer track record of risk management.

The conclusions reached by the work team after the two analyses, and later, during 2020, with the explicit incorporation of the topic of Biosafety, are as follows [13,23,24,35,38,48,51]:

- To facilitate the application of the model, it is convenient to prepare a Matrix-Directory, which brings together the blocks of general topics associated with the R/O Management of companies. In this way, each company specifies its basic strategic R/O matrix and processes, based on the blocks of topics, which become a support tool.
- From a general point of view, there will be R/O of external and internal origin. The external R/O come from the external environment of the company and have a direct impact on its operation and results. The internal R/O depend on the organization's own management.
- Within the categories of internal risks and opportunities, one can include, as illustrated in Figure 6, aspects related to: (i) Strategy, Business and Projects, (ii) Culture and Behavior, (iii) Decision Making, (iv) Conditions for Conformity Q, v. Conditions for the Safety and Health of People HS, (vi) Conditions for Pollution Prevention and Environmental Protection E, (vii) Conditions for the rational use of Energy and Energy Efficiency E2, (viii) Conditions and resources for the adaptation of infrastructure, maintenance and cleaning of facilities and equipment, (ix) Conditions

and resources for Planning, Infrastructure and Resources, Control and Development of ICT, (x) Financial and economic elements, which include the planning, management and results of financial resources, in addition to the applicable tax, fiscal and regulatory component; (xi) Other specialized topics.

There may be R/O simultaneously related to several QHSE3+ components, or external and internal topics. In the same way, for the integral biosafety management component that is part of the plus (+), it may be presented in many external and internal categories, such as strategy, culture, quality, safety, environment, infrastructure, financial elements, and even other specialized topics depending on the type of organization.

Figures A8–A14 detail the topics related to the layers and particular items presented in Figure 7, for external R/O, and Layers I to IX of the internal R/O.

#### 3.3. Conceptual Model for Comprehensive R/O Management Applicable to CMS QHSE3+

This section presents the approach of the model configured through the application of systemic design [11,91,95,96], taking into account the structural and functional elements, which are described in Sections 3.3.1 and 3.3.2, and their parameterization in Section 3.4.

Figure 7 illustrates the set of the Comprehensive R/O Management Model, taking as a starting point the basic elements of the CMS QHSE3+ described in Table 2.

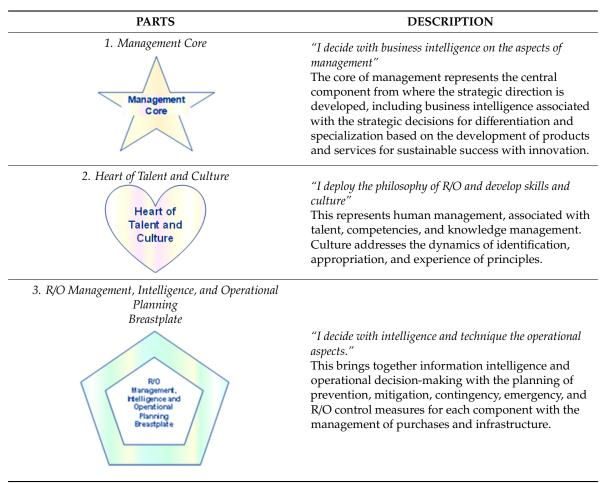


Table 2. Basic elements of the CMS QHSE3+ Model [11,91].

PARTS	DESCRIPTION
4–8. Five Arms of QHSE3+	<i>"I apply what was planned in each component."</i> These symbolize the QHSE3 elements from which the strategic and operational planning is applied. In each arm, the R/O per component is managed, associated with nonconformities, incidents, potential uses, improvements, or greater value generation.
9 and 10. Feedback Axes and Model Improvement	<i>"Through Monitoring, Measurement, Analysis, and Evaluation (MMAE), I learn, innovate, and improve".</i> These are the axes that ensure the dynamics of the model. Axis 9 brings together the MMAE, audit, and management review to analyze performance and pose challenges. Axis 10 corresponds to improvement, innovation, and response accordingly to incidents, nonconformities, and opportunities to generate greater value with corrective and preventiv actions in full alignment with the requirements of the context and strategic purposes.

Table 2. Cont.

3.3.1. Structural Elements of the Comprehensive R/O Management Model in CMS QHSE3+

The following elements make direct reference to risk management:

- The management nucleus has the first level of strategic risk management with product and business developments.
- The operational planning QHSE3+ is carried out from the Operational Planning Breastplate of the Model, and includes planning processes, identification of R/O and determination of controls.
- The Five QHSE3+ Arms apply what is planned and respond to incidents and moments of truth.

Figure 7 shows the sketch of 16 components of the model, and the deployment of ROBT in a transversal way throughout the entire system for its foundation and appropriation through Components 11–16.

3.3.2. Functional Approach of the R/O Model Applicable to CMS QHSE3+

Figure 8 illustrates the functional elements in the operation of the model, considering their visualization and interaction through a matrix of two inputs, which include four layers on the vertical axis: (1) Foundations in principles and values, (2) R/O strategic management, (3) QHSE3+ operational R/O management, and (4) complementary layer.

On the horizontal axis, there are four levels of planning and action: (a) directive planning, (b) operational planning (including projects, product development, and processes), (c) contingency and emergency plans, and (d) responsibility and response actions (i.e., containment and correction, feedback, and lessons learned).

The model matrix and its functional elements are analyzed below:

**Layer 1**. Foundation in Principles and Values: Thought, Awareness, and Action for Prevention Transversal to the levels of planning and action, this layer includes the planning and development of strategies to develop skills and achieve the appropriation of the value of prevention associated with ROBT.

Layer 2. Management to Decide on Strategic R/O

This layer is divided into sublayers of change management to guarantee the integrity of the system, and a second sublayer to plan strategies according to each level:

- o *Executive:* Market intelligence and the study of the context to formulate objectives, policies, projects, and strategic corporate plans.
- o *Operational:* R/O analysis for the formulation and development of new businesses, products, and projects in line with the strategic purposes of change.
- o *Contingency:* Cycle of decisions related to business continuity plan, biosecurity management, and emergency preparedness and response.
- o *Containment, Feedback, Responsibility, and Response*. Response to performance and MMAE. Decisions and challenges of business reformulation, projects, and strategy.

#### Layer 3. Operational R/O Management QHSE3+

This layer considers the functions of business intelligence and the management of legal requirements, process planning, comprehensive biosafety management, nonconformity management, redefinition of control measures, and lessons learned vs. incidents and changes. It is divided into sublayers associated with each component of CMS QHSE3+, having the following at each of the levels:

- o *Executive:* R/OBT in special projects. Decisions and deployment of the comprehensive management policy and others.
- o *Operational and Contingency:* Application and adaptation of operational control plans and programs, emergency response, NC, and QHSE3+ incident management.
- *Feedback, Responsibility, and Response:* Lessons learned, knowledge, review of control measures, MMAE, and managerial review by component.

#### Layer 4. Other Measures for the Deployment of R/OBT

From the strategic level, this layer considers the R/O, evaluating business alternatives, alliances, or structural changes in the organization resulting from the decisions to be made. Internal control measures based on the COSO model, with feedback, auditing, and controls to guarantee the integrity of the resources and the integral generation of value, including economic results, are highlighted in a transversal way for energy efficiency [17,55–58,66,97–99].

Another complement is related to the development of competencies to make decisions and react appropriately and in timely manner to events that lead to the presence of risk factors and dynamic opportunities, involving decisions in moments of truth or critical moments of change.

#### 3.4. Parameterization of the Comprehensive R/O Management Model

Sections 3.3.1 and 3.3.2 have made it possible to observe the breadth of comprehensive management in various aspects of external and internal R/O, considering the QHSE3+ components and their application in a transversal manner.

With the tools associated with the QHSE3+ risk types directory (Figures A8–A14) and the R/O management conceptual model for CMS QHSE3+ with its functionality matrix (Figures 7 and 8), significant progress is made in the visualization of R/O.

However, its generalized application requires a logical tool that facilitates its application, updating, and management in the processes, the strategic field, and the components in which this is required.

Figure 9 contains the flow that illustrates the step-by-step to the parameterization of the R/O management process associated with the model. From this parameterization, diagrammed with machine language identifying reports and outputs, it is possible to structure computer applications that are very useful for companies in terms of the transversal, agile, and systematic application of R/O management under unified criteria, support guides, listings, reports, and statistics.

In Figure 9, the parameterization considers 10 Steps (column on the left) in which the application context is initially defined, taking into account the definition of the scope of the system or exercise

(Step 0), the components under analysis, and the list of objectives and processes (Step 1), and then proceeds to determine the priority processes based on the analysis of their incidence in the fulfillment of the requirements, obligations, strategic objectives, and the performance and success of the business (Steps 2,3, and 4).

Next, the applicable R/O directory was determined by starting from the tool indicated in Section 3.2 and from each component, thus generating the list of the types of external and internal (R/O) by component QHSE3+ (Step 5). Based on the typology, a list of strategic R/O and QHSE3+ was determined and individualized, including those related to biosecurity and biosafety (Step 6).

In Step 7, an assessment of the R/O was carried out, which generates the R/O map and proceeds to establish the contingency plans, business continuity, and, in general, the plan of treatment, which takes into account the layers of prevention, control, reaction, mitigation, and change management (Step 8). The Plan must be monitored in terms of its execution and results.

In Step (9), the effectiveness of the plan was evaluated, and incidents and events related to the R/O of CMS QHSE3+ were monitored.

In Step (10), the residual risk and the changes in vulnerability were evaluated, and the cycle was resumed and reformulated according to the changes in the context.

Figure 10 represents an alternative set of criteria with which to perform the assessment of risks and opportunities R/O.

### 3.5. General Achievements and Benefits of the Research

The research gave rise to the following innovative products that contribute to entrepreneurship which is available to companies and stakeholders:

- The presentation of the concepts related to security and with the processes of risk management and intelligence for decision-making, through a graph that correlates, orders, and explains them, facilitating their study and analysis, in the context of management systems (See Figure 1, and Section 2.1.1).
- The explicit incorporation of the comprehensive biosafety management and contingency and business continuity plans to the model (See numeral 2.3 with the comprehensive approach and concepts; Figure 4 with governance in crisis; Figure 6 with the application of the integration of requirements to biosecurity and biosafety; and continuity management and response to the pandemic in Figure A6).
- The presentation of the requirements of ISO 50001 and the ISO QHSE3+ standards as best practices, whose application contributes to reducing vulnerability and enhancing energy improvement and efficiency. For this purpose, the HLS was applied, and illustrated by a diagram that allows us to appreciate its logic and integration, and the blocks of particular requirements for each component

See Sections 2 and 3, and Figures 3, 5 and A4, as well as the reference support portal [13] with a comprehensive checklist of best practices QHSE3+.

- The generation of six matrices that present the thematic structure, approach, and projections of the ISO 31000 families of standards, and QHSE3+, which include ISO 50000. In each matrix, explicit reference is made to the best practices which are most related to the integral management of risks for each component (Figures A1–A5).
- The matrix "General Directory of topics for R/O QHSE3+", which is a very useful and practical tool to make the inventory for R/O of companies. See 3.2 and Figures A8–A14.
- The configuration of the R/O comprehensive management conceptual model with an energy performance perspective through the application of systemic design, which facilitates the logical and didactic presentation of its structural and functional elements. See Sections 3.3.1 and 3.3.2, and Figures 7 and 8.

- The validation of the parametrization flow of the model as a base instrument with which to structure computer applications that support the administration of R/O comprehensive management in organizations. See Section 3.4 and Figures 9 and 10.
- The model and its tools had were tentatively applied in six companies, where their practical utility and the benefit of their simple and logical approach were ratified to visualize and understand their structure, functionality, and operation. With one of the companies, it was possible to apply the model, considering the strategic and operational components in relation to business continuity and COVID-19. See Paragraph 3.6 and Figure A7.

The achievements and results obtained will determine the course of research and subsequent actions to expand the generated instruments and promote sustainable success.

#### 3.6. Results Obtained in Terms of Energy Efficiency and Vulnerability Reduction

3.6.1. Characteristics and Profile of the Companies in which the Preliminary Validation was Made

Figure 11 presents the characteristics and profiles of six companies located in Colombia, in the Departments of Atlántico, La Guajira and Cundinamarca, where the preliminary application of the CRM Model was made, and the complete cycle of identification of R/O and of the formulation and implementation of actions to respond and address the R/O, within the framework of consulting projects for the consolidation of its Comprehensive Management Systems.

					TYPE OF ORG	ANIZATION	
		Family Compensation Fund.	Municipal Hospital (Health Services).	Clínic (Health Services).	Pharmaceutical Laboratory.	Port Operation (Logistics Services).	Manufacturing (Glass Containers)
	CATEGORIES OF ANALYSIS	FOCUS OF	THE MANAGE	MENT SYSTEN	I - ACCREDITATIC	N and / or CERT	IFICATION STATUS
1	Comprehensive Approach of the Management System.	CMS focused on the Strategy.	CMS focused on the Regulatory Framework and the Strategy.	CMS focused on the Regulatory Framework and the Strategy.	CMS focused on the Strategy.	CMS focused on the Strategy.	CMS focused on the Strategy.
2	Strategic Business Continuity Plan and Contingency Plans.	With ISO 22313: 2020 approach and HS Contingency Plans	HS Emergency Plans vs Law and Accreditation	HS Emergency Plans vs Law and Accreditation	HS, BASC and EMS Emergency Plans Continuity Plans with Special Clients	HS, BASC and EMS Emergency Plans	HS, BASC and EMS Emergency Plans Continuity Plans with Corporate Clients
3	Accreditation or Certification with ISO 9001: 2015.	<b>Q:</b> ISO 9001: 2015	Q: Acreditación	Q: Acreditación	<b>Q:</b> ISO 9001: 2015	<b>Q:</b> ISO 9001: 2015	<b>Q:</b> ISO 9001: 2015
4	Certification with ISO 45001: 2018 (Formerly OHSAS 18001: 2007).	No	No	No	No	HS: OHSAS: 180001:2007	No
5	Certification with ISO 14001: 2015 (Environmental).	No	No	No	E: ISO 14001: 2015	E: ISO 14001: 2015	<b>E:</b> ISO 14001: 2015
6	Certification with ISO 50001: 2018.	No	No	No	No	No	No
7	Certification with other ISO models for "+" components.	No	No	No	Yes: BASC 2019	Yes: BASC 2019, and ISPS Code for the Protection of Ships and Port Facilities	Yes: BASC 2019, and ISO 22000 Food Safety Managemen System

**Figure 11.** Characteristics of the companies in which the application of the comprehensive R/O management model was performed under CMS QHSE3+.

The profile includes the comprehensive approach of the Management System, the status of accreditation or certification of its QHSE3+ components, and the existence of Business Continuity Plans or Emergency and Contingency Plans.

All the companies have CMS based on the certified quality component and a strategic approach, which determines the priorities of each business directed to address strategic and operational R/O,

giving priority to accreditation in the health sector in the case of the hospital and clinic, and in all cases, to the QHSE3+ risk components and the regulatory obligations of each sector.

Although no company is certified in E2, 1 is certified in HS, and 3 are certified in the environmental component E, all made positive progress in the application of best practices and decided to be certified in the components indicated in Figure 11, according to their priorities and market interests.

Particularly, in the "+" component of additional risks, all companies applied good information security practices and the physical and logical security of their platforms, under the R/O ICT approach in accordance with ISO 27001:2013. On the other hand, two were certified in the BASC component, and 1 in ISO 22000:2018.

#### 3.6.2. Presentation and Analysis of the Results Obtained

Figures 12 and 13 summarize the results obtained in the R/O management as of December 2019 considering the contribution of opportunity management in achieving the objectives and the reduction of vulnerability for each QHSE3+ component.

		TYPE OF ORGANIZATION				
		Family Compensation Fund.	Municipal Hospital (Health Services).	Clínic (Health Services).		
	PERFORMANCE INDICATORS - EXECUTION 2019.					
1	IMPACT OF THE MANAGEMENT OF OPPORTUNITIES IN THE ACHIEVEMENT OF THE STRATEGIC OBJECTIVES. (Includes examples of addressed opportunities).	<ul> <li>3.4%:</li> <li>1. Innovation with ICT;</li> <li>2. New Headquarters Project;</li> <li>3. Management of Legal Requirements.</li> </ul>	12%: 1. Accreditation Management 2. Human Development	18%: 1. Update ICT Modules for Finance; 2. Investments in Infrastructure.		
2	REDUCTION OF VULNERABILITY FOR STRATEGIC RISKS. (Includes the Q component of Quality)	11.5% 1. Low response in call for events.	<b>16%</b> <b>1.</b> Vulnerability due to infection risks	23% 1. Liquidity and delinquent		
3	EXAMPLES OF STRATEGIC, SIGNIFICANT BUSINESS RISKS WITH GREATER REDUCTION IN VULNERABILITY.	<ol> <li>Low impact of marketing strategies.</li> </ol>	<ol> <li>High incidence of patients who migrate.</li> </ol>	portfolio. <b>2.</b> Infection in white areas.		
4	% REDUCTION OF VULNERABILITY IN HS RISKS OF WORKERS 'ACCIDENTS AND WORKPLACE ILLNESSES.	<ul><li>9.3%</li><li>1. Thermal discomfort in rooms and cold areas.</li><li>2. Handling of cleaning</li></ul>	<ul><li>8.7%</li><li>1. Risks associated with chemical and biological agents.</li></ul>	<ul><li>13.6%</li><li>1. There is no protocol for the management of biological risks.</li></ul>		
5	EXAMPLES OF HS SAFETY AND HEALTH HAZARDS AT WORK, RELEVANT AND WITH A GREATER REDUCTION OF VULNERABILITY.	<ul><li>chemicals.</li><li>3. Work position that requires standing.</li></ul>	2. Exposure to sources of ionizing radiation.	2. Risks of infection due to deficiencies in waste management.		
6	REDUCTION OF VULNERABILITY IN "E" RISKS ASSOCIATED WITH ENVIRONMENTAL MANAGEMENT.	9.4% 1. Generation of solid and liquid waste.	<ul><li>22.2%</li><li>1. Generation of non-domestic discharges with discharge to</li></ul>	<b>17.4%</b> <b>1.</b> Vulnerability due to handling and handling of hazardous		
7	EXAMPLES OF RELEVANT AND ENVIRONMENTAL RISKS "E" AND WITH A GREATER REDUCTION OF VULNERABILITY (Significant environmental aspects).	<ul> <li>Question of noise and vibrations during events of the provision of services.</li> </ul>	the sewers. 2. Contamination of water due to the spillage of hazardous waste.	waste. 2. Generation of emissions from fixed sources of external combustion.		
8	REDUCTION OF VULNERABILITY IN "E2" RISKS ASSOCIATED WITH ENERGY EFFICIENCY.	<ul><li>10.8%</li><li>1. Greater energy consumption at the Prado Headquarters, due</li></ul>	16.4% 1. Energy losses due to non- optimal heat and cold management in operations and	<b>14.8%</b> <b>1.</b> Obsolescence of equipment and infrastructure.		
9	EXAMPLES OF RELEVANT "E2" RISKS WITH GREATER REDUCTION OF VULNERABILITY. (Risks due to inefficiency and energy losses).	to the non-optimal management of heat and cold. 2. Lack of energy saving mechanisms in lighting.	services. 2. Absence of automatic control and saving mechanisms in lighting.	2. Vulnerability due to the absence of control mechanisms and disciplinary provisions for energy saving		
10	EXAMPLES OF SIGNIFICANT RISKS WITH GREATER REDUCTION OF VULNERABILITY, IN THE "+" COMPONENT OF "OTHER SPECIALIZED RISKS".	1. Information security Loss of information due to physical damage to Hardware and affectation of Software. 2. Food safety Risks of cross contamination due to non-application of Good Practices	1. Security of the information 1.1 Deficiencies of integrity in the information, due to unavailability and inconsistencies. 1.2 Vulnerability in the access to the data of Medical Records.	1. Security of the information 1.1 Cyber attacks on networks and interaction channels 1.2 Failures in operations and information integrity due to ICT inconsistencies		

**Figure 12.** Indicators of vulnerability reduction and incidence of opportunity management in the achievement of strategic objectives: Companies 1, 2, and 3.

		Т		ION
		Pharmaceutical Laboratory	Port Operation (Logistics Services)	Manufacturing (Glass Containers)
	PERFORMANCE INDICATORS - EXECUTION 2019.			
1	IMPACT OF THE MANAGEMENT OF OPPORTUNITIES IN THE ACHIEVEMENT OF THE STRATEGIC OBJECTIVES. (Includes examples of addressed opportunities).	16% 1. New Business Development. 2. New products and markets.	25% Equipment and infrastructure renewal.	<ul><li>36%</li><li>1. Redefinition of portfolio.</li><li>2. Business partner approach.</li></ul>
2	REDUCTION OF VULNERABILITY FOR STRATEGIC RISKS. (Includes the Q component of Quality)	27% 1. Vulnerability due to new	<ul><li>8.5%</li><li>1. Conditions of the access roads and cycle times above</li></ul>	17.8% 1. Market loss due to additional
3	EXAMPLES OF STRATEGIC, SIGNIFICANT BUSINESS RISKS WITH GREATER REDUCTION IN VULNERABILITY.	GMP / FDA requirements. 2. Low liquidity due to restrictions in portfolio recovery.	the average. 2. Non-competitive conditions of availability and rates.	supply requirements. 2. Decrease in demand for non- competitive costs.
4	REDUCTION OF VULNERABILITY IN HS RISKS OF WORKERS 'ACCIDENTS AND WORKPLACE ILLNESSES.	<b>11.4%</b> <b>1.</b> Affectation by noise in the area of blister-packing	<b>11.6%</b> <b>1.</b> Health damage due to contact with particulate matter.	<b>16,5%</b> <b>1.</b> Affectation by contact with chemical products.
5	<b>EXAMPLES OF HS SAFETY AND HEALTH HAZARDS</b> AT WORK, RELEVANT AND WITH A GREATER REDUCTION OF VULNERABILITY.	2. Vulnerability due to non- application of protocols in the handling of chemicals.	2. Vulnerability due to work at height and confined spaces.	2. Affectation by high noise levels in operations.
6	REDUCTION OF VULNERABILITY IN "E" RISKS ASSOCIATED WITH ENVIRONMENTAL MANAGEMENT.	<b>12,6%</b> <b>1.</b> Vulnerability in the management, control and	18,4% 1. Generation of industrial water contaminated with solid waste,	1. Consumption of limestone
7	<b>EXAMPLES OF RELEVANT AND ENVIRONMENTAL RISKS</b> "E" AND WITH A GREATER REDUCTION OF VULNERABILITY (Significant environmental aspects).	disposal of hazardous waste. 2. Generation of non-domestic discharges with discharge to the sewer.	oil and grease. 2. Generation of hydrocarbon spills or leaks in the operation.	and raw materials. 2. Permanent use of fuel and energy to operate the furnace.
8	REDUCTION OF VULNERABILITY IN "E2" RISKS ASSOCIATED WITH ENERGY EFFICIENCY.	9,6% 1. Energy consumption peaks in operations, due to non- optimal management of heat and cold	10,8% 1. Levels of energy consumption in machinery and	9,4% 1. High levels of fuel consumption in the furnace during the start-up of each line.
9	EXAMPLES OF RELEVANT "E2" RISKS WITH GREATER REDUCTION OF VULNERABILITY. (Risks due to inefficiency and energy losses).	2. Absence of energy saving mechanisms in the commissioning of the operating lines.	equipment operations. 2. Inefficient handling of operating cycles, with higher fuel consumption for operation	2. Fuel consumption for the inbound and outbound logistics operation.
10	EXAMPLES OF SIGNIFICANT RISKS WITH GREATER REDUCTION OF VULNERABILITY, IN THE "+" COMPONENT OF "OTHER SPECIALIZED RISKS".	<ol> <li>Information security</li> <li>Inconsistencies and deactivation of computer applications.</li> <li>Fines and penalties for inconsistencies in reporting information to the authorities.</li> </ol>	1. BASC: Vulnerability of the physical integrity of the cargo due to violation of the security of the containers. 2. Food Safety: Cross contamination of cargo by the presence of birds and rodents	1. Information Security: Infrastructure restrictions for the Business Continuity Plan 2. Food Safety: Cross contamination in decoration, packaging and packaging.

**Figure 13.** Indicators of vulnerability reduction and incidence of opportunity management in the achievement of strategic objectives: Companies 4, 5, and 6.

Some values result from projections and assumptions that were raised from the companies to consider *force majeure* stops or external factors that generate distortion in the handling of data. The 2020 records are not included, given their irregularity due to the confinement. Here are the most relevant aspects:

A. Functionality of the Model and Appropriation of ROBT.

- o In the six organizations, the correct functionality of the model and the incidence indicators for the management of opportunities and the reduction of vulnerability were ratified.
- o The model applied and the tools that support it facilitate the management of the cycle of identification, analysis, evaluation, formulation of actions, monitoring, requalification, and reformulation of R/O through the key questions and the parameterization sequence.

o In companies in which prevention and ROBT were adopted as a fundamental principle and value, it was much easier to ensure systematic continuity in the application of the model.

**B.** Incidence of Opportunity Management in the Achievement of Strategic Purposes (Rows in Item 1).

- o The indicator of the incidence of opportunity management in the achievement of the objectives was valued from the different processes and positions with direct responsibility in the projects and associated actions from the estimated average percentage of the incidence of each relevant opportunity considered with evaluations agreed upon between the management and specific managers.
- o The average of the indicator of incidence was between 12% and 36% in the six companies. The opportunities related to ICT innovation and updating, the development of new products, new markets and businesses, renovation and investment in equipment, infrastructure and new facilities, development of new alliances, and human talent.

C. Vulnerability Reduction for Strategic and Quality Risks Q (Rows of Items 2 and 3)

o The reduction in vulnerability is calculated as the percentage of risk reduction after the application of the measures in the period to be calculated, as indicated in the algorithm of the definition in Section 2.1.1, which is set out again below:

$$\text{\%DismVul} = \left[\sum_{i=1}^{n} (Po_i)(Go_i) - \sum_{i=1}^{n} (Pf_i)(Gf_i)\right] / \left[\sum_{i=1}^{n} (Po_i)(Go_i)\right]$$
(2)

where *DismVul* denotes the percentage decrease in vulnerability after implementing antirisk measures, *Poi* and *Goi* are the initially assessed possibility and gravity, respectively, and *Pfi* and *Gfi*, are the final possibility and gravity, respectively, after adopting the planned measures.

o The reduction of vulnerability was between 8.5 and 27% in terms of strategic and quality risks related to vulnerability due to new requirements of corporate clients, liquidity and portfolio recovery, noncompetitive rates and costs, low call and market response, infection risks, and the high incidence of patients who migrate.

D. Vulnerability Reduction for HS Risk (Rows of Items 4 and 5)

The reduction of vulnerability in the risks of the HS component was between 8.7% and 16.5%.
 The related risks include chemical products, noise levels, exposure to chemical, physical, and biological agents, contaminated waste management, particulate material, work at heights and in confined spaces, and thermal discomfort.

E. Reduction of Vulnerability for Risks E. (Rows of Items 6 and 7)

o The reduction of vulnerability in the risks of component E was between 9.4% and 23%. The risks include consumption of natural resources such as raw materials, consumption and contamination of water, noise and vibrations, hydrocarbon spills, generation of dumping and contaminated waste, handling and manipulation of chemicals and hazardous waste stand out.

F. Reduction of Vulnerability in Terms of E2 (General-Rows of Items 8 and 9)

o The reduction of vulnerability in the risks of component E2 was between 9.4% and 16.4%.

The risks concern losses and higher consumption due to the non-optimal management of heat and cold, loss, and greater consumption due to the lack of lighting savings, high consumption of fuel, and energy in logistics operations of the supply chains (see Section H).

**G.** Reduction of Vulnerability in other components of Additional R/O (+) (Row 10) In this block, three factors stand out:

- Information security: Physical damage to hardware, deterioration of software, limitations in availability, access, and integrity of information, cyberattack on networks and channels, inconsistencies and deactivation of computer applications, and infrastructure.
- *Food safety:* Cross-contamination by the nonapplication of best practices or the presence of pigeons, rodents, and other pests in loading, unloading, and storage.
- *BASC:* Physical integrity of cargo for violation of container security.

H. Recent Developments in E2 Management

- o Compensation Fund (i). Basic energy-saving program in all its locations, (ii). Automatic control and programming of conditioning and refrigeration, (iii). Improvements in insulation to optimize refrigeration in cold rooms, (iv). Campaigns, training, and supervision, (v). Automation of energy control in accommodation, (vi). Automatic control and savings alternatives with adaptation of roofs, (vii). Optimization in ventilation and cooling, (viii). Luminaire change and automatic control. (ix). Reduction in per capita energy consumption (2019 vs. 2018): 8.1%.
- *Municipal Hospital* (i). Savings program in all processes, (ii). Network design optimization, (iii). Automation of lighting and air conditioning, (iv). Use of secondary sources of natural light and solar panels. (v). Optimization of ventilation and conditioning systems in hospital and care areas, (vi). Conditioning and isolation in cold areas, (vii). Control of energy use in washing, sanitation, and patient care, (viii). Maintenance and adaptation of boilers and cold equipment, (ix). MMAE of monthly consumption vs. daily bed occupations, x. Reduction in per capita energy consumption (2019 vs. 2018): 18.2%.
- *Clinic* (*Health Services*) (i). Water- and energy-saving plan in all processes, (ii). MMAE of consumption and baseline, (iii). Redesign and application of intelligent lighting and air conditioning systems, iv. Insulation of "hot" pipes, walls and ceilings, (v). Optimization of ventilation, conditioning, and refrigeration of clinical and service areas, (vi). Campaigns to position values and achieve the systematic application of best practices, (vii). New eco-efficient engine room and boilers, (viii). Reduction of energy losses due to transformation, adaptation of boilers and chillers, (ix). MMAE of monthly consumption vs. daily bed occupations, (x). Reduction in per capita energy consumption (2019 vs. 2018): 20.3%.
- *Pharmaceutical Laboratory* (i). Savings and consumption reduction plan in all lines and pharmaceutical forms, (ii). Redesign of processes and product lines with lower energy consumption, (iii). MMAE on plans to reduce use and savings, (iv). Isolation of white areas and warehouses, v. Redesign of networks and facilities with intelligent air and lighting systems, (vi). Optimization and maintenance of ventilation and conditioning of gray areas, (vii). Training and disciplinary measures for the continuity in the application of good practices, (viii). Replacement of obsolete equipment for eco-efficient conversion (with investment incentive), (ix). Devices on doors and windows to prevent leaks, (x). Cleaning and replacement of filters in air conditioning units, (xi). Reduction in per capita consumption (2019 vs. 2018): 12.2%.
- *Port Operation and Logistics Services* (i). Winery savings program, (ii). MMAE on consumption reduction and savings, (iii). Incorporation of energy efficiency in the strategy, (iv). Training. Supervision, and measures to apply good practices for E2, (v). Substitution of fuels and development of alternative mixtures (reduction of carbon footprint and consumption of kilowatt-hour per container), (vi). Greater control over own and subcontracted consumption. (vii). Measurement and reduction of electricity and heat Losses. (viii). Planning, execution, and control of maintenance and renewal of obsolete equipment, (ix). Efficient lighting, (x). Reduction in per capita energy consumption (2019 vs. 2018): 15.2%.
- *Manufacturing (Glass Containers)* (i). Global corporate savings program with an emphasis on oven and training, (ii). MMAE on consumption reduction and savings, (iii). 10-year global strategic challenge to reduce consumption by 50%, (iv). Campaigns, training, and supervision for E2. (v). Planning, mastery of standardization, and control in setup and operation of furnaces,

(vi). Eco-efficient packaging design. (vii). Automatic control and energy-saving alternatives in lighting. (Natural and solar panels). (viii). Optimization in ventilation and conditioning. (ix). Reduction of consumption in the supply chain. (x). Reduction in per capita energy consumption (2019 vs. 2018): 10.2%.

#### 4. Conclusions

We present a conceptual model for comprehensive R/O management and the tools to facilitate its application. This includes the results obtained and references to best practices for the deployment and application of the model, from Appendices A.1–A.8.

The concepts associated with intelligence for decision-making and security were incorporated into the conceptual and principles framework of the model, from the perspective of the US Department Homeland Security lexicon (Section 2.1), as well as the concepts and best practices related to biosafety management and business continuity plans (Section 2.3). In this way, the perspective was broadened, adjusting the approach to the dynamic context.

The integration of model requirements was carried out from the identification of the requirements common to each component according to the approach of the HLS [87–90], as illustrated in Figure 6 (Section 2.4), where the additional specific topics of each component were identified, and an analysis of the application of these requirements to the comprehensive biosafety management was carried out. On the reference support portal [13], the authors provided a checklist associated with these requirements in terms of best practices available to the public.

The model was configured using graphic illustration and a matrix, which present the structural and functional design of each component, considering the different levels of planning and action, and the layers in which ROBT is deployed within CMS QHSE3+ (Section 3.2).

Two key tools were designed to support and facilitate the application of the CRM Model: the matrix-directory for the classification of risk topics, and the parameterization of the ten stages of the process, i.e., definition of the context, determination of the scope, prioritization vs. objectives and processes, identification and assessment of R/O, formulation, execution, and follow-up in the execution of the plan, evaluation of residual risk and restart of the cycle.

Holistic and strategic management gives an integral character to the system, which is not a simple combination or addition of components. CMS QHSE3+ is the harmonious integration of an organization's processes and projects focused on the achievement of the strategic purposes of the business in the path toward sustainable success. For this purpose, the comprehensive management of R/O is a fundamental tool. The importance of the management of competencies and culture is highlighted to promote and advance the individual and collective appropriation of the values related to the alignment between thought, conscience, and action, i.e., to take care of yourself, take care, and protect the integrity of resources and the health of people and the organization.

The development of culture and competencies must translate into the management of energy efficiency, biosafety, and the development of products, businesses, and processes being systematically reflected in the business continuity plans, maps, and R/O management plans of the business lines, corporate projects, and processes of the organization, and therefore, in the axes and strategic and tactical actions of the organization.

With the application of the model and its tools, the results described in Section 3.4 were obtained, which confirmed the validity of the approach, its applicability and contribution to any type and size of organization, and the need to face the challenges of the future.

A community of consultants, teachers, entrepreneurs, workers, and researchers related to CMS QHSE3+ will continue to develop tools and strategies to particularize the progress already made in a sectorial way and promote the massification and generalized use of best practices for project management, energy efficiency, and comprehensive management for sustainable success.

In practice, the application of the model and its effective implementation is limited by the need to particularize and detail the tools for different sectors of the business activity, which constitute possible

future lines of research. Another limitation is associated with the development of creative, analytical, and abstract thinking, and with the strengthening of the discipline, culture and organization of leaders and process managers, who become key actors in intelligence management and the strategic and operational decision making of businesses.

From a technological point of view, there are also limitations generated by the difficulties of compatibility between interfaces of the information systems and process control, and the changes in priorities in the strategic approach to ICT developments.

Notwithstanding the above, the figures and results show that in SMEs, this is possible. The facts support and confirm that investment and efforts are recovering significantly, also observing that there may be a behavior curve where the reduction of vulnerability is greater in the first periods.

Author Contributions: Conceptualization, P.P.P.-O., J.C.G.-D., A.P.-R., and G.C.-Z.; Methodology, P.P.P.-O., J.C.G.-D., A.P.-R., and G.C.-Z.; Validation, P.P.P.-O. and G.C.-Z.; Formal analysis, A.P.-R. and P.P.P.-O.; Investigation, P.P.P.-O., J.C.G.-D., A.P.-R., and G.C.-Z.; Data curation, A.P.-R. and P.P.P.-O.; Writing—original draft preparation, P.P.P.-O.; writing—review and editing, P.P.P.-O., J.C.G.-D., A.P.-R., and G.C.-Z.; Visualization, A.P.-R. and G.C.-Z.; Supervision, P.P.P.-O., J.C.G.-D. All authors have read and agreed to the published version of the manuscript.

Funding: This research received no external funding.

**Acknowledgments:** We express our gratitude for the support from Cajacopi Atlántico, QUARA Technology, ASTEQ Technology, Universidad Simón Bolivar, Universitat Politècnica de València and to all the personnel and companies who offered us their contributions and their valuable points of view.

Conflicts of Interest: The authors declare no conflict of interest.

#### Abbreviations

ANSIAmerican National Standards InstituteBASCBusiness Anti-Smuggling CoalitionBMBLBiosafety in Microbiological and Biomedical LaboratoriesCDCCenters for Disease Control and Prevention (USA)CEMClean Energy MinisterialCMSComprehensive Management SystemComponent E-14kEnergy Efficiency Management-JSO 14001Component E2-50kEnergy Efficiency Management-JSO 50001Component Q-9kQuality Management Component-JSO 45001Component Q-9kQuality Management Component-JSO 9001CRMComprehensive risk managementE2Energy EfficiencyEMASEco-Management and Audit SchemeEnBEnergy Baseline
BMBLBiosafety in Microbiological and Biomedical LaboratoriesCDCCenters for Disease Control and Prevention (USA)CEMClean Energy MinisterialCMSComprehensive Management SystemComponent E-14kEnvironmental Management—ISO 14001Component E2-50kEnergy Efficiency Management—ISO 50001Component HS-45kHealth and Safety Management—ISO 9001Component Q-9kQuality Management Component—ISO 9001CRMComprehensive risk managementE2Energy efficiencyEMASEco-Management and Audit Scheme
CDCCenters for Disease Control and Prevention (USA)CEMClean Energy MinisterialCMSComprehensive Management SystemComponent E-14kEnvironmental Management—ISO 14001Component E2-50kEnergy Efficiency Management—ISO 50001Component HS-45kHealth and Safety Management—ISO 9001Component Q-9kQuality Management Component—ISO 9001CRMComprehensive risk managementE2Energy efficiencyEMASEco-Management and Audit Scheme
CEMClean Energy MinisterialCMSComprehensive Management SystemComponent E-14kEnvironmental Management—ISO 14001Component E2-50kEnergy Efficiency Management—ISO 50001Component HS-45kHealth and Safety Management Component—ISO 45001Component Q-9kQuality Management Component—ISO 9001CRMComprehensive risk managementE2Energy efficiencyEMASEco-Management and Audit Scheme
CMSComprehensive Management SystemComponent E-14kEnvironmental Management—ISO 14001Component E2-50kEnergy Efficiency Management—ISO 50001Component HS-45kHealth and Safety Management Component—ISO 45001Component Q-9kQuality Management Component—ISO 9001CRMComprehensive risk managementE2Energy efficiencyEMASEco-Management and Audit Scheme
Component E-14kEnvironmental Management—ISO 14001Component E2-50kEnergy Efficiency Management—ISO 50001Component HS-45kHealth and Safety Management Component—ISO 45001Component Q-9kQuality Management Component—ISO 9001CRMComprehensive risk managementE2Energy efficiencyEMASEco-Management and Audit Scheme
Component E2-50k     Energy Efficiency Management—ISO 50001       Component HS-45k     Health and Safety Management Component—ISO 45001       Component Q-9k     Quality Management Component—ISO 9001       CRM     Comprehensive risk management       E2     Energy efficiency       EMAS     Eco-Management and Audit Scheme
Component HS-45kHealth and Safety Management Component—ISO 45001Component Q-9kQuality Management Component—ISO 9001CRMComprehensive risk managementE2Energy efficiencyEMASEco-Management and Audit Scheme
Component Q-9kQuality Management Component—ISO 9001CRMComprehensive risk managementE2Energy efficiencyEMASEco-Management and Audit Scheme
CRMComprehensive risk managementE2Energy efficiencyEMASEco-Management and Audit Scheme
E2     Energy efficiency       EMAS     Eco-Management and Audit Scheme
0
EnB Energy Baseline
EnMS Energy Management System
EnPI Energy Performance Indicators
GMP-FDA Good Manufacture Practices-Food and Drug Administration
HLS High-Level Structure
ICT Information and Communication Technologies
IDB Inter-American Development Bank
ILO International Labor Organization
INSST National Institute for Occupational Safety and Health (In Spain)
IPEEC International Partnership for Energy Efficiency Cooperation
ISO International Organization for Standardization
ISO DIS ISO Draft International Standard (DIS)
ISO FDIS ISO Final draft International Standard (FDIS)
ISO TR Technical Report of ISO.
IEC International Electrotechnical Commission
ISO/TC Technical Standardization Committee
ISPS International Ship and Port Facility Security
KPI Key Performance Indicators
MMAE Monitoring, Measurement, Analysis and Evaluation
NBICE Convergence of Nano-Bio-Info-Cogno-Eco technologies
OHSAS Occupational Health and Safety Assessment Specification
PDCA Cycle Plan—Do—Check—Act, or Plan—Do—Check—Adjust
PMBOK Project Management Body of Knowledge
PMI Project Management Institute
QHSE3+ Quality, Safety and Health in the workplace, Environmental management, Energy Efficiency, and other risk components
R/O Risks and opportunities
ROBT Risks and Opportunities R/O-Based Thinking
rdis International Design Research Network
SA/SNZ HB Handbook edited by National Standardization Organizations of Australia and New Zealand.
SMEs Small and medium-sized enterprises
UNDO United Nations Industrial Development Organization
WBS Work Breakdown Structure
WHO World Health Organization

In Figure A1, the characteristics and structure of the family of ISO 31000 standards are presented, which include: The ISO IEC 73 Guide with the vocabulary, supplemented by Section 3 of ISO 31000:2018, which also contains, as the main axis of the family, the principles and guidelines, the frame of reference, and the process for risk management. As complementary standards, reference is made to the ISO TR 31004:2013 Implementation Guide and the ISO 31010:2019 Guide.

Figures A2–A5, cut to August 2020, present a logic similar to that indicated here, adding in some cases the standards that are in the process of development, given their relevance in terms of the contribution in best practices for planning and risk management in QHSE3+ components.

Figure A5 includes the ISO 50000 Family on E2, and in Appendix F, the illustration of the crisis management approach and strategic business continuity plan for the case of a family compensation fund in the event of the contingency generated by confinement and COVID-19.

Figure A6 presents the global approach for governance, biosafety + biosecurity, and the business continuity plan. In Section 2.3 and Figure 4, the concepts, scope, and needs related to the objectives of comprehensive biosafety and biosecurity management are illustrated. In numerals 2.4 and 3.1, it is observed how this management is articulated within the components of CMS QHSE3+, and the typology of related risks. In the description of the comprehensive R/O management model (Section 3.2, an implicit reference is made to the strategic, operational, and human management for biosafety + biosecurity, contingencies, and business continuity plans. Figure A6 illustrates the strategic and operational approach in one of the 6 companies in which the model was validated: The Family Compensation Fund.

Figure A7 presents the chronological and historical milestones related to the development of technology, QHSE3+ standards, and musical and artistic expression.

Figures A8–A14 included in Appendix A.8, present the details of the classification of the different risk topics, for the layers considered in Section 3.2, starting from Figure 6.




Figure A1. Approach and Logical Structure of the ISO 31000 Family of Standards. [14,20,50,51,65,66].

		STANDARDS GROUP	Main Block	Complementary Block	Observations
	Standards ISO	VOCABULARY OR FRAMEWORK OF REFERENCE	ISO 9000: 2015 Quality Management Systems - Fundamentals and Vocabulary Published in September 2015, this standard sets out the principles and vocabulary of the ISO 9000 family of standards, emphasizing risk management and taking up the vocabulary of ISO Guide 73.	See also the definitions of ISO Guide 73: on risks, and the International Vocabulary of Metrology VIM.	1. Committee TC 176 was created in 1979 and published the first version of ISO 9000 and ISO 9001 in 1987. 2. Although SC1 is officially in charge of developing ISO 9000, the ISO standards include an official definition section, in which, as the case may be, ISO 9000 definitions are taken, or others are added, as appropriate. required.
	s International Star	STANDARDS - REQUIREMENTS	ISO 9001: 2015. Quality Management Systems. <u>Requirements</u> FRAMEWORK CERTIFICATION	organizations that understand qualit The deployment and application of a new requirement, from the proces organization. The fact that the Mana	2015 reference, developed since SC2, is focused on y as a strategic factor for success. Fhought based on Risks and Opportunities (TBRO) stands out as s approach, the System approach and the strategic path of the gement System is framed in a context where stakeholders play a nscendence of business and entrepreneurial efforts is underlined. ical Specification), provides guidance on the rationale and 9001: 2015, with examples of the possible steps that an quirements. It does not add, subtract, or modify those s not prescribe mandatory approaches to implementation. nor
STANDARDS	Documents already published as International	GUIDELINES (General Guidelines)	ISO / TS 9002: 2016 Quality Management Systems - Guidelines for the application of ISO 9001: 2015. ISO 9004:2018 Quality management. Quality of an Organization. <u>Guide to achieve</u> sustainable success	purpose of the requirements in ISO organization can take to meet the re requirements in any way. It also doe does it provide any preferred metho ISO 9004: 2018 raises guidelines to sustainable success, under the appi 2015. It also contains a self-assessr	Although these standards do not set out guidelines on Management in three key issues for business: <u>Planning of</u> the quality of processes and products, Management
- TC 176 FAMILY OF	Docum		ISO 10005: 2018 Quality management. Guidelines for Quality Plans.	ISO 10006: 2017 Quality management - Guidelines for quality management in projects ISO 10007: 2017 Quality management. Guidelines for Configuration Management.	applicable in the development of products, from their conception to final disposal. (The three standards are
		OTHER GENI	ERAL AND SPECIALIZED STAND	ARDS OF RECENT PUBLICAT	ION OR FOR 2019-2020, SINCE TC 176
0006 OSI	s or ation	GUIDELINES & GOOD PRACTICES OF GENERAL APPLICATION, GENERAL APPLICATIONA		organizations. ISO 10003: 2018 Quality management - Customer external to organizations ISO 10004: 2018	developed from SC2.  ION OR FOR 2019-2020, SINCE TC 176  satisfaction - Guidelines for handling complaints in satisfaction - Guidelines for the resolution of conflicts satisfaction - Guidelines for monitoring and measuring
	Recent Documents or in process of Generation	APPROVAL PHASE     application       (Documents by Subcommittee SC3)     ISO 10012: 2003       Measurement management systems - Requirements for measurement processes ar measurement equipment	Measurement management systems - Requirements for measurement processes and	the WD Working Draft phase. ISO 10014: 2006	t in the Documentation System. to on document management is in the process of being revised in r obtaining economic and financial benefits. E Quality in the
	Rei in pr	GUIDELINES AND GOOD APPLICATION PRACTICES IN SPECIFIC SECTORS, IN THE PHASE OF PUBLICATION, PREPARATION OR APPROVAL, (Documents by Subcommittee SC3)	and consumers. ISO 10015: 2019 Quality management - ISO DIS 10017 Guide to Statistical Tech ISO 10018: 2020 Quality management -	Guidelines for Competency Manage miques for ISO 9001. In the ISO DIS Guidance for people engagement	for electronic commerce transactions between businesses ement and Human Development.

Figure A2. Approach and Logical Structure of the ISO 9000 Family of Standards [16,25].

	STANDARDS GROUP	Main Block	Complementary Block	Observations	
ls ISO	VOCABULARY OR FRAME OF REFERENCE	Although the TC 283 Committee has not published any specific standard on vocabulary, the terms, definitions and notes in Section 3 of ISO 45001 are mostly taken from the vocabulary of the ISO IEC 73: 2009 Guide, Risk Management Vocabulary, and ISO 9000: 2015	See also the publications of the Library of the International Labor Organization ILO, and the World Health Organization WHO, have been developed with ministries and regulatory entities in Spain and Latin American countries. (Guides and Good Practices at www.ilo.org./inform/online).	<ol> <li>Reference is also made to the ISO 31000 standards on Risk Management, and to the ISO 31010 standard on Risk Assessment Techniques, which contain definitions that are also useful.</li> <li>Legislation on occupational health and safety issued by the ministries and regulatory entities of the different countries also provides developments and definitions adopted from OHSAS documents and from ILO Library on Occupational Safety and Health OSH documents.</li> </ol>	
ed as International Standards	REQUIREMENTS	REQUIREMENTS ISO 45001: 2018 Occupational Health and Safety Management Systems. Requirements with guidelines For your application. CERTIFICATION FRAME OF REFERENCE	The ISO 45001: 2018 reference, developed from TC 283, aims to contribute to the protection companies and jobs, based on the definition of the requirements that a Management Syste in Occupational Health and Safety OHSMS, based on the establishment and deployment of based on Risks and Opportunities (TBRO), which focuses on the risks associated with inci- accidents and occupational diseases. As the health and safety legislation of each country also becomes a requirement, it is impo- mind that the spectrum of requirements is expanded with the different Decrees, Resolution that have the character of requirements is expanded with the different Decrees, Resolution that have the character of randatory compliance. (Construction, Fire Protection Codes, Te Regulations for Electrical Installations, Disaster Prevention Codes, among others). All this a reference regulation constitutes an extension of the OHSMS requirements.		
Documents already published	GUIDELINES (General Guidelines)	OHSAS 18002: 2008 Occupational Health and Safety Management Systems - Recommendations for the Implementation of OHSAS 18001: 2007	guides that have been had in the m OHSMS, in the last twenty years, n the coordination of BSI by the OHS certification institutions from Latin Holland, Sweden, Norway and Eng and Italy were conspicuous by theil See also: 1. Annex A of ISO 45001, which pn requirements. 2. The progress that TC 283 has or Group. 3. The Medical Standards in Health	ural clarity and simple handling of the subject, this is one of the best hatter of guidelines to interpret the requirements and implement an naintaining the international standard approach. It was developed under AS project, with the participation of different standardization and America, Asia, Africa, Australia, and entities from France, Spain, land throughout Europe. (Germany, the United States, Canada, China r absence). essents guidelines and guidance on the interpretation of the h the <sup>IIII</sup> Implementation Handbook <sup>IIII</sup> assigned to the WG3 Working n, specifically associated with the different risk factors considered, nical guidelines to follow in terms of prevention, measurement and	
		There are also no significant	TC 283 has no	ing date of this state-of-the-art study, unlike the majority of Committees, t submitted its Business Plan or its strategic approach for public review. mplementation Manual, as a task assigned to the WG3 working group.	
	го	HER GENERAL AND SPECIALIZE	D STANDARDS OF RECENT I	PUBLICATION OR FOR 2019-2020.	
ients Generation	GUIDELINES & GOOD PRACTICES OF GENERAL APPLICATION, IN THE PUBLICATION, PREPARATION PHASE O APPROVAL	ISO / DIS 45003 (Under development)         This Guide for Health and Psychological Safety, considers one of the key aspects for OSI Management: Psychosocial Risk in the work place. According to the records of Committ TC 283, it is in the phase of Draft International Standard ISO DIS, within the Working Gro (AWI).			
Documents in process of Gen	GUIDELINES AND GOOD APPLICATION PRACTICES IN SPECIFIC SECTORS, IN THE PHASE OF	ISO 12100:2010 Machine safety. General principles of design. Risk assessment and risk reduction This guide was reviewed and ratified in its entirety in 2015, by Committee TC 199, Machinery Safety. It specifies the principles of risk assessment and risk reduction to help designers achieve this goal. These principles are based on knowledge and experience of the design, use, incidents, accidents and risks associated with machinery. (Replaces ISO 14121: 2007 Safety of machinery. Risk assessment) IEC 61508-5:2010 Parts 1 to5 Functional safety of electrical / electronic / programmable safety-related systems. Prepared from IEC TC 65, this is one of the codes for electrical and electronic safety.			

Figure A3. Approach and Logical Structure of the ISO 45000 Family of Standards [26,60,64].

	STANDARDS GROUP	Main Block	Complementary Block	Observations			
s and Guidelines	VOCABULARY OR FRAME OF REFERENCE	Committee TC 207 published the standard ISO 14050:2009 Environmental Management. Vocabulary. This standard is found Under review, in its Draft phase or Committee Draft (CD).	See also the terms and definitions of: 1. Section 3, and Annex A.3 - Clarification of Concepts of ISO 14001: 2015. 2. ISO 9000: 2015 Quality management systems - Fundamentals and vocabulary. 3. The Guide ISO 73: 2009 and ISO 31000: 2018. 4. The International Vocabulary of Metrology VIM.	The ISO TC 207 Secretariat has directly the topics assigned to SC6, and with it the Revision of ISO CD 14050, which covers the vocabulary blocks on Management, EMS, Validation , verification and auditing, Product systems, Life Cycle, Labeling and GHG. The secretariat is additionally in charge of the following projects: ISO CD 14053. Material flow cost accounting - Guide for SMEs ISO NP TR 14055-2 Good practices to combat land degradation and desertification ISO ANP TR 14052-2 Environmentally Conscious Design (ECD) - Principles, Requirements and Guidance.			
seneral Requirement:	REQUIREMENTS	ISO 1401: 2015. Environmental management systems. Requirements with Guidelines for its application. CERTIFICATION FRAME OF REFERENCE	System must meet, and with them pollution, and protect the environm notes about the interpretation of th of good practices associated with In some sections, there are examp	tablishes the requirements that an Environmental Management , good practices to improve environmental performance, prevent tent. The standard presents in Annex A guidelines and clarifying e requirements, highlighting their purpose and rationale, in terms each requirement. Jes associated with the scope or types of application of the related to the overall what associated with meeting the requirement			
COMMITTEE ISO TC 207 International Standards and Projects with General Requirements and Guidelines	GUIDES AND PROJECTS OF THE SUB-COMMISSION SC1 Environmental management Systems (EMS)	with Guidelines for its application.         Incles about the interpretation of the requirements, highlighting their purpose and rationale, in terms of good practices associated with each requirement.         In some sections, there are examples associated with the scope or types of application of the requirements, specifying aspects related to the overall what associated with meeting the requirement.           Iso 14004: 2016 GHS - General implementation guidelines ISO 14006: 2011 Environmental management systems. Guidelines for the incorporation of co-design.         Iso 2014 International Standard phase).           ISO 14006: 2019 Monetary valuation of environmental impacts ISO CD 14008: 2019 Monetary valuation of environmental impacts ISO CD 14009 SGA. Guidelines for using ISO 14001 - Part 1: General (In the Draft International Standard phase).         Iso DIS 14002 - ISGA - Guidelines for determining environmental costs and benefits (Also in the DIS phase).         Iso DIS 14007 Environmental management - Guidelines for determining environmental costs and benefits (Also in the DIS phase).         Iso DIS 14001 Environmental management - Guidelines for the assurance of environmental reports (Draft International Standard phase).         Iso DIS 14001 Environmental management - Guidelines for the assurance of environmental reports (Draft International Standard phase).         Iso DIS 14001 Environmental management - Guidelines for the assurance of environmental reports (Draft International Standard DIS)         Iso 14001 Environmental management - Guidelines for the assurance of environmental reports (Draft International Standard DIS)         Iso 14002: 2000 Environmental management - Guidelines for the assurance of environmental reports (Draft International Standard DIS)         Iso 14002: 2000 Environmental management - Guidelines for t					
ISO 14000 FAMILY OF STANDARDS - COMMITTEE ISO TC 207 International Standards	GUIDES AND PROJECTS OF THE SUBCOMMISSION SC2 Audit Environmental and Investigations Associated Environmental	ISO 14015: 2001 Environmental Management - Environmental Assessment of Sites and Organizations (EASO) ISO DIS 14016 Environmental management - Guidelines for the assurance of environmental reports (Draft International Standard DIS)					
Y OF STANDA	GUIDES AND PROJECTS OF THE SUB- COMMISSION SC3 Labeling Environmental	ISO 14020: 2000 Environmental labels and declarations. General principles.         There are also the following projects and standards on labeling:         ISO 14021: 2016 Self-declaration Type II; ISO 14024: 2018, Type I Labeling;         ISO 14025: 2006 Type III environmental declarations; ISO 14025: 2017 Footprint information;         ISO T 14027: 2017 Product category rules for labeling.					
	OTHER SPECIALIZED STANDARDS FROM SUBCOMMISSIONS SC4 (Performance), SC5 (Life Cycle), and SC7 (GEI)						
	GUIDES AND PROJECTS OF THE SUB- COMMISSION SC4 Environmental Performance Evaluation	ISO 14031: 2013 Environmental management - Environmental performance evaluation - Guidelines ISO 14033: 2019 Environmental management - Quantitative environmental information - Guidelines ISO 14034: 2016: Environmental management - Environmental technology verification (ETV). Additionally, the following are ongoing: ISO DIS 14030 Environmental performance assessment - Green debt instruments: Part 1: Process for green bonds, Part 2: Green Loan Process, Part 3: Texonomy, Part 4: Verification ISO CDIS 14035 Environmental Technology Verification - ETV - Guidance for implementing ISO 14034					
ecific Application Projects	GUIDES AND PROJECTS OF THE SUB- COMMISSION SC5 Life Cycle Assessment	There are also the following projects and standards on labeling: ISO 14021: 2016 Self-declaration Type II; ISO 14024: 2018, Type I Labeling; ISO 14022: 2006 Type III environmental declarations; ISO 14026: 2017 Footprint information; ISO TS 14027: 2017 Product category rules for labeling. R SPECIALIZED STANDARDS FROM SUBCOMMISSIONS SC4 (Performance), SC5 (Life Cycle), and SC7 (GEI) ISO 14033: 2013 Environmental management - Environmental performance evaluation - Guidelines ISO 14033: 2013 Environmental management - Unantitative environmental information - Guidelines and examples ISO 14033: 2016: Environmental management - Unantitative environmental information - Guidelines and examples ISO 14033: 2019 Environmental management - Environmental information - Guidelines and examples ISO 14033: 2019 Environmental management - Environmental information - Guidelines and examples ISO 14034: 2016: Environmental performance assessment - Green debt instruments: Part 3: Taxonomy, Part 4: Verification ISO DIS 14035 Environmental Technology Verification - ETV - Guidance for implementing ISO 14034 ISO 14040: 2006 Life Cycle Assessment - Principles and framework. Two addenda: The 1st in 2017, and the 2nd in CD phase. ISO 14046: 2012 Evaluation of the ecological efficiency of product systems: Principles, requirements and guidelines. ISO 14046: 2014 Evaluation of the ecological efficiency of product systems: Principles, requirements and guidelines. ISO 14046: 2012 Life cycle assessment - Na dy duelles ISO T14047: 2012 Life cycle assessment - Bata documentation format. ISO T14047: 2012 Life cycle assessment - Application examples on how to apply ISO 14044. ISO TS 14047: 2012 Life cycle assessment - Application examples on ISO 14044 (Objectives and scope). ISO TS 14047: 2012 Life cycle assessment - Application examples on ISO 14044. ISO TS 14049: 2012 Life cycle assessment - Application examples on ISO 14044. ISO TS 14049: 2012 Life cycle assessment - Application examples on ISO 14044. ISO TS 14049: 2012 Life					
Standards and Specific Ap	GUIDES AND PROJECTS OF THE SUB- COMMISSION SC7 Greenhouse Gases	ISO 14065: 2013 GHG. Requirement ISO 14066: 2011 GHG. Competenc ISO 178 14057: 2018 GHG. Carbon fool ISO TR 14059: 2013 GHG. Cuarbon fool ISO 178 12016 GHG Management ISO AWI 14082 Management of rad and mitigation efforts ISO 14090: 2019 Adaptation to climat ISO 151 14091 Adaptation to climat ISO 151 4092 12020 Management I organizations, including local govern ISO DIS 14097 Framework and prin	Inte for validation and verification bodie se requirements for GHG validation and uprint of products. Requirements and g cation and notification of emissions for ioactive forcing - Guidance for quantifi fultate change - Principles, requirements e change. Vulnerability, impacts and r of Greenhouse Gases GHG and relate ments and communities ciples for evaluating and reporting inve	d verification teams. juidelines for quantification. rorganizations. Guidance for the application of ISO 14064-1. methodologies on climate actions. cation and reporting of climate footprints based on radioactive forcing and guidelines			

Figure A4. Approach and Logical Structure of the ISO 14000 Family of Standards [27,31].

	STANDARDS GROUP	Main Block	Complementary Block	Observations
	VOCABULARY or FRAMEWORK	ISO IEC 13273:2015 Parts 1 & 2. Energy efficiency and renewable energy sources-Common international terminology Part 1: Energy efficiency, Part 2: Renewable energy sources	ISO 17743:2016. Energy savings. Definition of a methodological framework applicable to calculation and reporting on energy savings.	The 1st revision of ISO 50001, includes the fundamental concepts and definitions updated in terms of organization, management systems, requirements and performance.
	STANDARDS - REQUIREMENTS	ISO 50001:2018 Energy Management Systems. Requirements with guidance for use. (Certification Framework)	ISO 50003:2014. Requirements for bodies providing audit and certification of EnMS.	ISO 50001: 2018 also includes in its Annex A, of an informative nature, guidelines related to the application of the referential.
nal Standards	Occments already published as International Standards - Grider (Griderines of General CHARACTER)	ISO 50004:2014. Energy Management Systems Guidance for the implementation, maintenance and improvement of an EnMS.	ISO 50002:2014 Energy audits. Requirements with guidance for its use .	Besides the implementation, maintenance and improvement block, it was considered a priority to generate audit standards and certification bodies standards, as a mechanism for unifying criteria and requirements. Although the audit ends up being a specific field, good practices are valid in the interaction of all organizations.
ublished as Internatior		ISO 50006:2014. Energy M anagement Systems Measure of the energetic performance using energy reference values (EnB) and energetic performance indicators (EnPI) - General principles and guidance	ISO 50015:2014. Energy Management Systems Measurement and Verification of energy performance of organizations - General principles and guidance	The second major block of standards associated with guidelines has to do with the Base Lines (EnB), with the Measurement, Performance Indicators and with Verification, as a fundamental basis for knowledge of the status and for the planning and monitoring of the improvement.
Documents already p		ISO 50007:2017. Energy Services Guidelines for the assessment and improvement of the energy service to users.	<ul> <li>GENERAL NOTES:</li> <li>1. The third work front that TC 301 has opened corresponds to the Energy Services, considering the high impact, both from the point of view of the users and the levels of consumption.</li> <li>2. Reference is also made to the consultation of standards related to the equipment and systems with the greatest impact on performance, use and energy consumption, such as: Pumping Systems (ISO ASME 14414: 2019), Compressed Air (ISO 11011 P1 and P2 in development), Steam Systems, Mills, Furnaces and, Air Conditioning and Refrigeration.</li> </ul>	
			ISO17741:2016 Energy Savings. General technical rules for measurement, calculation and verification of energy savings of projects.	The fourth block has been assigned to the issue of energy savings, already raised as a frame of reference from the Initial Complementary Block, and now with details and guidelines associated with good practices and techniques for measurement calculation, verification, analysis in groups
		ISO 50047:2016. Energy Savings Determination of energy savings in organizations	ISO17742:2015 Energy Savings. Energy efficiency and savings calculation for countries, regions and cities.	
			ISO17743:2016 Energy Savings. Definition of a methodological framework applicable to calculation and reporting on energy savings.	of countries or in the community in general.
	OTHER GENERAL	AND SPECIALIZED STANDAR	RDS OF RECENT PUBLICATION C	R FOR 2019-2020, SINCE TC 301
ents in Process Generation	GUIDELINES & GOOD PRACTICES OF GENERAL APPLICATION, IN PHASE OF PUBLICATION, ELABORATION, OR APPROVAL.	ISO TS 50008:2018 Energy management and energy savings – Building energy data management for energy performance – Guidance for a systemic data exchange approach	ISO 50021:2019 Energy management and energy savings General guidelines for selecting energy savings evaluators.	ISO FDIS 50049 Calculation methods for energetic efficiency and energy consumption variations on country, region and city levels: Relationship with energy savings and other factors.
Documents in Process of Generation	GUIDELINES AND GOOD PRACTICES OF APPLICATION IN SPECIFIC SECTORS, IN PHASE OF PUBLICATION, ELABORATION, OR APPROVAL	ISO 50045:2019 Technical guidelines for evaluation of energy savings of thermal power plants.	<b>ISO 50046:2019</b> General methods for predicting energy savings	ISO TS 50044: 2019 Energy Savings Evaluations. Economics and financial evaluation of energy saving projects.

Figure A5. Approach and Logical Structure of the ISO 50000 Family of Standards [28,52–55,99].

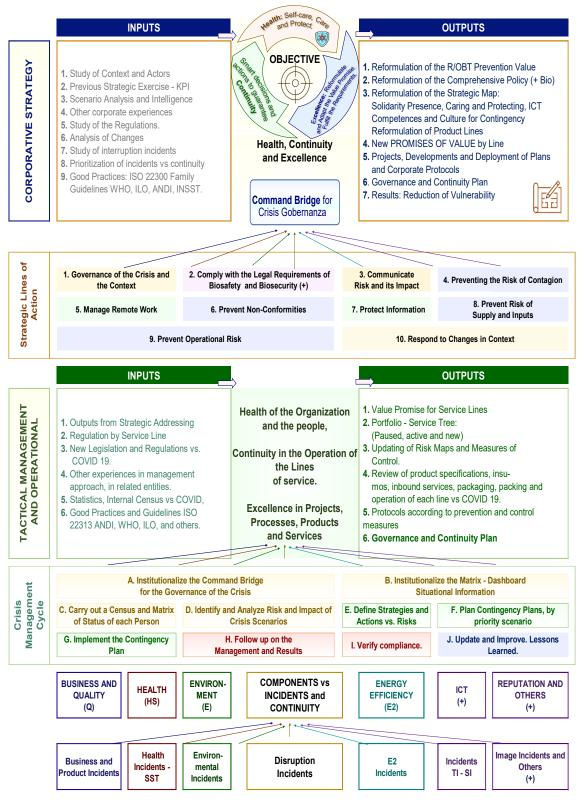


Figure A6. Strategic and Operational Approach to Biosafety and Biosecurity Continuity Plan. [50,51,65,66].

Timeline in Technology Development, QHSE3+ Standards and expression

By observing the chronological development of different techniques of know-how and their deployment in daily life and work, construction, or manufacturing, or by analyzing the development of schools of control, quality assurance, and total quality, among others, the emergence of a large number of standards on management systems can be observed.

In all cases, what has been standardized or established as the best solution at scale and concerted is fundamentally a set of requirements, which are named as best practices, the key tricks to develop activities with a lower possibility of failure.

At the beginning, these good practices are the best-kept secrets of families and transmitted from parents to children by oral tradition. Later, they become the teachings of artisans in the family or the teacher to the apprentice and finally become the knowledge and know-how or the heritage of a conglomerate, an ethnic group, or a particular group.

The reality is that, in one way or another, this knowledge has always been consolidated as a set of best practices that focus on reducing the different types of risks linked to failures, noncompliance's, malfunctions, or ineffective performance, or conditions of vulnerability.

Figure A7 summarizes the chronological milestones in the development of energy, knowledge, techniques, and concepts of quality (**Q**-ISO 9001, Family **9k**), occupational health and safety (**HS**-ISO 45001, Family **45k**), environmental management (E- ISO 14001, Family **14k**), energy efficiency (**E2**-ISO 50001, Family **50k**), risk management (ISO 31000 Family 31k), and standards on business continuity plans.

This illustration comprehensively takes into account relevant actors, milestones, and parallel axes of significant events in the history of humanity, and with it, the history of art, music, technology, and mega-projects. The development of best practices is also associated with risk management in the history of mankind, the development and expansion of the frontier of knowledge, expression, significance, and the development of administrative thinking.

In Figure A7, this approach is illustrated in detail, considering the chronology of the development of management systems in correlation with key milestones in the history of energy, humanity, and artistic expression, and combined with the projections, the convergent developments in NBICE technology [13,100] and its implications for businesses are on the horizon.

Most of the approaches formulated in each of the requirements and best practices standards had a foundation generated well before the publication of the reference models in question, and this was taken into account directly and indirectly when formulating the concepts, definitions, blocks of terms and requirements, and guidelines for application and specific topics that lead the topics within the TC ISO Technical Commissions.

This is illustrated in the lower right area referring to each TC of the families of standards (See Figures A1–A5), which develop each component of the QHSE3+ model and indicate the years in which the successive reviews were carried out.

The ISO 22313: 2020 Standard have been added (guide for the application of ISO 22301: 2018 on business continuity management) as well as ISO 22320: 2018 on incident management, developed from TC 292, Security and Resilience, given its importance to support management systems and respond to crises and contingencies associated with COVID-19 or other types of emergencies.



**Figure A7.** Timeline in the development of QHSE3+ standards in correlation with the milestones of humanity [13,100].

Classification matrix of topics related to external and internal R/O

	Topics related to External R/O			
	E.1.	Market and Competition	Fluctuations and variations in the market associated with supply, demand, competitors, participation and portfolio acceptance.	
	E.2.	Geopolitical	Implications linked to conflicts, new trends, political, economic and military relations between countries, groups or regions.	
	E.3.	Legal	Variations in the legal and regulatory provisions related to the operation and the portfolio of the organization.	
	E.4.	Macroeconomic	Fluctuations in inflation, exchange rates, monetary policies and interest rates at the local, regional and global levels.	
External General	E.5.	Technology	Safe emergence of new tools, applications, platforms and technological developments for services and operations.	
Block.	E.6.	Natural phenomena	Possible occurrence of natural phenomena and non-anthropic disasters with an impact on the operation and on the supply/demand.	
	E.7.	Security and Public Order. Relationship with stakeholders	Public order and relationship with external interest groups that have impact on the operation, image and results of the organization.	
	E.8.	Contingencies. Epidemics	Implications in the behavior of the context, due to the irruption of contingencies, plagues or epidemics.	
	E.9.	Other External Topics	Other types of external R / O with relevant impact on the organization and its sustainability.	

# Figure A8. Classification matrix of topics related to external R/O. [14,51,65,101].

	Topics related to Internal R/O			
	Layer I: I.1 to I.4. Strategy, New Business Development (NBD), Projects and Human Management BUSINESS CONTINUITY: ISO 22301:2019; ISO 22313:2020; ISO 22317:2015. PROJECTS MANAGEMENT: ISO 21500:2012; ANSI/PMI PMBOK 99-001-2017) INNOVATION MANAGEMENT: ISO 56002:2019; IRAM 50501. SURVEILLANCE AND STRATEGIC INTELLIGENCE SYSTEM: IRAM 50520: 2017, UNE 166006:2018			
I.1.	Strategic Management, Business Continuity and New Business Development (NBD)	<ul> <li>a. Intelligence for strategy formulation.</li> <li>b. PDCA for the NBD and the deployment of corporate strategy.</li> </ul>		
1.2.	Corporate Projects Management	<ul> <li>a. Study of the Problem and Formulation of the scope, b. Planning and Allocation of Resources, c. Procurement and Management with contractors, d. Control of the project and its parameters of time, scope, costs and quality. e. Generation and delivery of the products object of the project. f. Project closure. g. Effective performance.</li> </ul>		
1.3.	Behavior. Culture and Discipline	<ul> <li>a. Organizational behavior in office and its processes, and with the stakeholders.</li> <li>b. Appropriation of institutional values.</li> <li>c. Adherence to the principles and provisions. Degree of compliance with the requirements.</li> </ul>		
I.4.	Decisions. Mistakes and Moments of Truth (General)	<ul> <li>a. Competences and Information Intelligence for decisions.</li> <li>b. Opportunity and ability to succeed in decision making.</li> <li>c. Ability to identify and respond appropriately in moments of truth.</li> </ul>		

Figure A9. Classification matrix of topics related to internal R/O. Layer I: I1 to I.4. [14,51,65,101].

		2015; ISO 9000:2015; ISO 9004:2018 PRIMARY PACKA	ormity and integrity of products, services and processes GING: ISO 15378:2017, RISK (MANAGEMENT AND ASSESSMENT) ISO 31000:2018, ISO 31010: 2019, ND Y LABORATORIES+B33 FDA / GMP, GLP, GCP, ICH - GCP, MEDICAL DEVICES: ISO 13485:2016
l.5.1	terms	liance with contractual conditions and agreed with the parties. le Biosecurity Requirements)	<ul> <li>a. Functional and performance specifications,</li> <li>b. Technical specifications for product / service and materials / tickets design,</li> <li>c. Specifications and contractual terms of packaging, packaging, and logistics,</li> <li>d. Specifications of planning conditions and process control.</li> <li>e. Training requirements, competencies and personnel assignment,</li> <li>f. Contractual conditions for reverse logistics. Fines and guarantees by NC.</li> </ul>
1.5.2	develo	liance with requirements in the design and opment (D&D) of products, services, sses and projects.	<ul> <li>a. Planning of the design and development and Management of the Input Data.</li> <li>b. Review, Verification and Validation of Design and Development</li> <li>c. D&amp;D Exit Data Management and Change Control. (Includes Biosecurity)</li> <li>d. Administration and management of Idea Banks, Concepts, Projects and Developments</li> </ul>
1.5.3		and tuning of the operating conditions of and processes	<ul> <li>a. Standardization and Tuning of Processes.</li> <li>b. Metrological Management and Instrumentation</li> <li>c. Enlistment of inputs, supplies, organization and programming.</li> </ul>
1.5.4	the ma decisi	ssful automatic response associated with anagement of moments of truth and ons in operations. mic" Risks and Opportunities)	COMPETENCES AND TRAINING, TO HANDLE CRITERIA AND SUCCESSFUL DECISIONS, in moments of truth during "hot" operations: Experience and criteria to act in case of contingencies in an immediate and adequate way. Example of response to unforeseen conditions by drivers on the highway.
I.5.5 R/O associated with the integrity and safety of products / services (Includes the Biosafety Component)		ducts / services (Includes the Biosafety Component)	
	1.5.5.1	R/O Physical Safety	By facilities, equipment, personnel, utensils, packaging, process or supply chain, in interaction with or from the organization's processes.
	1.5.5.2	R/O Chemical Safety	Naturally generated by the conditions of the materials or incorporated from or to the processes of the organization
	1.5.5.3	R/O Biological Safety	Generated by Bacteria, Fungi, Arachnids, Insects, Superior Animals and Protozoa, to or from the processes of the organization.

# Figure A10. Classification matrix of topics related to internal R/O. Layer II: I.5. [25,48,50,65].

Layer III. I.6 Operational and environmental conditions for the safety and protection of people SAFETY AND HEALTH AT WORK:: ISO45001:2018: BS45002:2018) BUSINESS CONTINUITY: ISO 22301:2019; ISO 22313:2020; ISO 22317:2015				
I.6.1	R/O P	R/O Physical HS (Noise, Illumination Temperature, Humidity, Ionizing Radiations)		
	I.6.1.1	Noise and lighting.	<ul> <li>a. Vibrations that can generate discomfort, pain or involvement of the spine.</li> <li>b. Exposure to contrasts or high or low lighting peaks</li> </ul>	
	I.6.1.2	Temperature and Humidity	<ul> <li>a. Variations or peaks in temperature and humidity that are (20-22) °C, can generate heat, cold or thermal stress.</li> <li>b. Variations or spikes in humidity or dryness outside (35-45)%.</li> </ul>	
	I.6.1.3	Ionizing Radiations.	Electromagnetic waves by artificial sources such as X-rays, diagnostic or treatment techniques, and radioactive sources.	
1.6.2	R/0 C	hemical HS	<ul><li>a. Interaction with chemicals in the operation</li><li>b. Exposure by inhalation, absorption or ingestion.</li></ul>	
1.6.3	R/O B	iological HS	Contact with pathogens carrying viruses, bacteria, fungi or parasites, from or to the organization's processes in the interaction with stakeholders and the context.	
1.6.4	R/O Ei	rgonomic HS	Prolonged positions, inadequate postures, weight lifting, or repetitive movement.	
1.6.5	R/O P	sychosocial HS	Work conditions related to: harassment, stress, fatigue, instability, monotony, job fatigue.	
l.6.6	R/O M	echanical HS	<ul><li>a. Work at height, unsafe surfaces and confined spaces.</li><li>b. Misuse of defective tools or equipment.</li></ul>	
1.6.7	R/O E	nvironmental HS	For natural or anthropogenic causes, such as rains, floods or other types of disasters.	

Figure A11. Classification matrix of topics related to internal R/O. Layer III: I.6. [25,48,50,65].

ENVI	RONMENTA		ention of pollution and the protection of the environment 04: 2016. ENVIRONMENTAL PERFORMANCE EVALUATION: ISO DIS 14030:2020; ISO 14031:2013		
I.7.1	Condi	Conditions related to WHAT IS USED:			
	1.7.1.1	Energy consumption	a. Hydraulic, Electric, Nuclear, Natural Gas and Fuels b. Renewable energy		
	1.7.1.2	Water consumption.	<ul> <li>a. Pressure on the resource. Industrial Consumption for Business Processes.</li> <li>b. Domestic consumption for cleaning, toilets, washing, cooking and irrigation, am.ong others.</li> </ul>		
	I.7.1.3	Consumption of Fuels and Lubricants	<ul> <li>a. Consumption of solid, liquid and gaseous fuels, such as: Coal, Kerosene, Oil, Diesel; Gasoline and Natural Gas, among others.</li> <li>b. Liquid, gaseous, solid and semi-solid lubricants or additives; mineral, synthetic, vegetable or animal in nature.</li> </ul>		
	I.7.1.4	Consumption of inputs linked to natural resources	<ul> <li>a. Packaging material (Cardboard, strech, plastic, strap, wood), Stationery, or others.</li> <li>b. Inputs from natural resources of mineral origin (metals, stone or sand), vegetable (woods, fibers, cotton, linen, cork and paper), or animal, such as leather.</li> </ul>		
1.7.2	Condi	Conditions related to WHAT IS TRANSFORMED:			
	1.7.2.1	Transformations of soil and the vegetal layer.	By works and Interaction of the processes with the soil or the vegetal layer.		
	1.7.2.2	Landscape transformations.	<ul> <li>a. For Constructions and Works.</li> <li>b. For advertising, fences or similar elements.</li> </ul>		
	1.7.2.3	Transformation of socioeconomic conditions.	<ul> <li>a. For indirect jobs, generation of direct jobs or generation of skills.</li> <li>b. By generating changes in behaviors, habits and types of interaction.</li> </ul>		
1.7.3	Conditions related to WHAT IS GENERATED:				
	I.7.3.1	Emissions.	<ul> <li>a. Gases and particulate,,</li> <li>b. Vibrations and noise,</li> <li>c. Thermal radiation,</li> <li>d. Ionizing radiation, and</li> <li>e. Non-ionizing radiation</li> </ul>		
	1.7.3.2	Vertimientos.	<ul> <li>a. Industrial wastewater, b. Domestic wastewater,</li> <li>c. Direct pouring.</li> </ul>		
	1.7.3.3	Solid Waste	<ul> <li>a. Usable Waste, b, Non-usable waste, c. Dangerous residues,</li> <li>d. Conventional Waste, and e. Special Waste.</li> </ul>		

## Figure A12. Classification matrix of topics related to internal R/O. Layer IV: I.7. [27,40,47,56].

ENE	Layer V. I.8 Conditions for the rational use of energy and for Energy Efficiency ENERGY MANAGEMENT SYSTEM: ISO 50001: 2018; ISO 50004: 2014. MEASUREMENT OF PERFORMANCE AND ENERGY SAVING: ISO 50006:2014; ISO 50047:2016			
l.8.1	Conditions of Energy Supply.	<ul> <li>a. Terms and context related to the organization's energy supply,</li> <li>b. Rationing associated with the supply of Energy, c. Volatility of prices and rates.</li> </ul>		
1.8.2	Conditions related to Talent and Behavior for Energy Efficiency.	<ul> <li>a. Related to competencies,</li> <li>b. Related to adherence to the principles and culture for energy efficiency.</li> </ul>		
1.8.3	Conditions related to Generation and Cogeneration.	<ul> <li><b>a.</b> R/O in the planning and development of projects for generation and cogeneration.</li> <li><b>b.</b> R/O in the operation of the infrastructure associated with generation and cogeneration.</li> </ul>		
l.8.4	Technical management for heat and cold management.	<ul> <li>a. R/O related to the management and uses of energy for the management of heat and cold.</li> <li>b. R/O in energy consumption, c. R/O related to the designs, creation and management of networks and systems for managing heat and cold. d. Good practices for the management of heat and cold.</li> </ul>		
1.8.5	Conditions related to Financial Leverage Resources.	R/O related to the funding and financing capacity of investments and technological conversion projects for energy efficiency.		
l.8.6	Obsolescence, Contingencies and Contingencies of the Infrastructure for Energy Efficiency.	R/O related to obsolescence, and damage, contingencies and contingencies of equipment for operation and key projects for energy efficiency.		
1.8.7	Internal management for Energy Efficiency.	R/O related to the Planning and Development of actions, Good Practices and Controls for the Improvement in the uses, consumptions and energy performance.		
Layer VI. I.9 Conditions linked to infrastructure resources and equipment and facilities maintenance ASSET MANAGEMENT SYSTEM: ISO 55001: 2014; ISO 55002: 2014.				
l.9.1	Infrastructure Planning, Assignment and Maintenance Conditions. (Under Biosecurity requirements)	<ul> <li>a. R/O in the Planning and Allocation of Resources for the Equipment and Infrastructure.</li> <li>b. R/O in the Maintenance Management of Equipment and Infrastructure.</li> </ul>		

**Figure A13.** Classification matrix of topics related to internal R/O. Layer V: I.8, and Layer VI: I.9 [11,28,52–55,99].

	Layer VII. I.10 ICT planning, infrastructure, operation and control conditions. MANAGEMENT FOR INFORMATION SECURITY AND CYBER SECURITY: ISO 27001: 2013; ISO 27002: 2013; ISO 27000: 2018; ISO 27103:2018			
l.10.1	Associated with the General Management of ICT	R/O associated with the organization, competencies, culture and management of Planning Operations, Feedback, Control and Improvement of ICT.		
I.10.2	Associated with the purchase of Systems, the development and maintenance of ICT.	R/O regarding systems acquisition, development and maintenance. Interaction with suppliers and stakeholders.		
I.10.3	Associated to the State of Operation and ICT Operation	<ul> <li>a. R/O regarding the operation and opportunity of the services, b. R/O n the management and response to contingencies and inconsistencies in ICT developments for operation and services,</li> <li>c. R/O in the Planning, Development and Control of ICT Maintenance.</li> </ul>		
I.10.4	Associated with the Status of ICT Updates	<ul><li><b>a.</b> R/O regarding the update status in Information Technology and Communications.</li><li><b>b.</b> R/O regarding consistencies between interfaces.</li></ul>		
l.10.5	Associated with Logical Security	R/O in Logical Security Management (Use of software and system assets, data protection, processes and programs).		
I.10.6	Associated with Physical, Environmental and Operations Security.	R/O in Physical, Environmental and Operations Security, with the use of information assets and physical conditions for information dynamics.		
I.10.7	Associated with Communication Security	<ul> <li><b>a.</b> R/O in Network Information Transfers.</li> <li><b>b.</b> R/O in the interaction to and from platform, channels and servers.</li> </ul>		
	Layer VIII. I.11 Conditions linked to Financial Management RISK MANAGEMENT: ISO 31000: 2018.			
l.11.1	Conditions related to Financial Management	<ul> <li><b>a.</b> R/O specific to topics related to Planning of financial resources,</li> <li><b>b.</b> R/O in the allocation, management and control of financial and economic aspects.</li> </ul>		
Layer IX. I.12 OTHER SPECIALIZED RISKS AND OPPORTUNITIES (+) RISK MANAGEMENT: ISO 31000: 2018. OTHER RISKS LINKED TO THE NATURE OF THE ORGANIZATION				

**Figure A14.** Classification matrix of topics related to internal R/O. Layers VII: I.10, VIII: I.11 and IX: I.12 [17,29,30].

#### References

- Organization for Economic Co-Operation and Development OECD. SDBS Business Demography Indicators.
   6 September 2018. Available online from OECD. Available online: https://stats.oecd.org/index.aspx?queryid=70734 (accessed on 30 June 2020).
- 2. Organization for Economic Co-Operation and Development OECD. The World Economy on a Tightrope. OECD Economic Outlook, June 2020. Latest Economic Projections. 24 June 2020. Available online: http://www.oecd.org/economic-outlook/ (accessed on 28 June 2020).
- 3. DG GROW. Strategic Plan 2016–2020. *Bruxelles: CEE*. 2017. Available online: www.https://trade.ec.europa. eu/doclib/docs/2016/august/tradoc\_154919.pdf (accessed on 26 June 2020).
- Zapata, E. SMEs, and Their Business Problems. Case Analysis. *School of Business Administration Magazine*. Vol. September–December 2004, No. 52. pp. 118–135. (In Spanish). Available online: https://www.redalyc. org/pdf/206/20605209.pdf (accessed on 20 October 2020).
- 5. Muñoz, P. The distinctive importance of sustainable entrepreneurship. *CUOCIEnt* **2013**, *2*, 1–6. [CrossRef]
- 6. Parrish, B.D. Sustainability-driven entrepreneurship: Principles of organization design. *J. Bus. Ventur.* **2010**, 25, 510–523. [CrossRef]
- 7. The Standish Group. Chaos Report 2015. Available online: http://www.laboratorioti.com/2016/05/16/informe-del-caos-2015-chaos-report-2015/ (accessed on 25 June 2020).
- Arévalo, G. Cluster Support Programs in Latin America: Lessons Learned from the IDB Experience. Fourth Latin American Cluster Congress; CLAC TCI-Mendoza Government: Mendoza, Argentina, 2009; pp. 1–16, (In Spanish). Available online: https://publications.iadb.org/es/publicacion/15838 (accessed on 24 June 2020).
- 9. Fernández, V.; Vigil, J. Clusters, and territorial development. Theoretical review and methodological challenges for Latin America. *Econ. Soc. Y Territ.* **2007**, *6*, 859–912.

- Kottler, P.; Lane, K. Dirección de Marketing. Ciudad de México: Pearson and Prentice Hall, 12a Edición. 2009. Available online: http://biblio.econ.uba.ar/opac-tmpl/bootstrap/tc/148262\_TC.pdf (accessed on 20 October 2020).
- Poveda-Orjuela, P.P.; García-Díaz, J.C.; Pulido-Rojano, A.; Cañón-Zabala, G. ISO 50001: 2018 and its application in a comprehensive Management System with an Energy-Performance Focus. *Energies* 2019, 12, 4700. [CrossRef]
- 12. Godet, M. The Art of Scenarios and Strategic Planning: Tools and Pitfalls. *Technol. Soc.* 2000, 65, 3–22.
- 13. Poveda, P.; Cañón, G. Guide for Integral Risk Management. Understand, Decide and Act Intelligently for Sustainable Success; ICONTEC: Bogotá, Colombia, 2015; ISBN 9789588585512. (In Spanish)
- 14. ISO. ISO 31000:2018. Risk Management—Guidelines; ISO/IEC: Geneva, Switzerland, 2018.
- 15. Davidson Institute (DI). Continuity Planning for Your Business. 2020. Available online: https://www.westpac.com.au/ content/dam/public/wbc/documents/pdf/help/disaster/WBC\_business\_continuity\_planning\_covid-19\_checklist.pdf (accessed on 25 June 2020).
- 16. ISO. ISO 9000:2015, QMS-Fundamentals and Vocabulary; ISO/IEC: Geneva, Switzerland, 2015.
- 17. ISO/IEC. ISO/IEC 27001:2013, Information Technology-Security Techniques-Information Security Management Systems—Requirements; ISO/IEC: Geneva, Switzerland, 2013.
- EY. COVID-19: Five Ways to Maintain Continuity and Reshape for Resilience. 2020. Available online: https: //www.ey.com/en\_be/transactions/companies-can-reshape-results-and-plan-forcovid-19-recovery (accessed on 27 June 2020).
- 19. US Department Homeland Security. *DHS Risk Lexicon*; US Department Homeland Security: Washington, DC, USA, 2008.
- 20. ISO. GUIDE 73:2009, Risk Management—Vocabulary; ISO/IEC: Geneva, Switzerland, 2009.
- 21. Aven, T. The risk concept—Historical and recent development trends. *Reliab. Eng. Syst. Saf.* 2012, 99, 33–44. [CrossRef]
- 22. Oliva, F.L. A maturity model for enterprise risk management. Int. J. Prod. Econ. 2016, 173, 66–79. [CrossRef]
- 23. Paraschivescu, A.O. Risk and quality management. An integrate approach. ETC 2016, 19, 55-61.
- 24. Aven, T.; Zio, E. Some considerations on the treatment of uncertainties in risk assessment for practical decision making. *Reliab. Eng. Syst. Saf.* **2011**, *96*, 64–74. [CrossRef]
- 25. ISO. ISO 9001:2015, QMS-Requirements; ISO/IEC: Geneva, Switzerland, 2015.
- 26. ISO. ISO 45001:2018, Occupational Health and Safety Management Systems—Requirements; ISO/IEC: Geneva, Switzerland, 2018.
- 27. ISO. ISO 14001:2015, Environmental Management Systems—Requirements with Guidance for Use; ISO/IEC: Geneve, Switzerland, 2015.
- 28. ISO. ISO 50001:2018. Energy Management Systems—Requirements with Guidance for Use; ISO/IEC: Geneva, Switzerland, 2018.
- 29. ISO. ISO 22000:2018, Food Safety Management Systems—Requirements for Any Organization in the Food Chain; ISO/IEC: Geneva, Switzerland, 2018.
- 30. ISEC LTD-ISO/IEC JTC1/SC 27. The ISO 27k Forum. 2018. Available online: https://www.iso27001security. com/html/iso27000.html (accessed on 1 June 2019).
- 31. ISO. ISO 26000:2010, Guidance on Social Responsibility; ISO/IEC: Geneva, Switzerland, 2018.
- 32. ISO/IEC. ISO/IEC 13273—1:2015, Energy Efficiency and Renewable Energy Sources—Common International Terminology—Part 1: Energy Efficiency; ISO/IEC: Geneva, Switzerland, 2015.
- 33. ISO/IEC. ISO/IEC 13273—2:2015, Energy Efficiency and Renewable Energy Sources—Common International Terminology—Part 2: Renewable Energy Sources; ISO/IEC: Geneva, Switzerland, 2015.
- 34. Kaya, I. Perspectives on Internal Control and Enterprise Risk Management. *Eurasian Bus. Perspect.* 2018, *8*, 379–389. [CrossRef]
- 35. Barafort, B.; Mesquida, A.-L.; Mas, A. Integrating risk management in IT settings from ISO standards and management systems perspectives. *Comput. Stand. Interfaces* **2017**, *54*, 176–185. [CrossRef]
- 36. Aven, T. Risk assessment and risk management: Review of recent advances on their foundation. *Eur. J. Oper. Res.* **2016**, 253, 1–13. [CrossRef]
- 37. Thekdi, S.; Aven, T. An enhanced data-analytic framework for integrating risk management and performance management. *Reliab. Eng. Syst. Saf.* **2016**, *156*, 277–287. [CrossRef]
- Aven, T.; Zio, E. Foundational Issues in Risk Assessment and Risk Management. *Risk Anal.* 2014, 32, 1164–1172. [CrossRef]

- Krohn, B.; Aven, T. A new perspective on how to understand, assess and manage risk. *Reliab. Eng. Syst. Saf.* 2014, 121, 1–10. [CrossRef]
- 40. Labodová, A. Implementing integrated management systems using a risk analysis-based approach. *J. Clean. Prod.* **2004**, *12*, 571–580. [CrossRef]
- 41. Bitar, S. World trends and the future of Latin America; ECLAC UNIDO, 2016–Public Management Series, No 85. ISSN 1680-8827, LC/L.4246 LC/IP/L.348. (In spanish). Available online: https://repositorio.cepal.org/bitstream/handle/11362/40788/S1600740\_es.pdf?sequence=1&isAllowed=y (accessed on 19 August 2020).
- 42. Baena Paz, G. Political Prospective. Guide for Your Understanding Comprehension and Practice; PAPIME Project; Universidad Nacional Autónoma de México: Mexico City, Mexico, 2015; (In Spanish). Available online: https://lideresdeizquierdaprd.files.wordpress.com/2015/11/prospectiva\_politica\_guia\_ para\_su\_comprension\_-y\_practica\_guillermina\_baena.pdf (accessed on 9 August 2020).
- 43. Budhi, M.; Lestari, N.; Suasih, N.; Wijaya, P. Strategies and policies for developing SMEs based on creative economy. *Manag. Sci. Lett.* **2020**, *10*, 2301–2310. [CrossRef]
- ILO International Labour Organization. Prevent and Prepare for Pandemics. Business Continuity Planning. Guidelines for Small and Medium-Sized Enterprises; ILO Programme on Crisis Response and Reconstruction; ILO/Crisis: Geneva, Switzerland, 2009; ISBN 9789221228295. Available online: https://www.ilo.org/wcmsp5/ groups/public/---ed\_emp/documents/publication/wcms\_115048.pdf (accessed on 19 July 2020).
- Tsuyoshi, K. Protecting Your Employees and Business from Pandemic Human Influenza: Ministry of Labour; ILO: Bangkok, Thailand, 2009; ISBN 9789221219491. Available online: https://www.ilo.org/wcmsp5/groups/ public/---asia/---ro-bangkok/documents/publication/wcms\_101422.pdf (accessed on 28 June 2020).
- 46. Melly, D.; Hanrahan, J. Tourism biosecurity risk management and planning: An international comparative analysis and implications for Ireland. *Tour. Rev.* **2020**. [CrossRef]
- ILO International Labour Office. Multi-hazard Business Continuity Management: Guide for Small and Medium Enterprises; Programme for Crisis Response and Reconstruction (ILO/CRISIS); ILO: Geneva, Switzerland, 2012; ISBN 9789221265337. Available online: http://www.oit.org/wcmsp5/groups/public/---ed\_emp/documents/ instructionalmaterial/wcms\_187875.pdf (accessed on 7 June 2020).
- ANDI, National Association of Industrialists. Guide for Business Continuity during COVID-19. (In Spanish).
   2020. Available online: http://www.andi.com.co/Uploads.pdf (accessed on 15 June 2020).
- 49. Matisse, H. La Danse, 1910. Musee de l'Hermitage, Saint-Pétersbourg, Russie. Consulté le 28 Juillet 2020. Available online: https://www.hermitagemuseum.org/wps/portal/hermitage/ (accessed on 28 July 2020).
- 50. ISO. ISO 22320:2018. Security and Resilience—Emergency Management—Guidelines for Incident Management; ISO/IEC: Geneve, Switzerland, 2018.
- 51. ISO. ISO 22301:2019 "Security and Resilience—Business Continuity Management Systems—Requirements"; ISO: Geneva, Switzerland, 2019.
- 52. ISO. ISO 50004:2014 Energy Management Systems. Guide for the Implementation, Maintenance, and Improvement of an EnMS; ISO/IEC: Geneve, Switzerland, 2014.
- 53. ISO. ISO 50006: 2014 Energy Management Systems—Measuring Energy Performance Using Energy Baselines (EnB) and Energy Performance Indicators (EnPI)—General Principles and Guidance; ISO/IEC: Geneve, Switzerland, 2014.
- 54. ISO. ISO 50015: 2014 Energy Management Systems—Measurement and Verification of Energy Performance of Organizations—General Principles and Guidance; ISO/IEC: Geneve, Switzerland, 2014.
- 55. ISO. ISO 50047: 2016 Energy Savings—Determination of Energy Savings in Organizations; ISO/IEC: Geneve, Switzerland, 2016.
- Uriarte, R.; Gil, M.; Valenzuela, J.; Ceballos, J. Methodology for the successful integration of an Energy Management System to an Operational Environmental System. *Sustainability* 2017, *9*, 1304.
- Cosgrove, J.; Littlewood, J.; Wilgeroth, P. Development of a framework of key performance indicators to identify reductions in energy consumption in a medical devices production facility. *Int. J. Ambient Energy* 2018, 39, 202–210. [CrossRef]
- 58. ISO. ISO 50049: 2020. Calculation Methods for Energetic Efficiency and Energy Consumption Variations on Country, Region and City Levels: Relationship with Energy Savings and Other Factors; ISO/IEC: Geneve, Switzerland, 2020.
- 59. Wu, J.; Cheng, B.; Wang, M.; Chen, J. Quality-Aware Energy Optimization in Wireless Video Communication with Multipath TCP. *IEEE/ACM Trans. Netw.* **2017**, *25*, 2701–2718. [CrossRef]

- ILO International Labour Organization. *the Face of a Pandemic: Ensuring Safety and Health at Work*; ILO: Geneva, Switzerland, 2020; ISBN 978-92-2-032136-2. Available online: <a href="https://www.ilo.org/wcmsp5/groups/public/---edprotect/---protrav/---safework/documents/publication/wcms\_742463.pdf">https://www.ilo.org/wcmsp5/groups/public/--edprotect/---protrav/---safework/documents/publication/wcms\_742463.pdf</a> (accessed on 27 June 2020).
- 61. WHO; CDC. Severe Acute Respiratory Syndrome. Supplement I: Infection Control in Healthcare, Home, and Community Settings. Public Health Guidance for Community-Level Preparedness and Response to Severe Acute Respiratory Syndrome (SARS); Version 2; World Health Organization: Washington, DC, USA, 2005.
- 62. World Health Organization (WHO). *Laboratory Biosafety Manual*, 3rd ed.; Centers for Disease Control and Prevention (CDC): Atlanta, GA, USA, 2004; ISBN 92-4-154650-6.
- 63. INSST—National Institute for Occupational Safety and Health. Biosecurity. Madrid. (In Spanish). Available online: https://www.insst.es/-/bioseguridad (accessed on 8 July 2020).
- 64. United States Department of Agriculture (USDA). A Biosecurity Checklist for School Foodservice Programs. Biosecurity Guidelines; 2004. Available online: https://childnutrition.ncpublicschools.gov/information-resources/food-defense-security (accessed on 12 July 2019).
- 65. ISO. ISO 22313:2020 "Security and Resilience—Business Continuity Management Systems—Guidance on the Use of ISO 22301"; ISO/IEC: Geneva, Switzerland, 2019.
- 66. ISO. ISO 22317:2015 "Security and Resilience—BUSINESS Continuity Management Systems—Guidelines for Business Impact Analysis (BIA)"; ISO/IEC: Geneva, Switzerland, 2015.
- 67. Buba, P.; Azahari, R.; Armanura, M. The Impact of Information and Communication Technology Resources on SMEs. *Asian J. Multidiscip. Stud.* **2018**, *6*, 66–76.
- 68. Arvanitis, S.; Loukis, E.; Diamantopoulou, V. The effect of soft ICT capital on innovation performance of Greek firms. *J. Enterp. Inf. Manag.* **2013**, *26*, 679–701. [CrossRef]
- 69. Harindranath, G.; Dyerson, R.; Barnes, D. ICT in small firms: Factors affecting the adoption and use of ICT in Southeast England SMEs. Available online: https://aisel.aisnet.org/ecis2008/167 (accessed on 20 October 2020).
- 70. Cavalcanti, G. Barriers to Implementation of Information and Communication Technologies among Small and Medium-Sized Enterprises—Digital Divide through the Business Lens. Masters' Thesis, California State University, Fresno, CA, USA, 2006.
- 71. Legg, S.J.; Olsen, K.B.; Laird, I.S.; Hasle, P. Managing safety in small and medium enterprises. *Saf. Sci.* **2015**, 71, 189–196. [CrossRef]
- 72. Podgórski, D. Measuring operational performance of OSH management system—A demonstration of AHP-based selection of leading KPI. *Saf. Sci.* **2015**, *73*, 146–166. [CrossRef]
- 73. Cagno, E.; Micheli, G.J.L.; Masi, D.; Jacinto, C. Economic evaluation of OSH and its way to SMEs: A constructive review. *Saf. Sci.* **2013**, *53*, 134–152. [CrossRef]
- 74. Badri, A.; Gbodossou, A.; Nadeau, S. Occupational health, and safety risks: Towards the integration into project management. *Saf. Sci.* **2012**, *50*, 190–198. [CrossRef]
- 75. Carlson, R.; Erixon, M.; Forsberg, P.; Pålsson, A.C. System for integrated business environmental information management. *Adv. Environ. Res.* 2001, *4*, 369–375. [CrossRef]
- Florio, C.; Leoni, G. Enterprise risk management and firm performance: The Italian case. *Br. Account. Rev.* 2017, 49, 56–74. [CrossRef]
- 77. Aven, T.; Ylönen, M. A risk interpretation of sociotechnical safety perspectives. *Reliab. Eng. Syst. Saf.* **2018**, 175, 13–18. [CrossRef]
- 78. Ribeiro-Cerejo da Cruz Monteiro, J.I. Factors that Affect Effectiveness in the Use of Enterprise Resource Planning Systems. Reality in Portugal Landscape; Magister Project; NOVA School: Cascais, Portugal, 2019.
- 79. Skorupinska, A.; Toreent-Sellens, J. ICT, innovation, and productivity: Evidence based on Eastern European manufacturing companies. *J. Knowl. Econ.* **2017**, *8*, 768–788. [CrossRef]
- Cabello Cervantes, L.M.; Morales-Hernández, L.A.; Ríos-Moreno, G. *The Specific Virtual Strategy (EVE) as a Factor of Value Creation*; International Network of Researchers in Competitiveness: Guadalajara, Mexico, 2014; Volume 8, pp. 795–806. (In Spanish)
- 81. Benítez-Amado, J.; Llorens-Montes, F.J. Information technology-enabled intrapreneurship culture and firm performance. *Ind. Manag. Data Syst.* **2010**, *110*, 550–566. [CrossRef]
- 82. González-Posada, D.M.; Reyes-Bedoya, N. Management tools within reach: The case of the hostel network in the city of Medellín. *CEA J. Econ. Adm. Sci.* **2019**, *5*, 113–129. (In Spanish) [CrossRef]
- 83. Mattar, J.; Cuervo, L. *Planning and Prospects for the Construction of the Future in Latin America and the Caribbean;* Selected texts 2013–2016; ECLAC UNIDO: Santiago de Chile, Chile, 2016. (In Spanish)

- 84. Baena Paz, G. *Strategic Prospective Planning. Theories, Methodologies and Good Practices in Latin America";* PAPIME Project; Universidad Nacional Autónoma de México: Mexico City, Mexico, 2015. (In Spanish)
- 85. Aguirre Ramírez, J.; Cataño Rojas, J.; Rojas López, D. Prospective analysis of business opportunities based on technological surveillance. *Puente* **2013**, *7*, 29–39. (In Spanish) [CrossRef]
- 86. AENOR. UNE 66177:2005 "Management Systems. Guide for the Integration of Management Systems"; AENOR: Madrid, Spain, 2005. (In Spanish)
- BSI British Standards. BSI PAS 99:2012. "Publicly Available Specification. Common Management System Requirements as a Framework for Integration; BSI: London, UK, 2012; ISBN 978058076869. Available online: https://andrewtmarlow.files.wordpress.com/2012/04/pas-99-second-draft-1-7.pdf (accessed on 24 July 2020).
- 88. ISO. DRAFT ISO GUIDE 83:2011. High Level Structure and Identical Text for Management System Standards and Common Core Management System Terms and Definitions; ISO/IEC: Geneve, Switzerland, 2011.
- 89. ISO/IEC. ISO/IEC (2011). Consolidated ISO Supplement. Procedures Specific to ISO. Annex SL (Normative) Proposals for Management System Standards. International Organization for Standardization ISO/IEC Directives Annex; ISO/IEC: Geneve, Switzerland, 2011.
- ISO/IEC. ISO/IEC (2018). International Organization for Standardization. Directives and Policies Ninth Edition. Obtenido de International Organization for Standardization. Official Rules to Develop an ISO STANDARD; ISO/IEC: Geneve, Switzerland, 2018; Available online: www.iso.org/directives-and-policies.html (accessed on 2 May 2020).
- 91. Poveda, P.; García-Díaz, J.; Hernandis, B. Application of the Systemic Method to the Design of a Conceptual Model for Comprehensive Management Systems QHSE3 + in SMEs. In *IFDP'16—Systems and Design: Beyond Processes and Thinking. Electronic Book Proceedings*; Ortuño, B.H., Ed.; Universitat Politècnica de València: Valencia, Spain, 2016; pp. 651–664. (In Spanish)
- 92. ISO. ISO 21500:2012, Guidance on Project Management; ISO/IEC: Geneva, Switzerland, 2012.
- 93. Ortegón, E.; Pacheco, J.F.; Prieto, A. ECLAC Manuals: Logical Framework Methodology for Project Planning, Monitoring and Evaluation; ECLAC UNIDO: Santiago de Chile, Chile, 2005. (In Spanish)
- 94. Rosato, M. Go Small for Project Success. PMWJ 2018, 7, 1-10.
- 95. Hernandis Ortuño, B.; Briede Westermeyer, J.C. An educational application for a product design and engineering systems using integrated conceptual models. *Ingeniare. Revista Chilena de Ingeniería* 2009, 17, 432–442. [CrossRef]
- 96. Guerrero, M.; Hernandis, B. An approach to the representation of a product's form and appearance: Study on design attributes. *Innovar* **2018**, *28*, 25–39.
- 97. ISO. ISO 17741: 2016, Energy Savings. General Technical Rules for Measurement, Calculation, and Verification of Energy Savings of Projects; ISO/IEC: Geneva, Switzerland, 2016.
- 98. ISO. ISO 17743:2016, Energy Savings. Definition of a Methodological Framework Applicable to Calculation and Reporting on Energy Savings; ISO/IEC: Geneva, Switzerland, 2016.
- 99. ISO. ISO/TS 50044:2019. Energy Saving Projects (EnSPs)-Guidelines for Economic and Financial Evaluation; ISO/IEC: Geneve, Switzerland, 2019.
- 100. Rueda Ortíz, R. Technological convergence: Synthesis or political and cultural multiplicity. *Signo y Pensamiento* **2009**, *28*, 114–130. (In Spanish). Available online: https://revistas.javeriana.edu.co/ index.php/signoypensamiento/article/view/4530 (accessed on 17 May 2020).
- 101. IEC. IEC FDIS 31010:2010. Risk Assessment Techniques; IEC: Geneve, Switzerland, 2010. Available online: http://ehss.moe.gov.ir/getattachment/f7de1f2a-7559-49b5-8b97-c69b13fa17a9/31010-FDIS-(Risk-Assessment-Technics) (accessed on 2 September 2019).

**Publisher's Note:** MDPI stays neutral with regard to jurisdictional claims in published maps and institutional affiliations.



© 2020 by the authors. Licensee MDPI, Basel, Switzerland. This article is an open access article distributed under the terms and conditions of the Creative Commons Attribution (CC BY) license (http://creativecommons.org/licenses/by/4.0/).