

Article

## Assessment of the Operation Process of Wind Power Plant's Equipment with the Use of an Artificial Neural Network

## Stanisław Duer

Department of Energy, Faculty of Mechanical Engineering, Technical University of Koszalin, 15-17 Raclawicka St., 75-620 Koszalin, Poland; stanislaw.duer@tu.koszalin.pl; Tel.: +48–943-478-262

Received: 2 February 2020; Accepted: 6 May 2020; Published: 13 May 2020



Abstract: In this article, a description is presented of simulation investigations concerning the quality of regeneration effects of a technical object in an intelligent system with an artificial neural network. All repairable technical objects used are subject to a cyclic (random) process of damages and repairs in the time of their operation. A reduction of the parameters connected with the use of objects is the fundamental feature of this process. This results in the need of a regeneration (technical maintenance) of this object. Regeneration of an object in an intelligent system with an artificial neural network constitutes an effective approach to this problem. The problem of qualitative assessments of a maintenance process organized in this manner is the focus of this article. For this purpose, a program of simulation investigations is presented. The research program consists of a description of the models of the operation processes of technical objects, determination of the input data to the investigations that are the quantities of the operation time of a technical object being the summary duration time of the regeneration (repairs) and the use of objects and the determination of the indexes of a qualitative assessment of the regeneration of an object in the operation process. The results of the study were justified with an example of simulation investigations concerning the effects of the operation process with the regeneration of a technical object in an intelligent system with an artificial neural network.

**Keywords:** wind power plant; servicing process; system modeling; artificial neural networks; diagnostics information; expert system; intelligent system; knowledge base

## 1. Introduction

The problem of sustaining the operation of special technical objects required for continuous use or duty such as medical devices, airplanes equipment, radar systems or energy generation devices requires a different approach to the problem of their prevention and/or maintenance. For such devices, the requirements for monitoring their state and adequate maintenance activities are of utmost importance. One solution to increasing demands for deeper automation and minimizing human factor for these kinds of processes may be broader implementation of artificial intelligence methods, combined with novel diagnostic approaches utilizing 3-value logic. Other significant advantages of maintenance systems organized with such approach are cost-effectiveness and significant reduction of time of system response. The results of initial studies of the organization of systems for automatic regeneration of functional properties of complex technical objects constitutes the basis for the optimization of the costs of prevention activities and reduction of response time [1,2].

The present article covers issues of a qualitative assessment of the renewal process of the operational characteristics in compound technical objects in an intelligent maintenance system. The issues related to the investigation of the operation process of compound technical objects are not



presented in a comprehensive approach in the literature. The operation process of compound technical objects is a complex random technical and technological process. The process of the operation of objects and technical devices is defined as a random set of the states of the use and maintenance of the technical object. The complexity of this process results from the complexity of those events (elements) which describe this process and occur in this process. The set of those elements that occur in the operation process of the object which require description and research includes the following: the technical object, the diagnosing process of the object in the state of its use and the maintenance process of a given object. The issues concerning the description and examinations of the individual elements that describe the operation process of technical objects are well presented in publications. However, there are no studies which comprehensively present the issues of the examination of the operation process for complex technical objects.

The study by L. Bedkowski & T. Dabrowski and others [2–9] presented mathematical basis of the reliability of technical devices and a description of mathematical models of the reliability of technical devices. Description and analysis methods of the reliability of the technical devices tested were presented.

The technical object itself forms the basic element in the operation process of the object. The issues concerning the description of the technical object form the basis of those publications that deal with the diagnostics and reliability of technical devices. In these publications, the technical object is presented in the form of its model. The model of the technical object is most frequently presented in the form of a functional and diagnostic model. Based on this model, the internal structure of the object is presented, which forms the basis to determine information on the object of research: a set of basic (constructional) elements and a set of required diagnostic signals. The abovementioned information constitutes the basis in the reliability and diagnostic examinations of technical objects. Issues concerning the presentation and modeling of technical objects are covered in those publications that describe reliability and diagnostic issues.

The author's own studies [5–9] constitute a new approach in the issues of the modeling of the technical object. The method to describe the internal structure of the technical object was presented in these studies. A decomposition of the object's structure is performed for this purpose to determine the set of basic (constructional) elements of the object. The technical object {O} is divided into levels, which are the ith functional units (systems) {E<sub>i</sub>}, levels—the object's functional units are divided into layers that include the jth basic elements. As a result of such a decomposition of the object, a set of the basic elements of the object {e<sub>i,j</sub>} is obtained. This division of the internal structure of the object is the most adequate one to being present in the model for the matrix form. In the matrix form of the model of the object's structure, matrix lines correspond to the levels—functional units (systems) of the object. Matrix columns present the arrangement of the primary elements of the object in a given ith functional unit of the object. Therefore, a matrix with a specific ith number of lines and a specified jth number of columns constitutes the model of the object's internal structure.

Another direction of reliability testing in the operation process of technical objects and systems is the use of Chapman–Kolmogorov equations in them. This is particularly evident in the works by J. Dyduch and others [10–13]. In their works were presented research and an analysis of power supply systems in transport telematics devices (PSSs in TTDs). The presented PPS consisted of a main power supply and a standby one. This enabled describing it with Chapman–Kolmogorov equations. The solutions lead to obtaining dependencies determining the probabilities of the PSS in TTD of staying in their functional states (full ability, partial ability, unreliability) in symbolic terms. The consecutive analysis determined the dependence between probability of PSS in TTD staying in full ability state RO and time restoring this state.

Technical diagnostics of technical devices is another essential problem which forms the basis in the organization of technical operations. The diagnostic examinations of devices are oriented towards the examination and identification of the technical state of the object examined. In the diagnostics of technical devices, the recognition of states in bivalent and trivalent logic is used. In the organization of the operation process, which renew the technical object, diagnoses determined by the diagnostician using trivalent logic are of the greatest practical significance. The studies by S. Duer [4–9] constitute the canon of achievements in this area.

The study by W. Kacalak et al., Z. Palkova et al. and others [14–25] includes a description of an effective measuring track, which constitutes an important element in the structure of a diagnostic system. In addition, theoretical grounds were presented for designing of a measuring system with the use of a computer measuring card, the task of which is to create a measuring database for the diagnostic system. The results of the study were supported with an example of an information measuring database for the device tested.

Issues regarding the use and operation of electrical equipment in wind farms and wind farms are presented by B. Badrzadeh et al., N. Pogaku et al. and others [1,26–32]. The works on the construction, functioning and modeling of electrical devices located in wind farms are well developed in these works.

The study by J. Dyduch, B. Epstein et al. and M. Siergiejczyk et al. includes a description of reliability–exploitation analysis is vital [12,13,30,31]. Electromagnetic compatibility of applied electrical and electronic devices is equally relevant, but this aspect is not scrutinized in this article. yet one must not ignore the influence of electromagnetic interference on the functioning of electronic devices [29–31].

An essential element in the modeling of the operation process for complex technical object is the development of a model of the renewal process for an intelligent maintenance system. These issues are presented in publications including those by B. Buchannan et al., S. Duer and others [4–9,14,15,33,34]. In his studies, the author presents issues related to determination of the systems maintenance models. For this purpose, the form (dimension) of the matrix of the object's structure is accepted. It is transformed to the form of the object's maintenance matrix. Elements in the maintenance matrix are assigned to the primary elements of the object. The elements of the object's maintenance matrix describe explicitly the subsets of those technical and technological activities which must be performed upon a given element of the object in order to its renewal. The process of assigning the elements of the object's structure to the adequate renewing activities with the use of appropriate materials and resources is a complicated task. These issues are continuously being developed and improved in the author's studies.

The issues of the modeling of the operation process of technical objects are presented in the following publications by T. Nakagawa, L. Pokoradi and others [2,5,6,12,30]. The author's studies [3] are important here, as well. In these studies, a mathematical approach is presented in the modeling of this process. The author interprets the states of the object in the operation process and the essence of changes (transitions) between them. An important element in the modeling of the operation process of the object is a presentation (use) in it of an approach to the organization of the object's renewal process in the maintenance system. A new approach that is developed in the author's studies is the use of the current state of the object in the organization of the operation go the operation of the object is the use of the object in the organization of the object is the use of the object in the organization of the object is the use of the object is a the object in the organization of the operation process, which is known as the operation of the object according to its state.

The subject of the article concerns the study of the efficiency of the operation process of complex technical objects of the class such as Wind Power Plant Equipment (WPPs). The subject is new in the literature. The study of the effectiveness of the process of operating complex technical objects is a complex process in the sense of its description and practical implementation. This type of study can be carried out in two ways. It is possible to perform the first one on the basis of testing the actual operation process of technical objects and devices while using them "during the object's life cycle". This examination, due to the long period of such examination, is unprofitable and expensive considering the duration of the examination. The second method of this study is implemented as a simulation based on models developed of the process of operating technical objects. In simulation tests of the operation process of wind farm equipment, a number of models on the basis of which the test will be performed need to be developed. The set of these models that appear in the operation process models include:

- technical object (WPPs);
- WPPs diagnosis process (system);
- the technical maintenance process of a given object (WPPs);

- WPPs operation process along with the adopted method of renewal.

For the purpose of a simulation testing of the wind farm operation process, this article presents three of its models.

- 1. **Model A**: an operation process of a wind power plant that uses an intelligent maintenance system with an artificial neural network.
- 2. **Model B:** an operation process of the object that uses information in bivalent logic: a model with a maintenance system organized by planning of its optimal prevention activities,
- 3. **Model C**: an operation process of a wind power plant with a maintenance system that is classically organized without any examination of the state in the assessment process: a strategy for the maintenance of the object with the period of prevention activities being planned.

Model A describes the process of operating wind farm equipment with a technical maintenance system implemented on the basis of diagnostic information regarding test information, and identifying the technical condition of the object tested. In the diagnostics of wind farm equipment, its diagnostics with states recognition in two- or three-valued logic is used. Diagnoses that include diagnostics using trivalent logic that renews the technical object are of the greatest practical significance in the organization of the operation process. The artificial neural network used in this model indicates that the diagnostic system used in this WPP exploitation process is an intelligent system. A description of this process of diagnosis with an artificial neural network is not the purpose and topic of the issues presented in this article. There are other models of the WPP exploitation process that are known and described models that appear in the studies contained in the bibliography.

Simulation tests of the operation process of technical objects must be carried out on the basis of input data. The input data in these simulation tests are determined on the basis of an analysis of the wind farm equipment operation process (WPP). The above-mentioned data are related to:

- trouble-free operation of a wind power plant (WPP);
- working time between wind farm damages (WPP);
- duration of wind farm repair (WPP);
- duration of inefficient wind farm shutdown (WPP).

This work presents a simulation study using the MATLAB program for the operation process of wind farm equipment. An important part of simulation research is to develop models of the process of operation of the tested system. The study describes the full program of simulation tests. At a later stage of the research, the Chapman–Kolmogorov equations will be undertaken and applied for this type of research.

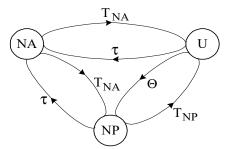
### 2. Modeling of the Operation Process of a Repairable Technical Object

### 2.1. Model A of the Operation Process of Wind Power Plant's Equipment with the Use of an Artificial Neural Network

A practical manner of the organization of a pass between the distinguished operation states of the object in its developed model is presented in Figure 1.

Symbol in the Figure 1. represent:

- U: state of operation states;
- NA: state of non-operation states.
- NP: state of planned repair;
- T<sub>NA</sub>: duration of unplanned repair;
- T<sub>NP</sub>: duration of planned repair;
- Θ: periodicity of the object's planned repair;
- $\tau$ : intensity of damages.



**Figure 1.** Graph of a model of an object's operation process with a servicing system which uses an artificial neural network which processes diagnostic information expressed in a trivalent evaluation of states.

From among the operation indices presented above, the availability factor was considered to be the most dependent from the changes of the operation process quality, and which is described with the following dependence:

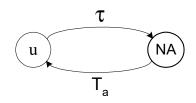
$$K_{g}(\Theta) = \frac{\int_{0}^{\Theta} R(t)dt}{\int_{0}^{\Theta} R(t)dt + T_{NP} \cdot F(\Theta)}$$
(1)

where the following stand for:

- T<sub>NP</sub>: mean duration of wind power plant scheduled repair,
- $F(\Theta)$ : value of the distribution function of time until damage in moment  $t = \Theta$ ,
- $R(\Theta) = 1 F(\Theta)$ : the value of survival function in moment  $t = \Theta$ .

2.2. Model B: An Operation Process of the Object Which Uses Information in the Bivalent Logic: A Model with a Maintenance System Organized by Planning of Its Optimal Prevention Activities

The model of an operation process of the object which uses information in the bivalent logic: a model with a maintenance system organized by planning of its optimal prevention activities is presented in Figure 2.



**Figure 2.** Graph of a model of an operation process of the object which uses information in the bivalent logic: a model with a maintenance system organized by planning of its optimal prevention activities.

Where the following stand for:

- τ: random time to damage;
- T<sub>a</sub>: emergency repair time;
- U: state of operation states;
- NA: state of non-operation states.

The optimal value of the periodicity of the execution of foreseen repairs  $\Theta$  in the object and the maximum value of the availability factor in the following form:

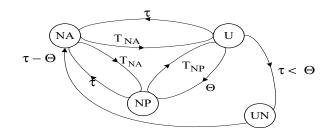
$$K_g = \frac{1}{1 + (T_a - T_p) \cdot \lambda(\Theta^*)}$$
<sup>(2)</sup>

where the following stand for:

- T: operation time;
- T<sub>a</sub>: emergency repair time;
- T<sub>P</sub>: mean duration of wind power plant scheduled repair;
- $\lambda(\Theta^*)$ : the function of the intensity of damages to wind power plant.

2.3. Model C: Model of an Operation Process of Wind Power Plant with a Maintenance System that is Classically Organized without Any Examination of the State in the Assessment Process: A Strategy for the Maintenance of the Object with the Period of Prevention Activities Being Planned

The model of an operation process of wind power plant with a maintenance system that is classically organized without any examination of the state in the assessment process is presented in Figure 3.



**Figure 3.** Graph of a model of an operation process of wind power plant with a maintenance system that is classically organized without any examination of the state in the assessment process.

Where the following stand for:

- τ: random time to damage
- T<sub>NP</sub>: mean duration of wind power plant scheduled repair;
- T<sub>NA</sub>: emergency repair time;
- T<sub>NP</sub>: mean duration of the object's scheduled repair;
- Θ: optimal periodicity of prophylactic servicing;
- U: operation states;
- NA: non-operation states;
- NP: state of planned repair;
- UN: incomplete operation states.

The model presented of the operation process describes in a dependence which determines availability factor  $K_g(\Theta)$  in the following form:

$$K_g(\Theta) = \frac{\int_{0}^{\Theta} R(t)dt}{\Theta + T_{NP} + (T_a - T_P) \cdot F(\Theta)}$$
(3)

where the following stand for:

- T<sub>NP</sub>: mean duration of wind power plant scheduled repair;
- T<sub>a</sub>: emergency repair time;
- T<sub>P</sub>: mean duration of the object's scheduled repair;
- Θ: optimal periodicity of prophylactic servicing;
- $F(\Theta) = P\{t < \Theta\}$ : value of the distribution function of time until damage in moment  $t = \Theta$ ;
- $R(t) = P\{t \ge \Theta\} = 1 F(t)$ : value of survival function in moment  $t = \Theta$ .

In the simulation investigations (Figure 4), the coefficient of the readiness of the operation process presented in the form of models (A, B and C) and described with the following dependences: (1, 2 and 3) was the subject of the investigations. The remaining input quantities for the research were accepted in the research on the grounds of [2-5] for the examined class of the technical object (T = 1000 [h]), which are defined from the accepted dependences in the following manner:

1. *Quantity of the time of a breakdown of wind power plant* ( $T_a$ ) is determined from the relation  $(T/T_a) = \{b_a\}$ , where the values of this set are as follows:

$$\{b_a\} = \{1, 2, 4, 5\} \tag{4}$$

2. The quantity of the time for the repair to regenerate wind power plant  $(T_p)$  is determined from the relation  $(T_a/T_p) = \{b_b\}$ , where the values of this set are as follows:

 $\{b_b\} = \{1; 0.5; 0.4; 0.3\} \tag{5}$ 

**Figure 4.** Algorithm of simulation investigations concerning the quality of the assessment of the operation process of the technical object.

The algorithm of simulation investigations concerning the quality of the assessment of the operation process of the technical object is presented in Figure 4.

#### 3. Program for Simulation of Qualitative Indexes in the Operation Process of Wind Power Plant

The traditional manner of the organization of prevention activities of wind power plant formed a system approach to the problem of maintenance among specialists and developed positive habits in the approach to technical devices (Figure 4). It is particularly evident in the scope of the organization of maintenance of power generation systems. A recognition of this system approach to the issues of the organization of technical maintenance constitutes a base in the development and improvement of operation knowledge. On this basis, the conduct of those specialists who regenerate wind power plant was studied and described in the form of algorithms.

For the needs of this study, the methods to obtain maintenance knowledge in the form of analytical knowledge were formalized. Specialist knowledge in this form has become the basis for the construction of intelligent maintenance systems. A method was developed to transform the available specialist knowledge of the human concerning the organization of prevention activities to a form which enables its use by the computer technology [9,11]. Determining the bases of the organization of intelligent maintenance systems offered a solution to the problem concerning coming into existence—the creation of the second element in the system of automatic regeneration of the functional properties of wind power plant, which is the regeneration unit of the use resource of the object. The issues of the maintenance of wind power plant known as the objects of continuous use or of readiness state for use, such as: medical devices: those which sustain life (an artificial lung-heart), etc., planes, radar systems, energy (powering) devices, etc. require a different approach to this class of devices: a manner of prevention activities for these devices. An automation of the organization process of the maintenance of the wind power plant devices with the use of intelligent diagnostic and maintenance systems creates the bases for the optimization of costs connected with the organization of prevention activities. The designed system of an automatic regeneration of the functional properties of wind power plant forms the bases for an optimization of costs connected with prevention activities. This system fully minimizes the costs connected with the organization of the maintenance system of an object (Figures 1-3).

The regeneration of a wind power plant takes place in time when it is required. This is ensured by an intelligent diagnostic system of the wind power plant which is constructed on the basis of an artificial neural network, especially such a network which reliably and credibly recognizes the states of the object for which prevention activities need to be performed. There are no losses: no costs connected with an ineffective use of the object, which may occur during operation when wind power plant is not fit, or it is in the state of incomplete fitness. This system eliminates the costs connected with the regeneration of those elements of wind power plant which do not require it and are in the state of fitness.

The designed intelligent maintenance system (including the intelligent diagnostic system) of the object ensures a regeneration of those internal (constructional) elements which really require this, are in the state of incomplete fitness (1) or unfitness (0). The assumption that model of wind power plant is operated in identical working conditions was accepted as the basis for the research program developed on based models of the operation process of an object. In the research program of the of models (Figures 1–3), the following was specified: those measurements which characterize the quality of the operation process of wind power plant, the conditions and order of the research, as well as specific loads and extortions which influence the models examined [3,6]. In order to determine the appropriate measure which characterizes the quality of wind power plant operation process, other quantities which describe the effectiveness of such a process must be analyzed.

The investigation into the reliability of a wind power plant after regeneration in the maintenance system on the basis of information from an artificial neural network requires the times of fitness (use) and unfitness (damages) to be known, which describe the object during real operation process. The

data obtained forms the basis for the simulation of wind power plant using the model of the operation process developed. The following measures of times are the required as input data for the research:

- use of object (T): the time when the object is in the state of fitness;
- removal of the unfitness of object (T<sub>a</sub>) (for objects which are not evaluated by a neural network);
- performance of preventive repair in time (T<sub>p</sub>);
- performance of prevention activities (θ) (for those objects which are not evaluated by a neural network), in a classical maintenance system.

The quantities obtained from the observations of the real operation process of the wind power plant being examined and a simulation experiment which is appropriately prepared and realized may constitute the source of the abovementioned input data for the research.

The simulation investigations were carried out for constant expenditures related to prevention activities over the whole period of operation for the time of the examination of the object (t = 1000 [hours]). The assessment of the real operation process is too much time-consuming; hence, three models of the operation process were developed for the needs of the research:

**Model A**: An operation process of wind power plant which uses an intelligent maintenance system with an artificial neural network (Figure 1).

**Model B:** An operation process of the object which uses information in the bivalent logic: a model with a maintenance system organized by planning of its optimal prevention activities (Figure 2).

**Model C**: An operation process of wind power plant with a maintenance system that is classically organized without any examination of the state in the assessment process: a strategy for the maintenance of the object with the period of prevention activities being planned (Figure 3).

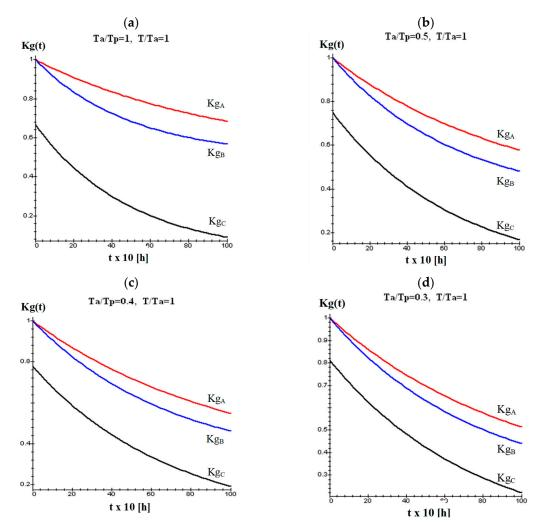
# 4. Assessment of the Effects of the Operation Process of Wind Power Plant's Equipment which Uses Different Models of Maintenance Systems

The investigations were carried out according to the following program: values (K<sub>g</sub>) are examined for models (A, B and C) on the grounds of dependences (1, 2 and 3), one after another for one value from set {b<sub>a</sub>} and for all the values of set {b<sub>b</sub>}. The results obtained from the simulation investigations of the operation process of wind power plant, which uses various models of maintenance systems (A, B and C models), are presented in (Figures 5–8). It is evident from an analysis of the results obtained from the investigations related to input data (T/T<sub>a</sub> = 1) and (T<sub>a</sub>/T<sub>p</sub> = {b<sub>b</sub>}) presented in (Figure 5) that during the examination concerning the influence of the time of prevention activities (T<sub>p</sub>) on the quality of the operation process of the object expressed with the value of readiness function (K<sub>g</sub>(t)), the highest value (K<sub>g</sub>(t)) is obtained for model A and it is (K<sub>gA</sub> = 0.79). It is evident from an analysis of the results obtained from the investigation in relation to the input data (T/T<sub>a</sub> = 2) and (T<sub>a</sub>/T<sub>p</sub> = {b<sub>b</sub>}) presented in (Figure 6) that during the examination concerning the influence of the time of prevention activities (T<sub>p</sub>) on the quality of the operation process of the object expressed with the value of readiness function (K<sub>g</sub>(t)), the highest value (K<sub>g</sub>(t)) is obtained in model A and it is (K<sub>gA</sub> = 0.69), while in the remaining models, results (K<sub>gB</sub> = 0.58, (K<sub>gC</sub> = 0.04) were obtained.

It is evident from an analysis of the results obtained from the investigations in relation to the input data  $(T/T_a = 4)$  and  $(T_a/T_p = \{b_b\})$  presented in (Figure 7) that during the examination concerning the influence of the time of prevention activities  $(T_p)$  on the quality of the operation process of wind power plant expressed with the value of readiness function  $(K_g(t))$ , the highest value  $(K_g(t))$  is obtained in model A and it is  $(K_{gA} = 0.58)$ , while in the remaining models, results  $(K_{gB} = 0.51 \text{ and } (K_{gC} = 0.02)$  were obtained. It is evident from an analysis of the results obtained from the investigations in relation to the input data  $(T/T_a = 5)$  and  $(T_a/T_p = \{b_b\})$  presented in (Figure 8) that during the examinations concerning the influence of the time of prevention activities  $(T_p)$  on the quality of the operation process of wind power plant expressed with the value of readiness function  $(K_g(t))$ , the highest value  $(K_g(t))$  was obtained in model A and it is  $(K_{gA} = 0.51)$ , while in the remaining models, results  $(K_g(t))$ , the highest value  $(K_g(t))$  was obtained in model A and it is  $(K_{gA} = 0.51)$ , while in the remaining models, results  $(K_{gB} = 0.48, K_{gC} = 0.0)$  were obtained.

- 1. Regeneration of the object in the designed intelligent maintenance system which uses the information from an artificial neural network;
- 2. A traditional manner of the organization of the maintenance system (model C);
- 3. Defined strategies of prevention activities in relation to the quality of the operation process;
- 4. An assessment of the quality of the operation process of the wind power plant with a traditional method of the organization of the maintenance system;
- 5. Conducting a qualitative assessment of the strategies adopted to maintain the fitness of the WPP for the quality of the operation process.

**Re Section 1.** It is evident from an analysis of the results obtained from the research presented in (Figures 5–8) that if the value of time ( $T_p$ ) increases towards time ( $T_a$ ) as presented in the form of dependences (4 and 5), the value of the quantity examined of the readiness coefficient for the individual models of the operation process (A, B and C models) increases. This conclusion seems be correct also because an increase of the duration of maintenance activities is connected with a larger—more complete scope of the preventive activities performed. A complete regeneration of the object in the maintenance system regenerates–restores the source (ability) of the object to perform its tasks. Therefore, the values of readiness function ( $K_g(t)$ ) increase with an increment of time ( $T_p$ ) in the investigations. In the models examined of the maintenance process (A, B and C models), the highest value of readiness function ( $K_g(t)$ ) is to be found for model A.

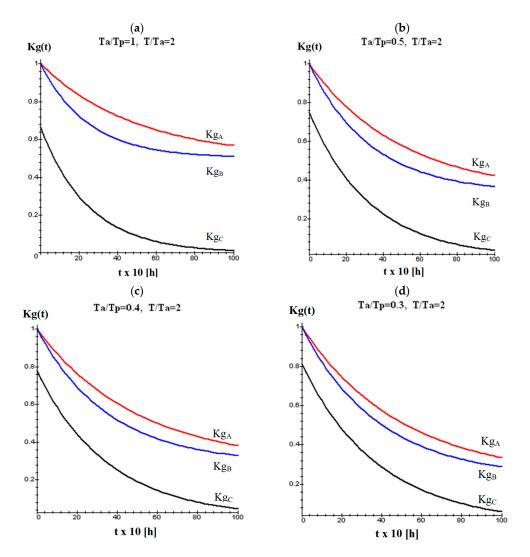


**Figure 5.** Courses of the readiness function  $K_g(t)$  of the operation process of wind power plant which uses various models of maintenance systems for condition  $T/T_a = 1$ .

Symbol in the Figure 5. represent: K<sub>g</sub>(t): availability function; t: operation time; T<sub>a</sub>: emergency repair time;

T<sub>P</sub>: mean duration of wind power plant scheduled repair.

On these grounds, it can be stated that the organization of the maintenance–regeneration system of wind power plant should be effectively improved. It is necessary to introduce and apply modern solutions, such as neural networks and expert systems, to support the organization of the prevention systems of technical objects, which have a significant influence on the quality of their operation process. It is evident from an analysis of the research results that an increment of the value of readiness function ( $\Delta K_g = K_{gA} - K_{gB}$ ), which constitutes the difference between value ( $K_g(t)$ ) for value ( $T/T_a = 1$ ) and ( $T_a/T_p = 1$ ) in A and B models, is ( $\Delta K_g = 0.21$ ). Therefore, it can be stated on these grounds that an automation of the regeneration process of wind power plant with the use of intelligent maintenance systems with SERV computer program is a modern and effective solution which supports this process [8].



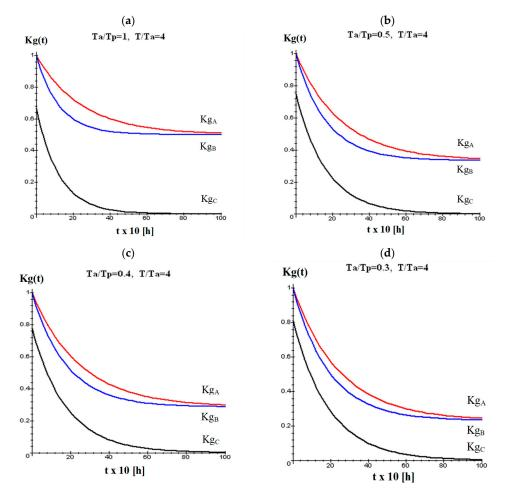
**Figure 6.** Courses of readiness function  $K_g(t)$  in the operation process of wind power plant which uses various models of maintenance systems for condition  $T/T_a = 2$ .

Symbol in the Figure 6. represent: K<sub>g</sub>(t): availability function; t: operation time;

T<sub>a</sub>: emergency repair time;

T<sub>P</sub>: mean duration of wind power plant scheduled repair.

**Re Section 2.** It is evident from an analysis of the results obtained from the investigations presented in (Figures 5–8) that if the value of time (T) increases in relation to time ( $T_a$ ) as presented in the form of dependences (4 and 5), the value of the examined readiness function for the individual models of the operation process (A, B and C models) increases. This research confirms that the object cannot be used without a regeneration of wind power plant in the maintenance system and a regeneration of wind power plant can be organized only by an emergency repair after a random damage which occurred to the object. An emergency repair in the object regenerates the damaged object partially only. A considerable part of time  $(T_a)$  is connected with the location of a damage–unfitness in the object and further with a replacement of the damaged element located with a new element. A check concerning the state of the object constitutes the final stage to remove the damage in the object after a replacement of the damaged element located with a new element. It is evident from this analysis of time  $(T_a)$  that in principle, there was no regeneration of wind power plant. Therefore, it is only the restoration of the state of the use which has occurred. It is evident from the analysis presented of the research results that the value of readiness function ( $K_g(t)$ ) with an increase (T) in relation to time ( $T_a$ ) decreases most clearly in model A from level ( $K_{gA} = 0.73$ ) with (T/T<sub>a</sub> = 1) to value ( $K_{gA} = 0.52$ ) at  $(T/T_a = 5)$ . The investigations carried out confirm that the provision of the required source–fitness to the object examined constitutes an important feature in the operation process of wind power plant so that the quality of the operation process could be satisfactory.



**Figure 7.** Courses of readiness function  $K_g(t)$  in the operation process of wind power plant which uses various models of maintenance systems for condition  $T/T_a = 4$ .

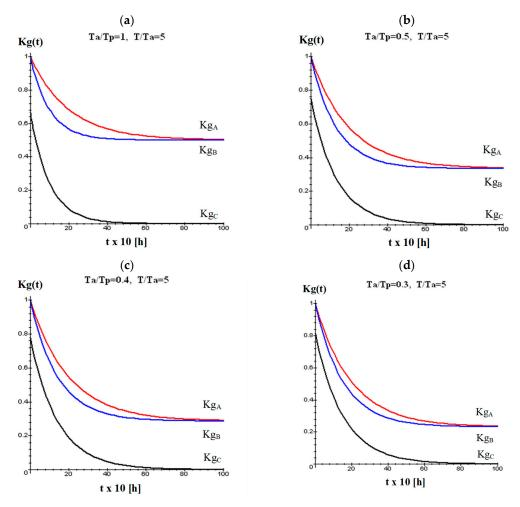
Symbol in the Figure 5. represent: K<sub>g</sub>(t): availability function; t: operation time;

T<sub>a</sub>: emergency repair time;

T<sub>P</sub>: mean duration of wind power plant scheduled repair.

**Re Section 3**. Provision of a qualitative assessment concerning the influence of the regeneration of an object in the intelligent maintenance system designed, which uses information from an artificial neural network, was an important objective of the comparative investigations [5]. It is evident from an analysis of the research results presented in (Figures 5–8) that this type of the organization of prevention activities, which is described by (model A) provides the largest qualitative effects of the operation process of wind power plant in relation to those organization of maintenance systems which do not use any diagnostic information—diagnoses.

The average range difference: an increment of the quality of the operation process of the object between model A and model B for data ( $T/T_a = 0.5$ ) and ( $T_a/T_p = 2$ ) is ( $\Delta K_g = K_{gA} - K_{gB} = 0.14$ ). Meanwhile, the same investigations in relation to model C provide the information that an increase of the quality of the operation process of wind power plant is then ( $\Delta K_g = K_{gA} - K_{gC} = 0.49$ ). Therefore, it can be found that the proposed organization of the operation system of wind power plant with the use of an intelligent maintenance system which functions on the basis of information from an artificial neural network is appropriate and brings about significant effects in the operation process of technical objects.



**Figure 8.** Courses of readiness function  $K_g(t)$  in the operation process of wind power plant which uses various models of maintenance systems for condition  $T/T_a = 5$ .

Symbol in the Figure 8. represent: K<sub>g</sub>(t): availability function; t: operation time; T<sub>a</sub>: emergency repair time;

T<sub>P</sub>: mean duration of wind power plant scheduled repair.

**Re Section 4.** An assessment of the quality of the operation process of an object with a traditional method of the organization of the maintenance system described in the form of model C was another type of the investigation of the models of the operation process of wind power plant. The research results obtained, which are presented in (Figures 5–8), confirm that the type of the organization of maintenance which is described with model C offers the smallest qualitative effects of the operation process of an object in relation to the organization of those maintenance systems which uses diagnoses that are expressed in trivalent logic (model B) or which uses diagnoses that are expressed in bivalent logic (model B).

In model C, the average value of readiness function ( $K_g(t)$ ) for value ( $T/T_a = 1$ ) and ( $T_a/T_p = 0.5$ ) is ( $K_g = 0.49$ ). It is evident from an analysis of the value of the readiness function between model A and model C that there is a difference ( $\Delta K_g = K_{gA} - K_{gC} = 0.57$ ) for values ( $T/T_a = 1$ ) and ( $T_a/T_p = 0.3$ ). The research confirms that the traditional method of the organization of prevention activities for wind power plant offers poor operation results in comparison with the effects obtained in (models A and B).

**Re Section 5.** Provision of a qualitative assessment concerning the influence of specific maintenance strategies on the quality of the operation process constituted another type of comparative research. Two maintenance strategies were the subject of investigations:

- 1. The first strategy concerns the regeneration of an object including an examination of its state. For this purpose, (model A) of the operation process was used, where an intelligent maintenance system designed which uses information from an artificial neural network is applied.
- 2. The strategy examined concerns prevention activities for the object with the foreseen period for the performance of the regeneration of the object; in the case of an occurrence of a damage in the object which is sooner than it results from the foreseen prevention, the object undergoes an emergency repair (model C).

It is evident from an analysis of the research results presented in (Figures 5–8) that the prevention strategy including an examination of the state of the object which is described in the form of (models A and B) offers the best qualitative effects in the operation process of wind power plant in comparison with strategy (b). The average range difference: an increment of the quality of the operation process of the object between models A and B and model C for data ( $T/T_a = 0.5$ ) and ( $T_a/T_p = 2$ ) is ( $\Delta K_g = K_{gA,B} - K_{gC} = 0.48$ ). Therefore, it can be found that the strategy proposed of the organization of the maintenance of wind power plant including an examination of their state, which is presented in the form of (model A) of the maintenance system of the technical object with the use of an intelligent maintenance system which functions on the basis of information from an artificial neural network, offers the best effects and a significant increment of the value of the readiness function of the operation process, which is ( $\Lambda K_g$ ) = 0.48); it is an appropriate solution.

#### 5. Conclusions

The article presents the organization, implementation and analysis of the simulations carried out for the evaluation of the quality of maintenance system of wind farm equipment (WPP). The important aspect for the reader is to present models of wind farm equipment (WPP) operation processes. The reader will find the issues of building and organizing the operation process of complex technical objects in [5,6,8]. Three models of wind farm equipment operation processes (WPP) were used for the simulations. The first model is Model A, an operation process of a wind power plant that uses an intelligent maintenance system with an artificial neural network. The second model is Model B, an operation process of the object which uses information in bivalent logic—a model with a maintenance

system organized by planning of its optimal prevention activities. The third is Model C, an operation process of a wind power plant with a maintenance system that is organized classically without any examination of the state in the assessment process: a strategy for object's maintenance is based on manual planning of prevention activities and arbitrary operator's selection of its scope.

The tested quantity that describes the WPP exploitation process is the readiness function Kg ( $\Theta$ ), where  $\Theta$  is optimal periodicity of prophylactic servicing. It is the velocity known in the literature and used as an analytical quantity that describes a given model of this process. Obtained test results confirm that a properly organized modern system for renewing wind farm equipment (WPP) based on diagnoses in 3-value logic is the most effective (Figures 5–8) [7,8]. The value of the Kg ( $\Theta$ ) value describing the qualitative assessment of the wind farm equipment operation process (WPP) is the highest for model A. Much worse results from the qualitative assessment of the wind farm equipment operation process assessment (WPP) are for models B and C. An interesting result of the study is the results obtained for model C. The value of the readiness function is at level 1 for models A and B. However, for model C, the value of the readiness function is at a level below 1. This is the result of a simulation analysis (study). It can be concluded on these grounds that in models A and B, WPP renewal based on the diagnostic information used in them is a full renovation of the object tested. In model C, however, refurbishment of an object in the form of WPP is not complete.

The results obtained from the simulations using the Matlab/Simulink software are presented graphically in charts (Figures 5–8). The article fills missing gaps in the literature regarding the examination of diagnoses in 2-value and 3-value logic, and the impact of these diagnoses on the qualitative assessment of the operation process of complex technical objects. The author presented a preliminary assessment of the use of diagnoses in 2 and 3-value logics in [8,9].

The best (optimal) system of the maintenance of wind power plant is a such where the object is regenerated precisely in the time when this is required. An intelligent evaluation system of an object, which is constructed on the basis of an artificial neural network, guarantees such an approach. The neural network designed is working reliably and recognizes well the states of the object as to which the repair activities are to be undertaken; maintenance is to be performed. There are no losses (costs) connected with an ineffective use of wind power plant, which may appear in the operation of the object when the said object is not fit or is in the state of an incomplete fitness. This system eliminates costs connected with the regeneration of unnecessary elements, i.e., those elements which do not require it and are in the state of fitness. The intelligent maintenance system designed for wind power plant guarantees a high effectiveness of the maintenance approach, i.e., it ensures a regeneration of those internal (structural) elements which really require this, that is they are in the state of an incomplete fitness {1} or unfitness {0} [7,9].

**Funding:** This research was funded by Department of Energy, Faculty of Mechanical Engineering, Technical University of Koszalin, Poland.

Conflicts of Interest: The author declares no conflict of interest.

#### References

- Badrzadeh, B.; Gupta, M.; Singh, N.; Petersson, A.; Max, L.; Høgdahl, M. Power system harmonic analysis in wind power plants—Part I: Study methodology and techniques. In Proceedings of the 2012 IEEE Industry Applications Society Annual Meeting, Las Vegas, NV, USA, 7–11 October 2012; pp. 1–11.
- 2. Bedkowski, L.; Dabrowski, T. Basic of the Maintenance Theory p. 2; WAT: Warsaw, Poland, 2006; p. 187.
- 3. Bernatowicz, D.; Duer, S.; Wrzesień, P. Expert system supporting the diagnosis of the wind farm equipments. In *Communications in Computer and Information Science*; Springer: Poznan, Poland, 2018; Volume 928, pp. 432–441.
- Buchannan, B.; Shortliffe, E. Rule—Based Expert Systems; Addison—Wesley Publishing Company: Boston, MA, USA, 1985; p. 387.
- 5. Duer, S. Investigation of the operation process of a repairable technical object in an expert servicing system with an artificial neural network. *Neural Comput. Appl.* **2010**, *19*, 767–774. [CrossRef]

- 6. Duer, S. Modelling of the operation process of repairable technical objects with the use information from an artificial neural network. *Expert Syst. Appl.* **2011**, *38*, 5867–5878. [CrossRef]
- 7. Duer, S. Artificial neural network in the control process of object's states basis for organization of a servicing system of a technical objects. *Neural Comput. Appl.* **2012**, *21*, 153–160. [CrossRef]
- 8. Duer, S. Examination of the reliability of a technical object after its regeneration in a maintenance system with an artificial neural network. *Neural Comput. Appl.* **2012**, *21*, 523–534. [CrossRef]
- 9. Duer, S.; Bernatowicz, D.; Wrzesień, P.; Duer, R. The diagnostic system with an artificial neural network for identifying states in multi-valued logic of a device wind power. In *Communications in Computer and Information Science*; Springer: Berlin, Germany, 2018; Volume 928, pp. 442–454.
- 10. Dempster, A.P. Upper and lower probabilities inducted by a multi-valued mapping. *Ann. Math. Stat.* **1967**, *38*, 325–339. [CrossRef]
- 11. Dhillon, B.S. *Applied Reliability and Quality, Fundamentals, Methods and Procedures;* Springer: London, UK, 2006; p. 186.
- 12. Dyduch, J.; Paś, J.; Rosiński, A. *The Basic of the Exploitation of Transport Electronic Systems*; Publishing House of Radom University of Technology: Radom, Poland, 2011.
- 13. Epstein, B.; Weissman, I. *Mathematical Models for Systems Reliability*; CRC Press/Taylor & Francis Group: Boca Raton, FL, USA, 2008.
- 14. Hayer-Roth, F.; Waterman, D.; Lenat, D. *Building Expert Systems*; Addison—Wesley Publishing Company: Boston, MA, USA, 1983; p. 321.
- 15. Hojjat, A.; Shih, L.H. *Machine Learning, Neural Networks, Genetic Algorithms and Fuzzy Systems*; John Wiley & Sons, Inc.: Hoboken, NJ, USA, 1995; p. 398.
- Kacalak, W.; Majewski, M. New Intelligent Interactive Automated Systems for Design of Machine Elements and Assemblies. In *Neural Information Processing. ICONIP 2012*; Lecture Notes in Computer Science; Springer: Berlin, Germany, 2012; Volume 7666, pp. 115–122.
- 17. Kunjumuhammed, L.P.; Pal, B.C.; Oates, C.; Dyke, K.L. Electrical oscillations in wind farm systems: Analysis and insight based on detailed modeling. *IEEE Trans. Sustain. Energy* **2016**, *7*, 51–62. [CrossRef]
- Lipinski, D.; Majewski, M. System for Monitoring and Optimization of Micro- and Nano-Machining Processes Using Intelligent Voice and Visual Communication. In *Intelligent Data Engineering and Automated Learning—IDEAL 2013*; Lecture Notes in Computer Science; Springer: Berlin, Germany, 2013; Volume 8206, pp. 16–23.
- 19. Mathirajan, M.; Chandru, V.; Sivakumar, A.I. Heuristic algorithms for scheduling heat-treatment furnaces of steel casting industries. *Sadahana* **2007**, *32*, 111–119. [CrossRef]
- Majewski, M.; Kacalak, W. Smart Control of Lifting Devices Using Patterns and Antipatterns. Advances in Intelligent Systems and Computing. In *Artificial Intelligence Trends in Intelligent Systems*; Springer: Cham, Switzerland, 2017; Volume 573, pp. 486–493. [CrossRef]
- 21. Majewski, M.; Kacalak, W. Innovative Intelligent Interaction Systems of Loader Cranes and Their Human Operators. Advances in Intelligent Systems and Computing. In *Artificial Intelligence Trends in Intelligent Systems;* Springer: Cham, Switzerland, 2017; Volume 573, pp. 474–485. [CrossRef]
- 22. Majewski, M.; Kacalak, W. Building Innovative Speech Interfaces using Patterns and Antipatterns of Commands for Controlling Loader Cranes. In Proceedings of the CSCI 2016, Las Vegas, NV, USA, 15–17 December 2016; pp. 525–530. [CrossRef]
- 23. Nakagawa, T. Maintenance Theory of Reliability; Springer: London, UK, 2005.
- 24. Nakagawa, T.; Ito, K. Optimal inspection policies for a storage system with degradation at periodic tests. *Math. Comput. Model.* **2000**, *31*, 191–195.
- 25. Palkova, Z.; Okenka, I. Programovanie; Slovak University of Agriculture: Nitra, Slovakia, 2007.
- 26. Pogaku, N.; Prodanovic, M.; Green, T.C. Modeling, analysis and testing of autonomous operation of an inverter-based microgrid. *IEEE Trans. Power Electron.* 2007, 22, 613–625. [CrossRef]
- 27. Pokoradi, L. Logical Tree of Mathematical Modeling. Theory Appl. Math. Comput. Sci. 2015, 5, 20–28.
- 28. Shahanaghi, K.; Babaei, H.; Bakhsha, A. A Chance Constrained Model for a Two Units Series Critical System Suffering From Continuous Deterioration. *Int. J. Ind. Eng. Prod. Res.* **2009**, *20*, 69–75.
- 29. Siergiejczyk, M.; Paś, J.; Rosiński, A. Issue of reliability–exploitation evaluation of electronic transport systems used in the railway environment with consideration of electromagnetic interference. *IET Intell. Transp. Syst.* **2016**, *10*, 587–593. [CrossRef]

- 30. Siergiejczyk, M.; Rosiński, A. Analysis of power supply maintenance in transport telematics system. *Solid State Phenom.* **2014**, 210, 14–19. [CrossRef]
- Siergiejczyk, M.; Stawowy, M. Modelling of uncertainty for continuity quality of Power supply. In *Risk, Reliability and Safety: Innovating Theory and Practice: Modelling of Uncertainty for Continuity Quality of Power Supply, Proceedings of the ESREL 2016, Glasgow, Scotland, 25–29 September 2016; Walls, L., Revie, M., Bedford, T.,* Eds.; CRC Press/Balkema: London, UK, 2017; pp. 667–671.
- 32. Sun, J. Impedance-based stability criterion for grid-connected inverters. *IEEE Trans. Power Electron.* 2011, 26, 3075–3078. [CrossRef]
- 33. Wiliams, J.M.; Zipser, D. A learning Algorithm for Continually Running Fully Recurrent Neural Networks. *Neural Comput.* **1989**, *1*, 270–280. [CrossRef]
- 34. Zajkowski, K. The method of solution of equations with coefficients that contain measurement errors, using artificial neural network. *Neural Comput. Appl.* **2014**, *24*, 431–439. [CrossRef] [PubMed]



 $\odot$  2020 by the author. Licensee MDPI, Basel, Switzerland. This article is an open access article distributed under the terms and conditions of the Creative Commons Attribution (CC BY) license (http://creativecommons.org/licenses/by/4.0/).