# Technical Aspects of Biofuel Production from Different Sources in Malaysia—A Review

#### Authors:

Shahabaldin Rezania, Bahareh Oryani, Jinwoo Cho, Farzaneh Sabbagh, Parveen Fatemeh Rupani, Amirreza Talaiekhozani, Negar Rahimi, Majid Lotfi Ghahroud

Date Submitted: 2020-12-22

Keywords: Malaysia, biodiesel, biohydrogen, bioethanol, biogas, biofuel production

#### Abstract:

Due to the depletion of fossil fuels, biofuel production from renewable sources has gained interest. Malaysia, as a tropical country with huge resources, has a high potential to produce different types of biofuels from renewable sources. In Malaysia, biofuels can be produced from various sources, such as lignocellulosic biomass, palm oil residues, and municipal wastes. Besides, biofuels are divided into two main categories, called liquid (bioethanol and biodiesel) and gaseous (biohydrogen and biogas). Malaysia agreed to reduce its greenhouse gas (GHG) emissions by 45% by 2030 as they signed the Paris agreement in 2016. Therefore, we reviewed the status and potential of Malaysia as one of the main biofuel producers in the world in recent years. The role of government and existing policies have been discussed to analyze the outlook of the biofuel industries in Malaysia.

Record Type: Published Article

Submitted To: LAPSE (Living Archive for Process Systems Engineering)

Citation (overall record, always the latest version):

Citation (this specific file, latest version):

Citation (this specific file, this version):

LAPSE:2020.1268-1

LAPSE:2020.1268-1v1

DOI of Published Version: https://doi.org/10.3390/pr8080993

License: Creative Commons Attribution 4.0 International (CC BY 4.0)





Review

# Technical Aspects of Biofuel Production from Different Sources in Malaysia—A Review

Shahabaldin Rezania <sup>1,\*</sup>, Bahareh Oryani <sup>2</sup>, Jinwoo Cho <sup>1,\*</sup>, Farzaneh Sabbagh <sup>3</sup>, Parveen Fatemeh Rupani <sup>4</sup>, Amirreza Talaiekhozani <sup>5</sup>, Negar Rahimi <sup>6</sup> and Majid Lotfi Ghahroud <sup>7</sup>

- Department of Environment and Energy, Sejong University, Seoul 05006, Korea
- Technology Management, Economics and Policy Program, College of Engineering, Seoul National University, 1 Gwanak-ro, Gwanak-gu, Seoul 08826, Korea; bahare.oryani@snu.ac.kr
- Department of Plant Sciences, Faculty of Biological Science, Alzahra University, Tehran 1993891176, Iran; f.sabagh@alzahra.ac.ir
- School of Energy and Power Engineering, Jiangsu University, Zhenjiang 212100, China; parveenrupani@gmail.com
- Department of Civil Engineering, Jami Institute of Technology, Isfahan 8491963395, Iran; atalaie@jami.ac.ir
- Department of Electrical Engineering, Mashhad Branch, Islamic Azad University, Mashhad 9187147578, Iran; rahiminegar43@gmail.com
- Department of Economics, Business school, Hankuk University of Foreign Studies, Seoul 02450, Korea; Majidlotfi@ut.ac.ir
- \* Correspondence: Shahab.rezania@sejong.ac.kr or Shahab\_rezania89@yahoo.com (S.R.); Jinwoocho@sejong.ac.kr (J.C.)

Received: 25 June 2020; Accepted: 13 August 2020; Published: 16 August 2020



**Abstract:** Due to the depletion of fossil fuels, biofuel production from renewable sources has gained interest. Malaysia, as a tropical country with huge resources, has a high potential to produce different types of biofuels from renewable sources. In Malaysia, biofuels can be produced from various sources, such as lignocellulosic biomass, palm oil residues, and municipal wastes. Besides, biofuels are divided into two main categories, called liquid (bioethanol and biodiesel) and gaseous (biohydrogen and biogas). Malaysia agreed to reduce its greenhouse gas (GHG) emissions by 45% by 2030 as they signed the Paris agreement in 2016. Therefore, we reviewed the status and potential of Malaysia as one of the main biofuel producers in the world in recent years. The role of government and existing policies have been discussed to analyze the outlook of the biofuel industries in Malaysia.

Keywords: biofuel production; biogas; bioethanol; biohydrogen; biodiesel; Malaysia

#### 1. Introduction

Recently, concerns about the depletion of conventional fuels (oil, natural gas, and coal), global warming, and the related environmental issues have drawn the government's, researchers', and policy-makers' attention to identifying new energy sources [1]. Consequently, biofuels could be considered as an alternative to reduce high dependence on diesel fuels [2]. Besides this, the over-utilization of conventional fuels and their side effects on the Earth has increased the demand for liquid fuels produced from biomass throughout the world. According to estimations, the bioenergy production would be increased 4.7 times (from  $9.7 \times 106$  to  $4.6 \times 107$  GJ/d) between 2016 and 2040. However, it is noteworthy to mention that the biofuel production process influences their environmental impact [3].

Conventional fuels accounted for 80% of the primary energy consumption throughout the world in 2019, out of which about 60% were consumed by the transport sector [4]. Biofuels are classified

Processes 2020, 8, 993 2 of 19

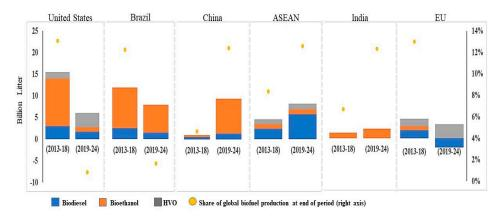
into four types, called bioethanol, biodiesel, biogas, and biohydrogen. Each type of these fuels can be produced from different sources, such as edible and non-edible or food-based and waste-based [3]. Consequently, the demand for biodiesel, biogas, and bioethanol has increased. Therefore, achieving balance in the market and meeting the growing demand needs more production [5].

Generally, biofuels are divided into four main categories based on their production sources. The first generation is food-based biofuels and has several advantages, such as low production cost and effective production methods, which result in lower CHG emissions. Hence, the main issue of this type of biofuel is competition with food, which is a critical problem for consideration [6].

The main feedstock for second-generation biofuels is biomass, which is classified into two groups: (1) agricultural residues, such as sweet sorghum, sugarcane bagasse, and straws; (2) forest residues, such as energy crops and woody plants [7,8].

Third-generation biofuels are called algae-based biofuels, with the advantage of higher productivities per unit of area than other biofuel types of crops [9]. Meanwhile, fourth-generation biofuel is named genetically modified algae, with advantages such as having no food-energy conflict, requiring no arable land, and having an easy conversion. It is in the early stages of development, as reported by Abdullah et al. [10].

Figure 1 shows the increasing worldwide trend of biofuel production, which will reach 25% by 2024 [11]. Asia accounts for half of the growth, in which China is the largest biofuel producer to ensure its energy security and improve air quality [12]. Brazil is the second largest producer; meanwhile. two-thirds of the total biofuel production will be provided by the United States and Brazil in 2024 [13].



**Figure 1.** Biofuel production growth worldwide. Hydrotreated Vegetable Oil (HVO). The Association of Southeast Asian Nations (ASEAN).

#### 2. Possible Biomass Sources for Biofuels Production in Malaysia

Tropical regions such as Association of Southeast Asian Nations (ASEAN) have large areas of natural arable land for biomass production, which could be used to produce biofuel. The ASEAN countries have promoted their national programs to increase their biofuel industry equipped with modern and advanced technologies [14], and [15]. The rate of energy demand has increased in Malaysia due to industrialization and the increasing population (32.4 million, with an annual growth rate of 1.4% in 2018), which could be a problem in the next 40 years because of fossil fuel resource depletion [16]. Moreover, still the transport sector consumed more than 70% of the total energy in Malaysia, which is petroleum-based diesel and gasoline fuels [17]. Besides this, Malaysia is a developing country that has planned and developed its biomass industry and is targeted to become a developed country by 2030 [18].

In the last three decades, Malaysia has become one of the most important poles of biofuel technology in the world due to its abundant natural sources (forests and agricultural fields cover 76% of its total land). In this regard, several strategies have been implemented by the Malaysian government [19].

Processes 2020, 8, 993 3 of 19

On the other hand, there are many sources such as biomass waste in Malaysia which can be used as a suitable replacement for fossil fuels [20–24]. This country produces 168 million tons of biomass annually, including rice husks, timber, coconut trunk fibers, oil palm waste, and municipal wastes.

For instance, Malaysia, with more than 20 million tonnes of palm oil production, placed as the world's second-largest producer in 2019 [25], and is forecasted to produce 20.3 million tonnes in 2020 [26]. It noteworthy to mention that Palm Oil Mill Effluent (POME) is wastewater produced from the oil palm industry and has environmental side effects if discharged into the environment. It contains a high level of organic nutrients, which can be converted to useful products such as biofuel [27]. Moreover, owning 58% of the world's palm oil production, Indonesia and Malaysia are considered the two largest producers [14]. In 2016, extracting 17.32 million tonnes of crude palm oil from the palm oil mills, oil palm plantations in Malaysia have surged to 5.74 million hectares [28].

POME is a potential source of biofuel production in Malaysia by approximately 58 million tons annually. Besides this, other agricultural products such as rubber, paddy, and different palm oil products have the potential to be used as sources of biofuel production. The oil palm residues are oil palm trunks, empty fruit bunches (EFBs), crude palm oil, oil palm trunk (OPT), Palm Kernel Shell (PKS), and mesocarp fiber [2]. Palm oil mill biomass mainly consists of cellulose (24–65%), hemicellulose (21–34%), and lignin (14–31%) [29]. The high cellulose content of oil palm biomass oil makes it a suitable source to produce different types of biofuels. Table 1 shows the oil palm plantation area based on the states in Malaysia.

State	Cultivation Area (Million Hectares/Year)			
Suite	2016	2017	2018	
Peninsular Malaysia	2.3	2.4	2.4	
Sabah and Sarawak	2.7	2.7	2.8	
Total	5.0	5.1	5.2	

**Table 1.** The cultivation field for oil palm in Malaysia.

Source: adopted from [30].

# 3. Biofuel Production in Malaysia

In the following sections, the potential of each biofuel type (bioethanol, biodiesel, biohydrogen, and biogas) in Malaysia is summarized and discussed. Then, the impact of these fuels on the Greenhouse Gas (GHG) emissions is investigated, and so are the government strategies and policies based on current development programs that have been undertaken.

#### 3.1. Bioethanol Production

One of the most beneficial biofuels is bioethanol, which can be substituted for fossil fuels [31,32]. Due to their low-cost production and lower GHG emissions, sugar-based feedstocks are a valuable candidate to be used for bioethanol production with a high yield [33,34]. Due to the existence of the rich tropical biodiversity in Malaysia and also the higher consumption of bioethanol by vehicles rather than biodiesel, the bioethanol market of Malaysia has gained attention from researchers [35,36].

In Malaysia, the technology for ethanol production has not been fully commercialized due to several barriers, such as (1) the high transportation cost from rural plantations to urban processing plants, (2) the high capital investment, and (3) the lack of advanced technology [37]. However, after the promulgation of biofuel policies in 2006 and the increase in palm oil production, a significant growth in bioethanol production was observed [2,38]. Biomass such as lignocellulosic material is used as a renewable energy source [39,40]. Lignocellulosic biomass contains lignin, cellulose, and hemicellulose in a complex structure. It requires taking a pretreatment step to break down the bonds inside the polymers to smaller subunits [39]. The bioethanol production process includes 1—pretreatment;

Processes 2020, 8, 993 4 of 19

2—hydrolysis; 3—fermentation; 4—distillation and ethanol recovery. In the pretreatment step, the lignocellulosic compounds deform the cellulose, lignin, and hemicellulose structure and degrade the crystallinity degree to make it ready for the hydrolysis step [41,42]. During hydrolysis, enzymes are used to cleave the carbohydrate chains, which has a direct effect on the quality of ethanol production [43,44]. Other influencing parameters for second-generation bioethanol production are the capital cost of the plant and the cost of feedstock, enzyme, and energy [45].

In the next step, microorganisms use the available sugars in pretreated biomass in the fermentation step. This process can be considered as Separate Hydrolysis and Fermentation (SHF) and Simultaneous Saccharification and Fermentation (SSF). In the SHF process, the separation of the fermentation and hydrolysis process occurs in two different stages, while SSF happens simultaneously [46]. Figure 2 illustrates the bioethanol production pathway from lignocellulosic materials.

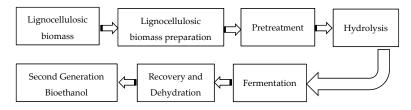


Figure 2. Pathway of ethanol production from lignocellulosic biomass.

The influential factors on bioethanol production can be listed as temperature, pH, and fermentation time. The ideal temperature and optimal pH range in the fermentation process to produce ethanol should be between 20 and 35 °C and 4 and 5, respectively [47]. In 2015, Aditiya et al. [48] used mechanical and acid pretreatment for rice straw biomass at 90 °C for 60 min, which had total glucose of 11.466 g/L. Additionally, the combination of acid pretreatment with enzymatic hydrolysis yielded a higher ethanol content (52.75%) than the acidic pretreatment (11.26%). In another study, Jung et al. [49] used oil palm empty bunches under dilute sulfuric acid pretreatment and microwaving at 190 °C, which led to a total glucose yield of 88.5% and an ethanol yield of 52.5%. Table 2 presents the recent studies of bioethanol production from different sources in Malaysia.

		1		,	
Feedstock	Pretreatment Type	Experiment Condition	Fermentation Condition (Temperature, pH, Duration)	Ethanol Yield	Reference
Sugarcane bagasse	NaOH	Anaerobic condition without agitation	50 °C for 2 days	4.5 g/100 g	[50]
Formosana wood chips	Acid steam explosion, bleached acid steam explosion	25 °C–160 °C, heating rate of 1.5 °C for 180 min	37 °C for 120 h	4.18 & 3.62 g/g	[51]
Frond part of banana plant	Ammonia	0.1 M NaOH 0.1 M H <sub>2</sub> SO <sub>4</sub>	30 °C, pH 6.8 57 h	45.75 g/L	[40]
Food waste	Hydrothermal and dilute acid pretreatment	Aseptic conditions	30 °C, pH at 6.5–7.0 for 120 h	0.42 g/g	[52]
Rice straw	Diluted acid	50 °C, pH 5.0 72 h	30 °C, pH 6.0	0.51 g/g	[53]
Oil-palm	Alkali	3% NaOH solid-liquid charge (1:8) 110 °C, 45 min	30 °C, 14–16 h	0.33 g/g	[54]
Oil palm frond	Hydrothermal	121 °C for 30 min	30 °C, 24 h	0.48 g/g	[43]
Oil palm empty fruit bunch	Bisulfite	180 °C for 30 min	30 °C, 24 h	48 g/L	[55]
Sago pith waste	Microwave-assisted acid	Drying: 2 h Milling: 1 min Hydrolysis:1 min	30 °C, 36 h	0.31 g/g	[44]
Palm empty fruit bunch	Organosolv	60 min at 120 °C	100 °C for 45 min	133.17 mg/L	[56]

30 °C, 72 h

0.42 g/g

[57]

70 °C for 24 h

Water Hyacinth

Acid

Table 2. Recent studies on bioethanol production from different sources in Malaysia.

Processes 2020, 8, 993 5 of 19

#### 3.2. Biodiesel Production

As a liquid biofuel and non-pollutant fuel, biodiesel could be regarded as an alternative to conventional fuels because of its advantages over fossil fuels [2]. One of the most significant benefits of biodiesel is its renewability property, which allows it to have lower toxicity levels and pollutant emissions. Being degradable biologically, and its applicability to be used as an engine fuel are other advantages of this fuel [58,59].

Due to the high production of palm oil in the world, Malaysia has been considered as one of the top palm-based biodiesel producers [60,61]. Producing biodiesel in this country dates back to late 2005 due to the lower price of crude palm oil compared to that of crude oil [61]. Malaysia has a promising trend only for biodiesel by 490 million liters in 2017, which is expected to reach 815 million liters in 2027, showing a 66% increase [62,63].

Indeed, based on the type and availability of the feedstock, biodiesel could be classified into two main groups, called edible and non-edible (vegetable oil, algal oil, waste animal oil, waste cooking oil) [64]. Different feedstocks could be used to produce biodiesel [63]. The first, second, and third generation of biodiesel are produced from edible oil, non-edible oil feedstocks, and algae oil, respectively. Compared to edible and non-edible feedstocks, algae has a high oil content (30–70%), which made it suitable for biodiesel production [63,65].

Besides this, selecting the feedstock to produce biodiesel mainly depends on the economic aspect of the country and the availability of the feedstock, which should be considered before deciding to select it. In Malaysia, the most common sources for biodiesel production are palm oil and coconut oil, while India uses non-edible vegetable oils, such as *Jatropha*, *Simarouba*, and *Karanja* [57,66,67].

The composition and purity of the obtained biodiesel are determined based on the used feedstock [63]. Besides this, the molar ratio (alcohol to oil), reaction temperature, time, concentration, and type of catalyst are the most influential factors in the production process [58]. There are two different approaches for biodiesel production: either single- (transesterification) or two- (ester-transesterification) step processes [68]. Due to its lower production cost, higher yield, and a more sustainable pathway, transesterification is the most common method for biodiesel production [58]. Producing biodiesel via transesterification includes the catalytic hydro processing of triglycerides and the thermal conversion of lignocellulose, employing gasification and pyrolysis [69]. The esters and glycerol are produced in transesterification from the reaction of triglyceride (free fatty acid) and alcohol. Based on the weight of biodiesel and glycerol, they settle on the top and bottom, after separating the end products of the transesterification [70]. The schematic process is shown in Figure 3 [58].

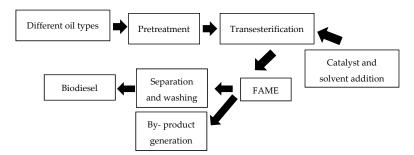


Figure 3. Biodiesel production via the transesterification process.

The recent studies on biodiesel production from different sources in Malaysia are reported in Table 3.

Processes 2020, 8, 993 6 of 19

		Experiment Condition					
Feedstock	Catalyst Type	Catalyst Loading (wt%)	Molar Ratio	Reaction Time (min)	Reaction Temperature (°C)	Biodiesel Yield (%)	Reference
Palm oil based WCO	LBC	5.47	12.21:1	55.26		up to 96.65	[71]
WCO	Na <sub>2</sub> O impregnated-CNTs nanocatalyst	5	20:1	240	90	97	[72]
WCO	BaSnO <sub>3</sub>	6	10:1	120	90	96	[73]
WCO	calcined fusion waste chicken and fish bones	1.98	10:1	114	65	89.5	[74]
OPEFB	(4-BDS)	20		420	110	98.1	[75]
A. korthalsii seeds	Marine barnacle	4.7%	12.2:1	180	65	97.12 ± 0.49	[76]
OPEFB	carbon-based solid acid	10%	50:1	480	100	FAME yield of 50.5%	[77]
Palm oil	La-dolomite catalyst	7		180	65	98.7	[78]

Table 3. Recent studies on biodiesel production from different sources in Malaysia.

LBC: activated limestone-based catalyst. 4-BDS: 4-benzenediazonium sulfonate. WCO: Waste Cooking Oil. Oil palm empty fruit bunch (OPEFB). Lanthanum complex dolomite (La-dolomite catalyst).

# 3.3. Biohydrogen Production

Hydrogen is an alternative renewable energy source that produces (122 kJ/g) energy and zero-carbon emission [79]. It can be replaced by non-renewable energy sources that will contribute about 8–10% of the world's total energy by 2025, as estimated by the US Department of Energy [80,81]. Hence, several studies have been conducted on biohydrogen production from lignocellulose biomass such as oil palm biomass. In a developing country such as Malaysia, biohydrogen could serve as a remarkable clean energy source. Therefore, hydrogen is getting more attention as a promising replacement for existing fossil fuels. Based on the estimation, Malaysia will have the highest mean real output growth rate of the biohydrogen sector from 2017 to 2040 of 5.02%, in comparison with countries such as Japan, China, India, and Korea [82].

The bio-conversion of lignocellulose biomass into hydrogen requires several pretreatment methods that include physical and chemical approaches for the delignification of the biomass [83]. For example, during the thermochemical process, temperature and pressure are maintained to change the structure of biomass chemically to be able to produce a high yield of hydrogen. Gasification and pyrolysis are amongst well-known thermochemical methods to produce hydrogen [84]. Hence, the biological processes encompass the presence of microorganisms during the fermentation process to break down the polysaccharides towards producing hydrogen [85,86].

The fermentative bacterium can convert complex organic wastes into hydrogen energy during the fermentation process. Therefore, the maximum yield of H<sub>2</sub> production has proportional influenced by the bacterial inoculum, substrate, and other physical parameters [87,88]. Facultative and obligate anaerobes are promising microorganisms for hydrogen production via fermentation. Particularly, facultatively anaerobic bacteria such as *Enterobacter aerogenes* and *Bacillus sp* effectively produce hydrogen in fermentation processes. Figure 4 illustrates the pathway conversion of palm oil mill waste to biofuel production, with an emphasis on producing hydrogen [89].

Oil palm mill wastes consist of cellulose and hemicellulose. They are rich in pentose and hexose, which makes them favorable substrates to produce biohydrogen. For instance, POME contains high concentrations of free fatty acids, which is a suitable substrate to be used in the fermentation process for hydrogen production [90]. Several studies reported the biohydrogen production from POME. As reported by Abdullah et al. [91], a 22% increase in hydrogen production with a yield of 1.88 mol H<sub>2</sub>/mol sugar obtained as POME was used as the feedstock. In addition, adjusting the C/N ratio can help to boost hydrogen production. It should be noted that excessive nitrogen could inhibit hydrogen production, while lower concentrations also cause nutrient deficiency and low-yield

Processes 2020, 8, 993 7 of 19

hydrogen production. Additionally, the C/N ratio directly affects the growth of microbes during the fermentation process for effective biohydrogen production [92].

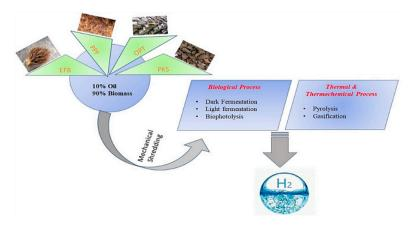


Figure 4. Biohydrogen production from palm oil mill biomass. PPF: palm pressed fiber.

Mishra et al. [93] isolated a novel mesophilic bacterial strain from palm oil mill sludge obtained from the FELDA palm oil industry in Pahang, Malaysia. The strain can produce the highest hydrogen yield of 2.42 mol H<sub>2</sub>/mol glucose. From results, indigenous isolated strains from palm oil biomass showed more positive impacts on hydrogen production compared to the exogenous sources. It is worth noticing that using a genetically modified organism like *Escherichia coli (E. coli)* is another useful pathway for increasing the substrate fermentation rate in hydrogen production [94]. Table 4 shows recent studies of biohydrogen production from POME in Malaysia.

		, , ,		•	
Feedstock	Pretreatment Type	Experiment Condition (Inoculum)	Fermentation (Temperature, pH)	Biohydrogen Yield	Reference
POME	No pretreatment	POME heat treated sludge (80 °C for 60 min)	55 °C/6.0	1.88 mol H <sub>2</sub> /mol sugar	[91]
РОМЕ	Ultrasonicated POME	POME heat treated sludge (heated at 70 °C for 10 min; 90 °C and 110 °C for 10 min)	37 °C/5.5	14.62 mL H <sub>2</sub> h <sup>-1</sup> g <sup>-1</sup>	[85]
POME	Pre-settled by keeping 24 h in cold treatment 4 °C	POME heated treated anaerobic sludge at 80 °C for 50 min	38 °C/5.5	3.2 mol H <sub>2</sub> /mol Sugar	[95]
POME	Pre-dark fermentation by Bacillus anthracis	Rhodo pseudomanas palustris in photo anaerobic sludge	30 °C/7.0	$3.07 \pm 0.66$ $H_2/mol$ -acetate	[96]
POME	Pre-settled by keeping 24 h in cold treatment 4 °C	POME digested sludge (heated 100 °C for 60 min)	38 °C/5.5	0.31 L H <sub>2</sub> g <sup>-1</sup> COD	[97]
POME	No pretreatment	Anaerobic sludge was heat treated at 75 °C, 85 °C and 110 °C for 10 min	37 °C/N. A.	$352 \text{ mL H}_2 \text{ h}^{-1} \text{ g}^{-1}$	[93]
POME	pH 8.5 with autoclave at 121 °C for 20 min	Engineered <i>E. coli</i> strain in LB medium, growth at 37 °C	37 °C/N. A.	0.66 mol H <sub>2</sub> /mol Sugar	[98]
POME	Acid hydrolysis by HCL (37% v/v)	Saccharification by Clostridium acetobutylicum (YM1)	38 °C/5.85	$108.35~{\rm mL~H_2~g^{-1}}$	[99]

Table 4. Recent studies of hydrogen production from different sources of oil palm biomass.

# 3.4. Biogas Production

Biogas is one of the most promising bioenergy alternatives to replace fossil fuels. It is a mixture of two principal gases, called methane and carbon dioxide. When the share of methane in biogas is more than 40%, it would be highly flammable and could be considered as a renewable energy

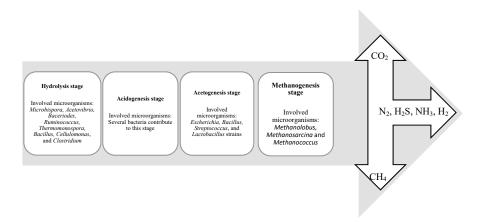
Processes 2020, 8, 993 8 of 19

source [100,101]. Many renewable sources such as lignocellulosic materials that include agricultural residues can be used to produce biogas due to their potential and characteristics [102]. There are several resources for the production of biogas, including industrial wastewater, urban wastewater, municipal solid waste, and lignocellulosic wastes [103]. Several biomass resources are available in Malaysian industries, such as palm oil, paddy, sugar, and wood. Palm oil industries produce 59.8 million tons of biomass per year, which is the most significant biomass source in Malaysia (Table 5).

<b>Industry Type</b>	Generation (Million tons/year)	Type of Generated Biomass	Potential Energy * (Million Tonnes)
Municipal solid waste	4.35	Municipal solid waste	-
		Empty fruit bunches	5.53
D 1 - 1	F0.0	Fronds and trunk	-
Palm oil	59.8	Fiber	3.99
		Shell	1.89
		Palm kernel	95
Paddy	2.14	Rice husk	0.17
		Rice straw	0.28
Sugar	1.11	Bagasse	0.069
XA7 1	0.3	Plywood residue	0.024
Wood	1.67	Sawdust	0.44
Stool **	N. A.	Animal wastes	$8.27 \times 10^9$ kWh/year

Table 5. Various resources of biomass in Malaysia and their estimated energy potential.

Biogas can be produced in an anaerobic digestion process. Organic compounds are decomposed into simpler compounds by anaerobic microorganisms. Then, in several consequent biological processes, these compounds are converted to final products such as methane, carbon dioxide, hydrogen, nitrogen, and hydrogen sulfide [106–108]. Anaerobic digestion is used to produce biogas from a wide range of materials, such as organic solid waste, agricultural biomass, food, and animal feces [104,109]. The biological conversion of biogas from organic wastes to generate bioenergy has several advantages over other forms of energy production from biomass. Those methods could be listed as biological biodiesel production from biomass, the incineration of biomass or biohydrogen, biobutanol, and bioethanol production [110]. Biologically, biogas is produced by a consortium of microorganisms in four stages, called hydrolysis, acidogenesis, acetogenesis, and methanogenesis (Figure 5).



**Figure 5.** Different stages of the biogas production process and the microorganisms involved in each stage.

The stage of organic waste hydrolysis can be carried out using several strains of bacteria such as *Microbispora, Acetovibrio, Bacteriodes, Ruminococcus, Thermomonospora, Bacillus, Cellulomonas,* and *Clostridium* [111]. Methanogenesis microorganisms are sensitive to pH. The optimal pH for

<sup>\*</sup> Potential energy generated (ton) = residue generated (ton)  $\times$  1000 kg  $\times$  calorific value (kJ/kg)/41,868,000 kJ. \*\* The potential of energy generated from stool is  $8.27 \times 10^9$  kWh/year. Sources: [104,105].

Processes 2020, 8, 993 9 of 19

methanogenesis microorganisms is from 7.2 to 7.8. In a pH below 6.8, the methane production is stopped by methanogens. The highest biogas production rate is usually between 41 and 43 °C, but can be increased for some substrates in thermophilic fermentation (52 °C to 56 °C) [101]. Table 6 shows recent studies of biogas production from different sources in Malaysia.

Feedstock	Pretreatment Type	Experiment Condition (Inoculum)	Hydrolyze and Acetogenesis Stages pH	Biogas Production Yield (L/g Fresh Mass)	Reference
Wheat and pearl millet straw	Biological treatment by Chaetomium globosporum	1.5 g/L	6	0.568	[112]
Oil palm empty fruit bunches	Prehydrolysis and bioaugmentation	20.7 g/L	7.2–7.5	0.349	[113]
Cow manure	Physical	0.5 g/L	N. A.	0.27	[114]
Food waste	N. A.	N. A.	4.8	0.7	[115]
POME	N. A.	75–80 g/L	3–3.2	0.06	[116]
Fresh cow dung	Physical (chopping)	N. A.	7	1.1–1.6	[117]
Cow manure	N. A.	N. A.	6.23-6.92	0.011	[118]
A mixture of grass silage, maize silage, hay, straw, molassess, and Bovigold	Biological pretreatment using Neocallimastix frontalis strains	N. A.	N. A.	0.6	[119]

N. A.: data not available.

# 4. Life Cycle Assessment and GHG Emission

Controlling environmental issues (especially GHG emissions) and recovering energy from organic wastes has drawn more attention. Therefore, to reduce GHG emissions, governments and policymakers have been initiated several policies to switch from conventional (fossil) fuels to renewable energy sources [120]. Malaysia also followed this trend by formulating the National Biofuel Policy (NBP) to reduce the country's reliance on fossil fuels. Based on this policy, the 5% palm-based biodiesel blend in conventional fossil diesel is mandatory, which helps the transport sector to reduce 1.03 million tonnes of GHG (4.9% of total road-emissions) [121,122]. Moreover, to commit to the obligations of the Paris Agreement, which was signed in 2016, the government should reduce its GHG emissions by 45% by 2030 compared to the Business as Usual (BaU) scenario in 2005 [123]. It should be noted that about 60% of GHG emissions are caused during the crop plantation stages, such as irrigation, fertilizer usage, and the diesel used for vehicles [124].

To achieve this goal, Malaysia has underlined a strategy to support the oil palm industry. As mentioned before, this industry is one of the most significant industrial sectors and is the growth engine of the country. Moreover, this strategy can relieve the environmental side effects [125]. Meanwhile, as reported by Abdul-Manan [125], the GHG saving from palm-based fuel has a limited effect due to the high demand for energy in Malaysia.

The Life Cycle Assessment (LCA) is a systematic tool to evaluate and analyze the environmental impacts of a product and the whole production process [126,127]. In the next sections, the LCA analysis for different biofuel production in Malaysia is discussed.

#### 4.1. LCA Analyses of Bioethanol Production

Several studies have been evaluated the GHG emission rate for bioethanol production from different sources in Malaysia using LCA analysis. For instance, the potential of bioethanol production from a lignocellulosic source (*Sri Kanji 1 cassava*) for energy efficiency, and the GHG emissions reduction was evaluated. Based on the results, the bioethanol production from Sri Kanji 1 cassava was energy-efficient, due to having a 25.68 MJ/L energy balance and a 3.98 MJ/L net energy ratio. They

Processes 2020, 8, 993 10 of 19

found that 73.2% of GHGs can be reduced by the conversion of one liter of cassava to ethanol [128]. In another study, the environmental aspects of bioethanol production from oil palm were evaluated using the LCA SimaPro 8 software [129]. They found that fermentation and transportation were the main contributors to fossil fuel energy consumption, in the range of 52–97%.

# 4.2. LCA Analyses of Biodiesel Production

Evaluating the environmental impacts of palm and Jatropha biodiesel production in Malaysia dates back a long time. As reported by Lam et al. [124], considering the whole life cycle chain, the  $CO_2$  sequestration from palm biodiesel was 20 times higher than that from jatropha biodiesel. In addition, 1 tonne of palm biodiesel production generated 43% more energy than Jatropha biodiesel. Another study has evaluated the energy ratio and  $CO_2$  emissions of palm and rapeseed biodiesel by employing the LCA approach. Based on the results, the energy ratio for palm biodiesel and rapeseed was obtained at 3.53 and 1.44, respectively, showing the suitability of palm biomass to produce biodiesel. Besides, the combustion of palm biodiesel as an eco-friendly fuel should cause a 38% reduction in  $CO_2$  emission per liter of combusted fuel in comparison to petrol [130]. Recently, Farid et al. [131] investigated the biodiesel production from WCO (Waste Cooking Oil) using a semi-industrial plant in Malaysia. Their results showed that if the price of B10 fuel was considered as USD 0.47/kg, the biodiesel production rate would be 3.68 million tonnes, at the level of 15 tonnes per batch per day with 330 production cycles annually.

#### 4.3. LCA Analyses of Biogas Production

The conversion of POME into biogas can provide effective waste management and reduce the dependence on fossil fuel sources, simultaneously [132]. Based on the results of the LCA analysis and the environmental performance of biogas production from POME, achieving the goal of sustainable development in biodiesel production in a short time forced decision-makers to pay more attention to agricultural fields at the plantation stage [133]. Using the SimaPro 8.5 software and the ReCiPe 2016 method to conduct the LCA approach, a recent study has evaluated the biogas production from POME. The results revealed the need for improvements in upstream stages, focus on land use, and fertilizer production. Their results showed that 0.04 ha of land was required to produce one ton of FFB, which has an impact of 511.79 kg CO<sub>2</sub>-eq [133]. Sharvini et al. [134] evaluated the LCA of POME in two different treatment technologies, called the Continuous Stirred Tank Reactor (CSTR), and Covered Lagoon Bio-digester (CLB). The results supported the effectiveness of the CSTR system to capture CO<sub>2</sub> and SO<sub>2</sub> compared to the CLB system (Table 7).

**Table 7.** Power of CSRT and CLB in capture  $CO_2$  and  $SO_2$ .

System	CO <sub>2</sub> kg/kWh	SO <sub>2</sub> kg/kWh
CSTR	0.39	2.06
CLB	4.09	0.15

Source: adopted from [134].

In another study, the LCA analysis of Malaysian oil palm products showed the production of one ton of FFB produced 119 kg  $CO_2$  eq by using a yield of 20.7 tonnes oil FFB/ha. The production of one ton of crude palm oil with biogas capture emitted 506–971 kg  $CO_2$  eq [135].

# 5. Government Strategies and Policies

Malaysia has accelerated its economic growth amongst the South East Asia countries. Indeed, it experienced a 5.4% growth per annum from 2010 to 2018. Moreover, gross national income per capita in Malaysia has reached more than USD \$15,000 [136]. For the sake of the implementation of the development plans, this country has experienced high economic growth. More precisely, from

Processes 2020, 8, 993 11 of 19

1970 to 2019 the Gross Domestic Product (GDP) has increased by 5.2 times (from 71.1 to 369.878 billion ringgits. However, the government and policymakers have paid more attention to economic activities and structured some strategies to boost the economy. Based on the estimation, the GDP would be increased from RM1.4 trillion in 2020 to RM2.6 trillion in 2030. Accordingly, the GDP per capita would rise more than two times (from RM 54.980 to RM117.260).

From the economic structure point of view, this country has been shifted from an agriculture-based economy to a manufacturing and services-based economy. Accordingly, the share of agriculture sector in GDP has been decreased from 31.8% to about 10%. Moreover, the economy will shift to knowledge-based and high value-added activities. Consequently, the share of skilled workers in total employment will be reached more than 40% in 2030 [137]. Increasing concerns about environmental issues, especially global warming, and pressures to achieve sustainable development goals have encouraged the government and policy-makers to follow the green-growth strategy [137].

Amongst the renewable sources in Malaysia, the biofuel sector is one of the most reliable engine drivers of economic growth. It is noteworthy to mention that despite approving the Five Fuel Diversification Policy in 2001, the share of renewable electricity was low (2%). Consequently, the government designed and structured the eleventh plan (2016–2020) based on the green growth strategy by expanding renewable sources. In this respect, the government has set a new goal to increase this share to 20% by 2025. The government has provided the RM 1.09 (\$0.28/L) subsidy to produce biodiesel in order to meet the target of controlling GHG emissions and its Paris agreement obligations [138]. In addition, 10 million tonnes of production of palm-based biodiesel in a year has been targeted by the Malaysian authorities [139].

The laboratory-scale experiments conducted in Malaysia showed the significant production of hydrogen from oil palm mill wastes. Hence, it can provide a platform for the large-scale production of biohydrogen at the industrial level as a sustainable and environmentally friendly energy. Achieving this governmental policy is vital to support the plantation towards developing biofuel technologies [83]. Besides this, to decrease GHG emissions in the agriculture sector, the government implemented two new regulations, called the management of used POME in the palm oil mill industries and preventing deforestation [28]. To control the environmental issues caused by road traffic emissions, the usage of energy-efficient vehicles, and biofuels, the government set the EURO 4M standards in 2013, and implemented them in RON97 in 2015. Hence, according to the eleventh plan, the EURO 5 standards and B15 (15% biodiesel blending) should be performed in 2020 [140].

#### 6. Conclusions and Future Perspectives

This paper reviewed the status of biofuel production in Malaysia as one of the top biofuel producers due to having abundant natural sources along with rapid economic growth in South East Asia. The following conclusions can be drawn:

- Lignocellulosic biomass and POME are two main sources to produce different biofuel types.
- Their potential is comparable with other sources in other countries and could be considered as green since they can reduce GHG significantly.
- Bioethanol production in Malaysia is based on using different woody and lignocellulosic biomass with the range of 0.3–4.5 g/g biomass to ethanol.
- An LCA analysis revealed the effectiveness of palm-based biodiesel compared to petrol in terms
  of energy output and GHG reduction.
- As biofuel production and export are increasing year by year in Malaysia, the government needs to have some initiatives for stakeholders to facilitate their production by providing advanced technologies.
- The outlook of biofuel in Malaysia depends on several sectors, such as the government, industries, and stakeholders, which need more integration to reach the country's needs.

**Author Contributions:** Conceptualization, and writing—original draft preparation, S.R.; Funding acquisition, supervision J.C.; Writing—review and editing B.O., F.S., P.F.R., and A.T.; Resources and visualization, N.R., and M.L.G. All authors have read and agreed to the published version of the manuscript.

**Funding:** The authors gratefully acknowledge the financial support for this work from the National Research Foundation of Korea (NRF) grant funded by the Korean government (NRF-2019R1A2C2089232).

Conflicts of Interest: The authors declare no conflict of interest.

#### References

- 1. Izmirlioglu, G.; Demirci, A. Improved simultaneous saccharification and fermentation of bioethanol from industrial potato waste with co-cultures of Aspergillus niger and Saccharomyces cerevisiae by medium optimization. *Fuel* **2016**, *185*, 684–691. [CrossRef]
- 2. Derman, E.; Abdulla, R.; Marbawi, H.; Sabullah, M.K. Oil palm empty fruit bunches as a promising feedstock for bioethanol production in Malaysia. *Renew. Energy* **2018**, *129*, 285–298. [CrossRef]
- 3. Correa, D.F.; Beyer, H.L.; Fargione, J.E.; Hill, J.D.; Possingham, H.P.; Thomas-Hall, S.R.; Schenk, P.M. Towards the implementation of sustainable biofuel production systems. *Renew. Sustain. Energy Rev.* **2019**, 107, 250–263. [CrossRef]
- 4. Haldar, D.; Purkait, M.K. Lignocellulosic conversion into value-added products: A review. *Process Biochem.* **2020**, *89*, 110–133. [CrossRef]
- 5. Van Fan, Y.; Perry, S.; Klemeš, J.J.; Lee, C.T. A review on air emissions assessment: Transportation. *J. Clean. Prod.* **2018**, *194*, 673–684. [CrossRef]
- 6. Naik, S.N.; Goud, V.V.; Rout, P.K.; Dalai, A.K. Production of first and second generation biofuels: A comprehensive review. *Renew. Sustain. Energy Rev.* **2010**, *14*, 578–597. [CrossRef]
- 7. Jiang, Y.; Lv, Y.; Wu, R.; Sui, Y.; Chen, C.; Xin, F.; Zhou, J.; Dong, W.; Jiang, M. Current status and perspectives on biobutanol production using lignocellulosic feedstocks. *Bioresour. Technol. Rep.* **2019**, *7*, 100245. [CrossRef]
- 8. Zabed, H.; Sahu, J.N.; Boyce, A.N.; Faruq, G. Fuel ethanol production from lignocellulosic biomass: An overview on feedstocks and technological approaches. *Renew. Sustain. Energy Rev.* **2016**, *66*, 751–774. [CrossRef]
- 9. Kamyab, H.; Chelliapan, S.; Shahbazian-Yassar, R.; Din, M.F.M.; Khademi, T.; Kumar, A.; Rezania, S. Evaluation of lipid content in microalgae biomass using palm oil mill effluent (Pome). *JOM* **2017**, *69*, 1361–1367. [CrossRef]
- 10. Abdullah, B.; Muhammad, S.A.F.S.; Shokravi, Z.; Ismail, S.; Kassim, K.A.; Mahmood, A.N.; Aziz, M.M.A. Fourth generation biofuel: A review on risks and mitigation strategies. *Renew. Sustain. Energy Rev.* **2019**, 107, 37–50. [CrossRef]
- 11. IEA. Biofuels Production Growth by Country/Region. IEA: Paris, France. Available online: https://www.iea.org/data-and-statistics/charts/biofuels-production-growth-by-country-region (accessed on 10 May 2020).
- 12. Renewables 2019 Market Analysis and Forecast from 2019 to 2024. Available online: https://www.iea.org/reports/renewables-2019 (accessed on 10 May 2020).
- 13. Birol, F. Renewables 2018: Market Analysis and Forecast from 2018 to 2023; International Energy Agency: Paris, France, 2018.
- 14. Jayed, M.H.; Masjuki, H.H.; Kalam, M.A.; Mahlia, T.M.I.; Husnawan, M.; Liaquat, A.M. Prospects of dedicated biodiesel engine vehicles in Malaysia and Indonesia. *Renew. Sustain. Energy Rev.* **2011**, *15*, 220–235. [CrossRef]
- 15. Mukherjee, I.; Sovacool, B.K. Palm oil-based biofuels and sustainability in southeast Asia: A review of Indonesia, Malaysia, and Thailand. *Renew. Sustain. Energy Rev.* **2014**, *37*, 1–12. [CrossRef]
- 16. Chua, S.C.; Oh, T.H. Review on Malaysia's national energy developments: Key policies, agencies, programmes and international involvements. *Renew. Sustain. Energy Rev.* **2010**, *14*, 2916–2925. [CrossRef]
- 17. Ong, H.C.; Mahlia, T.M.I.; Masjuki, H.H. A review on energy pattern and policy for transportation sector in Malaysia. *Renew. Sustain. Energy Rev.* **2012**, *16*, 532–542. [CrossRef]
- 18. How, B.S.; Ngan, S.L.; Hong, B.H.; Lam, H.L.; Ng, W.P.Q.; Yusup, S.; Ghani, W.A.W.A.K.; Kansha, Y.; Chan, Y.H.; Cheah, K.W.; et al. An outlook of Malaysian biomass industry commercialisation: Perspectives and challenges. *Renew. Sustain. Energy Rev.* **2019**, *113*, 109277. [CrossRef]

19. Department of Statistics Current Population Estimates, Malaysia, 2018–2019. Available online: https://www.dosm.gov.my (accessed on 15 June 2020).

- 20. Mekhilef, S.; Saidur, R.; Safari, A.; Mustaffa, W. Biomass energy in Malaysia: Current state and prospects. *Renew. Sustain. Energy Rev.* **2011**, *15*, 3360–3370. [CrossRef]
- 21. Fazeli, A.; Bakhtvar, F.; Jahanshaloo, L.; Sidik, N.A.C.; Bayat, A.E. Malaysia's stand on municipal solid waste conversion to energy: A review. *Renew. Sustain. Energy Rev.* **2016**, *58*, 1007–1016. [CrossRef]
- 22. Wu, Q.; Qiang, T.C.; Zeng, G.; Zhang, H.; Huang, Y.; Wang, Y. Sustainable and renewable energy from biomass wastes in palm oil industry: A case study in Malaysia. *Int. J. Hydrog. Energy* **2017**, 42, 23871–23877. [CrossRef]
- 23. Rezania, S.; Ponraj, M.; Din, M.F.M.; Songip, A.R.; Sairan, F.M.; Chelliapan, S. The diverse applications of water hyacinth with main focus on sustainable energy and production for new era: An overview. *Renew. Sustain. Energy Rev.* **2015**, *41*, 943–954. [CrossRef]
- 24. Rezania, S.; Din, M.F.M.; Mohamad, S.E.; Sohaili, J.; Taib, S.M.; Yusof, M.B.M.; Kamyab, H.; Darajeh, N.; Ahsan, A. Review on pretreatment methods and ethanol production from cellulosic water hyacinth. *BioResources* **2017**, *12*, 2108–2124.
- 25. Malaysian Palm Oil Board (MPOB). 2019. Available online: http://bepi.mpob.gov.my/news/detail.php?id= 28372 (accessed on 16 June 2020).
- 26. Malaysian Palm Oil Council (MPOC). Palm Oil Inventory Could Rise in Next Few Months. 2018. Available online: http://mpoc.org.my/palm-oil-inventory-could-rise-in-next-few-months (accessed on 10 January 2020).
- 27. Kamyab, H.; Chelliapan, S.; Din, M.F.M.; Rezania, S.; Khademi, T.; Kumar, A. Palm oil mill effluent as an environmental pollutant. *Palm Oil* **2018**, *13*, 13–28.
- 28. Szulczyk, K.R.; Khan, M.A.R. The potential and environmental ramifications of palm biodiesel: Evidence from Malaysia. *J. Clean. Prod.* **2018**, 203, 260–272. [CrossRef]
- 29. Palamae, S.; Dechatiwongse, P.; Choorit, W.; Chisti, Y.; Prasertsan, P. Cellulose and hemicellulose recovery from oil palm empty fruit bunch (EFB) fibers and production of sugars from the fibers. *Carbohydr. Polym.* **2017**, *155*, 491–497. [CrossRef] [PubMed]
- 30. Ghani, W.A.W.A.K.; Salleh, M.A.M.; Adam, S.N.; Shafri, H.Z.M.; Shaharum, S.N.; Lim, K.L.; Rubinsin, N.J.; Lam, H.L.; Hasan, A.; Samsatli, S.; et al. Sustainable bio-economy that delivers the environment–food–energy–water nexus objectives: The current status in Malaysia. *Food Bioprod. Process.* **2019**, *118*, 167–186. [CrossRef]
- 31. Rezania, S.; Oryani, B.; Cho, J.; Talaiekhozani, A.; Sabbagh, F.; Hashemi, B.; Rupani, P.F.; Mohammadi, A.A. Different pretreatment technologies of lignocellulosic biomass for bioethanol production: An overview. *Energy* **2020**, *199*, 117457. [CrossRef]
- 32. Hosseini, S.E.; Wahid, M.A. Utilization of palm solid residue as a source of renewable and sustainable energy in Malaysia. *Renew. Sustain. Energy Rev.* **2014**, *40*, 621–632. [CrossRef]
- 33. Tye, Y.Y.; Lee, K.T.; Abdullah, W.N.W.; Leh, C.P. Second-generation bioethanol as a sustainable energy source in Malaysia transportation sector: Status, potential and future prospects. *Renew. Sustain. Energy Rev.* **2011**, 15, 4521–4536. [CrossRef]
- 34. de Carvalho, A.L.; Antunes, C.H.; Freire, F. Economic-energy-environment analysis of prospective sugarcane bioethanol production in Brazil. *Appl. Energy* **2016**, *181*, 514–526. [CrossRef]
- 35. Aditiya, H.B.; Chong, W.T.; Mahlia, T.M.I.; Sebayang, A.H.; Berawi, M.A.; Nur, H. Second generation bioethanol potential from selected Malaysia's biodiversity biomasses: A review. *Waste Manag.* **2016**, *47*, 46–61. [CrossRef]
- 36. Lamers, P.; Hamelinck, C.; Junginger, M.; Faaij, A. International bioenergy trade—A review of past developments in the liquid biofuel market. *Renew. Sustain. Energy Rev.* **2011**, *15*, 2655–2676. [CrossRef]
- 37. Biofuel Annual Malaysia-USDA Gain Reports. 2017. Available online: https://apps.fas.usda.gov/newgainapi/api/report/downloadreportbyfilename?filename=BiofuelsAnnual\_KualaLumpur\_Malaysia\_10-24-2017. pdf (accessed on 10 May 2020).
- 38. Ayodele, B.V.; Alsaffar, M.A.; Mustapa, S.I. An overview of integration opportunities for sustainable bioethanol production from first-and second-generation sugar-based feedstocks. *J. Clean. Prod.* **2020**, 245, 118857. [CrossRef]

39. Sebayang, A.H.; Masjuki, H.H.; Chyuan, H.; Dharma, S.; Silitonga, A.S.; Kusumo, F.; Milano, J. Optimization of bioethanol production from sorghum grains using artificial neural networks integrated with ant colony. *Ind. Crop. Prod.* **2017**, *97*, 146–155. [CrossRef]

- 40. Shun, J.; Phapugrangkul, P.; Keong, C.; Lai, Z.; Hafizi, M.; Bakar, A.; Murugan, P. Biocatalysis and Agricultural Biotechnology Banana frond juice as novel fermentation substrate for bioethanol production by Saccharomyces cerevisiae. *Biocatal. Agric. Biotechnol.* **2019**, 21, 101293.
- 41. Aditiya, H.B.; Mahlia, T.M.I.; Chong, W.T.; Nur, H.; Sebayang, A.H. Second generation bioethanol production: A critical review. *Renew. Sustain. Energy Rev.* **2016**, *66*, 631–653. [CrossRef]
- 42. Abdullah, M.; Alharbi, H.; Hirai, S.; Tuan, H.A.; Akioka, S.; Shoji, W. Effects of chemical composition, mild alkaline pretreatment and particle size on mechanical, thermal, and structural properties of binderless lignocellulosic biopolymers prepared by hot-pressing raw microfibrillated Phoenix dactylifera and Cocos nucifera. *Polym. Test.* **2020**, *84*, 106384.
- 43. Soplah, S.; Abdullah, S.; Shirai, Y.; Amiruddin, A.; Ali, M.; Mustapha, M.; Ali, M.; Mill, P.O.I.L.; Mill, P.O.I.L. Case study: Preliminary assessment of integrated palm biomass biorefinery for bioethanol production utilizing non-food sugars from oil palm frond petiole. *Energy Convers. Manag.* **2016**, *108*, 233–242.
- 44. Kannan, S.; Rajkumar, T.; Kumar, D.; Saleh, A. Microwave assisted acid hydrolysis for bioethanol fuel production from sago pith waste. *Waste Manag.* **2019**, *86*, 80–86.
- 45. Rajendran, K.; Drielak, E.; Varma, V.S.; Muthusamy, S.; Kumar, G. Updates on the pretreatment of lignocellulosic feedstocks for bioenergy production—A review. *Biomass Convers. Biorefinery* **2018**, *8*, 471–483. [CrossRef]
- 46. Kazemi, H.; Panahi, S.; Dehhaghi, M.; Aghbashlo, M.; Karimi, K.; Tabatabaei, M. Conversion of residues from agro-food industry into bioethanol in Iran: An under-valued biofuel additive to phase out MTBE in gasoline. *Renew. Energy* **2020**, *145*, 699–710. [CrossRef]
- 47. Azhar, S.H.M.; Abdulla, R.; Jambo, S.A.; Marbawi, H.; Gansau, J.A.; Faik, A.A.M.; Rodrigues, K.F. Yeasts in sustainable bioethanol production: A review. *Biochem. Biophys. Rep.* **2017**, *10*, 1–11.
- 48. Aditiya, H.B.; Sing, K.P.; Hanif, M.; Mahlia, T.M.I. Effect of acid pretreatment on enzymatic hydrolysis in bioethanol production from rice straw. *Int. J. Technol.* **2015**, 2011, 3–10. [CrossRef]
- 49. Jung, Y.H.; Kim, I.J.; Kim, H.K.; Kim, K.H. Bioresource Technology Dilute acid pretreatment of lignocellulose for whole slurry ethanol fermentation. *Bioresour. Technol.* **2013**, *132*, 109–114. [CrossRef] [PubMed]
- Wan, L.; Cheng, G.; Seak, A.; Chua, M.; Fazly, M.; Patah, A. Chemical Engineering & Processing: Process Intensi fi cation Process intensi fi cation of cellulase and bioethanol production from sugarcane bagasse via an integrated sacchari fi cation and fermentation process. *Chem. Eng. Process. Process Intensif.* 2019, 142, 107528.
- 51. Ko, C.-H.; Yang, B.-Y.; Lin, L.-D.; Chang, F.-C.; Chen, W.-H. Impact of pretreatment methods on production of bioethanol and nanocrystalline cellulose. *J. Clean. Prod.* **2020**, 254, 119914. [CrossRef]
- 52. Hafid, H.S.; Nor'Aini, A.R.; Mokhtar, M.N.; Talib, A.T.; Baharuddin, A.S.; Kalsom, M.S.U. Over production of fermentable sugar for bioethanol production from carbohydrate-rich Malaysian food waste via sequential acid-enzymatic hydrolysis pretreatment. *Waste Manag.* **2017**, *67*, 95–105. [CrossRef]
- 53. Lin, T.; Guo, G.; Hwang, W.; Huang, S. Biomass and Bioenergy The addition of hydrolyzed rice straw in xylose fermentation by Pichia stipitis to increase bioethanol production at the pilot-scale. *Biomass Bioenergy* **2016**, *91*, 204–209. [CrossRef]
- Kamoldeen, A.A.; Keong, L.C.; Nadiah, W.; Abdullah, W.; Peng, L.C. Enhanced ethanol production from mild alkali-treated oil-palm empty fruit bunches via co-fermentation of glucose and xylose. *Renew. Energy* 2017, 107, 113–123. [CrossRef]
- 55. Tan, L.; Wang, M.; Li, X.; Li, H.; Zhao, J.; Qu, Y.; May, Y. Bioresource Technology Fractionation of oil palm empty fruit bunch by bisulfite pretreatment for the production of bioethanol and high value products. *Bioresour. Technol.* **2016**, 200, 572–578. [CrossRef]
- 56. Chyuan, H.; Mohamed, B.; Wen, C.; Fauzi, H.; Chen, W. Biomass and Bioenergy Effects of organosolv pretreatment and acid hydrolysis on palm empty fruit bunch (PEFB) as bioethanol feedstock. *Biomass Bioenergy* **2016**, *95*, 78–83.
- 57. Rezania, S.; Din, M.F.; Taib, S.M. Ethanol Production from Water Hyacinth (*Eichhornia crassipes*) Using Various Types of Enhancers Based on the Consumable Sugars. *Waste Biomass Valoriz.* **2017**, *9*, 939–946. [CrossRef]

Processes 2020, 8, 993 15 of 19

58. Rezania, S.; Oryani, B.; Park, J.; Hashemi, B.; Yadav, K.K.; Kwon, E.E.; Hur, J.; Cho, J. Review on transesterification of non-edible sources for biodiesel production with a focus on economic aspects, fuel properties and by-product applications. *Energy Convers. Manag.* **2019**, 201, 112155. [CrossRef]

- 59. Mansir, N.; Teo, S.H.; Rashid, U.; Saiman, M.I.; Tan, Y.P.; Alsultan, G.A.; Taufiq-Yap, Y.H. Modified waste egg shell derived bifunctional catalyst for biodiesel production from high FFA waste cooking oil. A review. *Renew. Sustain. Energy Rev.* **2018**, *82*, 3645–3655. [CrossRef]
- 60. Kumar, S.; Shrestha, P.; Salam, P.A. A review of biofuel policies in the major biofuel producing countries of ASEAN: Production, targets, policy drivers and impacts. *Renew. Sustain. Energy Rev.* **2013**, 26, 822–836. [CrossRef]
- 61. Mohammadi, S.; Arshad, F.M.; Ibragimov, A. Future prospects and policy implications for biodiesel production in Malaysia: A system dynamics approach. *Inst. Econ.* **2017**, *8*, 42–57.
- 62. Quah, R.V.; Tan, Y.H.; Mubarak, N.M.; Khalid, M.; Abdullah, E.C.; Nolasco-Hipolito, C. An overview of biodiesel production using recyclable biomass and non-biomass derived magnetic catalysts. *J. Environ. Chem. Eng.* **2019**, *7*, 103219. [CrossRef]
- 63. Singh, D.; Sharma, D.; Soni, S.L.; Sharma, S.; Sharma, P.K.; Jhalani, A. A review on feedstocks, production processes, and yield for different generations of biodiesel. *Fuel* **2019**, *262*, 116553. [CrossRef]
- 64. Demirbas, A. Production of biodiesel fuels from linseed oil using methanol and ethanol in non-catalytic SCF conditions. *Biomass Bioenergy* **2009**, *33*, 113–118. [CrossRef]
- 65. Ashnani, M.H.M.; Johari, A.; Hashim, H.; Hasani, E. A source of renewable energy in Malaysia, why biodiesel? *Renew. Sustain. Energy Rev.* **2014**, *35*, 244–257. [CrossRef]
- 66. Takase, M.; Zhao, T.; Zhang, M.; Chen, Y.; Liu, H.; Yang, L.; Wu, X. An expatiate review of neem, jatropha, rubber and karanja as multipurpose non-edible biodiesel resources and comparison of their fuel, engine and emission properties. *Renew. Sustain. Energy Rev.* **2015**, *43*, 495–520. [CrossRef]
- 67. Jayakumar, S.; Yusoff, M.M.; Rahim, M.H.A.; Maniam, G.P.; Govindan, N. The prospect of microalgal biodiesel using agro-industrial and industrial wastes in Malaysia. *Renew. Sustain. Energy Rev.* **2017**, 72, 33–47. [CrossRef]
- 68. Yusuf, N.; Kamarudin, S.K.; Yaakub, Z. Overview on the current trends in biodiesel production. *Energy Convers. Manag.* **2011**, 52, 2741–2751. [CrossRef]
- 69. Niculescu, R.; Clenci, A.; Iorga-Siman, V. Review on the use of diesel–Biodiesel–Alcohol blends in compression ignition engines. *Energies* **2019**, *12*, 1194. [CrossRef]
- 70. Mahmudul, H.M.; Hagos, F.Y.; Mamat, R.; Adam, A.A.; Ishak, W.F.W.; Alenezi, R. Production, characterization and performance of biodiesel as an alternative fuel in diesel engines—A review. *Renew. Sustain. Energy Rev.* **2017**, 72, 497–509. [CrossRef]
- 71. Ali, M.A.M.; Gimbun, J.; Lau, K.L.; Cheng, C.K.; Vo, D.-V.N.; Lam, S.S.; Yunus, R.M. Biodiesel synthesized from waste cooking oil in a continuous microwave assisted reactor reduced PM and NOx emissions. *Environ. Res.* **2020**, *185*, 109452.
- 72. Ibrahim, M.L.; Khalil, N.N.A.N.A.; Islam, A.; Rashid, U.; Ibrahim, S.F.; Mashuri, S.I.S.; Taufiq-Yap, Y.H. Preparation of Na<sub>2</sub>O supported CNTs nanocatalyst for efficient biodiesel production from waste-oil. *Energy Convers. Manag.* **2020**, 205, 112445. [CrossRef]
- 73. Farooq, M.; Ramli, A.; Naeem, A.; Noman, M.; Shah, L.A.; Khattak, N.S.; Perveen, F. A green route for biodiesel production from waste cooking oil over base heterogeneous catalyst. *Int. J. Energy Res.* **2019**, 43, 5438–5446. [CrossRef]
- 74. Tan, Y.H.; Abdullah, M.O.; Kansedo, J.; Mubarak, N.M.; San Chan, Y.; Nolasco-Hipolito, C. Biodiesel production from used cooking oil using green solid catalyst derived from calcined fusion waste chicken and fish bones. *Renew. Energy* **2019**, *139*, 696–706. [CrossRef]
- 75. Lim, S.; Yap, C.Y.; Pang, Y.L.; Wong, K.H. Biodiesel synthesis from oil palm empty fruit bunch biochar derived heterogeneous solid catalyst using 4-benzenediazonium sulfonate. *J. Hazard. Mater.* **2019**, 390, 121532. [CrossRef]
- 76. Manaf, I.S.A.; Rahim, M.H.A.; Govindan, N.; Maniam, G.P. A first report on biodiesel production from Aglaia korthalsii seed oil using waste marine barnacle as a solid catalyst. *Ind. Crops Prod.* **2018**, 125, 395–400. [CrossRef]

Processes 2020, 8, 993 16 of 19

77. Wong, W.-Y.; Lim, S.; Pang, Y.-L.; Shuit, S.-H.; Chen, W.-H.; Lee, K.-T. Synthesis of renewable heterogeneous acid catalyst from oil palm empty fruit bunch for glycerol-free biodiesel production. *Sci. Total Environ.* **2020**, 727, 138534. [CrossRef]

- 78. Zhao, S.; Niu, S.; Yu, H.; Ning, Y.; Zhang, X.; Li, X.; Zhang, Y.; Lu, C.; Han, K. Experimental investigation on biodiesel production through transesterification promoted by the La-dolomite catalyst. *Fuel* **2019**, 257, 116092. [CrossRef]
- 79. Dincer, I.; Acar, C. Smart energy solutions with hydrogen options. *Int. J. Hydrog. Energy* **2018**, 43, 8579–8599. [CrossRef]
- 80. Shao, W.; Wang, Q.; Rupani, P.F.; Krishnan, S.; Ahmad, F.; Rezania, S.; Rashid, M.A.; Sha, C.; Din, M.F.M. Biohydrogen production via thermophilic fermentation: A prospective application of Thermotoga species. *Energy* **2020**, *197*, 117199. [CrossRef]
- 81. Rezania, S.; Din, M.F.M.; Taib, S.M.; Sohaili, J.; Chelliapan, S.; Kamyab, H.; Saha, B.B. Review on fermentative biohydrogen production from water hyacinth, wheat straw and rice straw with focus on recent perspectives. *Int. J. Hydrog. Energy* **2017**, *42*, 20955–20969. [CrossRef]
- 82. Lee, D.-H. Building evaluation model of biohydrogen industry with circular economy in Asian countries. *Int. J. Hydrog. Energy* **2019**, *44*, 3278–3289. [CrossRef]
- 83. Alshati, A.; Almohammedawi, M.; Sachdev, M.S.; Kachaamy, T. Endoscopic management of colovaginal fistulas in advanced cancer patients. *VideoGIE* **2019**, *4*, 279–283. [CrossRef]
- 84. Aziz, M.M.A.; Kassim, K.A.; ElSergany, M.; Anuar, S.; Jorat, M.E.; Yaacob, H.; Ahsan, A.; Imteaz, M.A. Recent advances on palm oil mill effluent (POME) pretreatment and anaerobic reactor for sustainable biogas production. *Renew. Sustain. Energy Rev.* **2019**, *119*, 109603. [CrossRef]
- 85. Mishra, P.; Krishnan, S.; Rana, S.; Singh, L.; Sakinah, M.; Ab Wahid, Z. Outlook of fermentative hydrogen production techniques: An overview of dark, photo and integrated dark-photo fermentative approach to biomass. *Energy Strateg. Rev.* **2019**, 24, 27–37. [CrossRef]
- 86. Sivagurunathan, P.; Kumar, G.; Mudhoo, A.; Rene, E.R.; Saratale, G.D.; Kobayashi, T.; Xu, K.; Kim, S.-H.; Kim, D.-H. Fermentative hydrogen production using lignocellulose biomass: An overview of pre-treatment methods, inhibitor effects and detoxification experiences. *Renew. Sustain. Energy Rev.* **2017**, 77, 28–42. [CrossRef]
- 87. Mishra, P.; Thakur, S.; Singh, L.; Ab Wahid, Z.; Sakinah, M. Enhanced hydrogen production from palm oil mill effluent using two stage sequential dark and photo fermentation. *Int. J. Hydrog. Energy* **2016**, 41, 18431–18440. [CrossRef]
- 88. Singh, L.; Wahid, Z.A. Enhancement of hydrogen production from palm oil mill effluent via cell immobilisation technique. *Int. J. Energy Res.* **2015**, 39, 215–222. [CrossRef]
- 89. Radhakrishnan, S.; Prasad, S.; Kumar, S.; Subramanian, D. Production of Biohydrogen from Lignocellulosic Feedstocks. *Lignocellul. Biorefin. Technol.* **2020**, 47–67.
- 90. Mamimin, C.; Kongjan, P.; Sompong, O.; Prasertsan, P. Enhancement of biohythane production from solid waste by co-digestion with palm oil mill effluent in two-stage thermophilic fermentation. *Int. J. Hydrog. Energy* **2019**, 44, 17224–17237. [CrossRef]
- 91. Abdullah, M.F.; Jahim, J.M.; Abdul, P.M.; Mahmod, S.S. Effect of carbon/nitrogen ratio and ferric ion on the production of biohydrogen from palm oil mill effluent (POME). *Biocatal. Agric. Biotechnol.* **2020**, 23, 101445. [CrossRef]
- 92. del Pilar Anzola-Rojas, M.; da Fonseca, S.G.; da Silva, C.C.; de Oliveira, V.M.; Zaiat, M. The use of the carbon/nitrogen ratio and specific organic loading rate as tools for improving biohydrogen production in fixed-bed reactors. *Biotechnol. Rep.* **2015**, *5*, 46–54. [CrossRef]
- 93. Mishra, P.; Thakur, S.; Singh, L.; Krishnan, S.; Sakinah, M.; Ab Wahid, Z. Fermentative hydrogen production from indigenous mesophilic strain Bacillus anthracis PUNAJAN 1 newly isolated from palm oil mill effluent. *Int. J. Hydrog. Energy* **2017**, *42*, 16054–16063. [CrossRef]
- 94. Valle, A.; Cantero, D.; Bolívara, J. Metabolic engineering for the optimization of hydrogen production in *Escherichia coli*: A review. *Biotechnol. Adv.* **2019**, *37*, 616–633. [CrossRef]
- 95. Akhbari, A.; Zinatizadeh, A.A.; Vafaeifard, M.; Mohammadi, P.; Syirat, Z.B.; Ibrahim, S. Effect of operational variables on biological hydrogen production from palm oil mill effluent by dark fermentation using response surface methodology. *Desalin. Water Treat* **2019**, *137*, 101–113. [CrossRef]

Processes 2020, 8, 993 17 of 19

96. Mishra, P.; Singh, L.; Ab Wahid, Z.; Krishnan, S.; Rana, S.; Islam, M.A.; Sakinah, M.; Ameen, F.; Syed, A. Photohydrogen production from dark-fermented palm oil mill effluent (DPOME) and statistical optimization: Renewable substrate for hydrogen. *J. Clean. Prod.* **2018**, *199*, 11–17. [CrossRef]

- 97. Mohammadi, P.; Ibrahim, S.; Annuar, M.S.M.; Khashij, M.; Mousavi, S.A.; Zinatizadeh, A. Optimization of fermentative hydrogen production from palm oil mill effluent in an up-flow anaerobic sludge blanket fixed film bioreactor. *Sustain. Environ. Res.* **2017**, 27, 238–244. [CrossRef]
- 98. Taifor, A.F.; Zakaria, M.R.; Yusoff, M.Z.M.; Toshinari, M.; Hassan, M.A.; Shirai, Y. Elucidating substrate utilization in biohydrogen production from palm oil mill effluent by Escherichia coli. *Int. J. Hydrog. Energy* **2017**, *42*, 5812–5819. [CrossRef]
- 99. Azman, N.F.; Abdeshahian, P.; Al-Shorgani, N.K.N.; Hamid, A.A.; Kalil, M.S. Production of hydrogen energy from dilute acid-hydrolyzed palm oil mill effluent in dark fermentation using an empirical model. *Int. J. Hydrog. Energy* **2016**, *41*, 16373–16384. [CrossRef]
- 100. Khandaker, N.R.; Islam, S.M.S.; Shakin, U.F. Biogas Generation from Rice Cooking Wastewater. *J. Environ. Treat. Tech.* **2020**, *8*, 794–796.
- 101. Parsaee, M.; Kiani, M.K.D.; Karimi, K. A review of biogas production from sugarcane vinasse. *Bioenergy* **2019**, *122*, 117–125. [CrossRef]
- 102. Meyer, A.K.P.; Ehimen, E.A.; Holm-Nielsen, J.B. Future European biogas: Animal manure, straw and grass potentials for a sustainable European biogas production. *Biomass Bioenergy* **2018**, *111*, 154–164. [CrossRef]
- 103. Wellinger, A.; Murphy, J.D.; Baxter, D. *The Biogas Handbook: Science, Production and Applications*; Elsevier: London, UK, 2013; ISBN 0857097415.
- 104. Abdeshahian, P.; Lim, J.S.; Ho, W.S.; Hashim, H.; Lee, C.T. Potential of biogas production from farm animal waste in Malaysia. *Renew. Sustain. Energy Rev.* **2016**, *60*, 714–723. [CrossRef]
- 105. Hosseini, S.E.; Wahid, M.A. Feasibility study of biogas production and utilization as a source of renewable energy in Malaysia. *Renew. Sustain. Energy Rev.* **2013**, *19*, 454–462. [CrossRef]
- 106. Yong, Z.; Dong, Y.; Zhang, X.; Tan, T. Anaerobic co-digestion of food waste and straw for biogas production. *Renew. Energy* **2015**, *78*, 527–530. [CrossRef]
- 107. Gebrezgabher, S.A.; Meuwissen, M.P.M.; Prins, B.A.M.; Lansink, A.G.J.M.O. Economic analysis of anaerobic digestion—A case of Green power biogas plant in The Netherlands. *NJAS-Wagening. J. Life Sci.* **2010**, *57*, 109–115. [CrossRef]
- 108. Çelik, İ.; Demirer, G.N. Biogas production from pistachio (Pistacia vera L.) processing waste. *Biocatal. Agric. Biotechnol.* **2015**, *4*, 767–772. [CrossRef]
- 109. Loh, S.K.; Nasrin, A.B.; Azri, S.M.; Adela, B.N.; Muzzammil, N.; Jay, T.D.; Eleanor, R.A.S.; Lim, W.S.; Choo, Y.M.; Kaltschmitt, M. First Report on Malaysia's experiences and development in biogas capture and utilization from palm oil mill effluent under the Economic Transformation Programme: Current and future perspectives. *Renew. Sustain. Energy Rev.* **2017**, *74*, 1257–1274. [CrossRef]
- 110. Pazuch, F.A.; Nogueira, C.E.C.; Souza, S.N.M.; Micuanski, V.C.; Friedrich, L.; Lenz, A.M. Economic evaluation of the replacement of sugar cane bagasse by vinasse, as a source of energy in a power plant in the state of Paraná, Brazil. *Renew. Sustain. Energy Rev.* **2017**, *76*, 34–42. [CrossRef]
- 111. Christy, P.M.; Gopinath, L.R.; Divya, D. A review on anaerobic decomposition and enhancement of biogas production through enzymes and microorganisms. *Renew. Sustain. Energy Rev.* **2014**, 34, 167–173. [CrossRef]
- 112. Yadav, M.; Singh, A.; Balan, V.; Pareek, N.; Vivekanand, V. Biological treatment of lignocellulosic biomass by Chaetomium globosporum: Process derivation and improved biogas production. *Int. J. Biol. Macromol.* **2019**, 128, 176–183. [CrossRef] [PubMed]
- 113. Suksong, W.; Kongjan, P.; Prasertsan, P.; Sompong, O. Thermotolerant cellulolytic Clostridiaceae and Lachnospiraceae rich consortium enhanced biogas production from oil palm empty fruit bunches by solid-state anaerobic digestion. *Bioresour. Technol.* 2019, 291, 121851. [CrossRef] [PubMed]
- 114. Zulfah, Z.; Nazaitulshila, R.; Noor, A.U.; Shahrul, I. The effect of two pre-treatment methods on biogas production potential from cow manure. *J. Sustain. Sci. Manag.* **2019**, *14*, 12–16.
- 115. Chin, K.L.; Nurliyana, M.Y.; San H'ng, P.; Lee, C.L.; Go, W.Z.; San Khoo, P.; Nazrin, R.A.R.; Ashikin, S.N. Effects of Bacterial Bio-augmentation on the Methane Potential from Facultative Digestion of Palm Oil Mill Effluent and Empty Fruit Bunch. *Waste Biomass Valoriz.* **2019**, 1–12. [CrossRef]

Processes 2020, 8, 993 18 of 19

116. Suksong, W.; Tukanghan, W.; Promnuan, K.; Kongjan, P.; Reungsang, A.; Insam, H.; Sompong, O. Biogas production from palm oil mill effluent and empty fruit bunches by coupled liquid and solid-state anaerobic digestion. *Bioresour. Technol.* **2020**, 296, 122304. [CrossRef]

- 117. Sawyerr, N.; Trois, C.; Workneh, T. Optimization of Biogas Yield through co-digestion of Cassava Biomass and Vegetable & Fruits waste at Mesophilic Temperatures. *Int. J. Renew. Energy Res.* **2019**, *9*, 771–782.
- 118. Zulkifli, Z.B.; Rasit, N.B.; Umor, N.A.; Ismail, S. The effect of A. Fumigatus SK1 and trichoderma sp. on the biogas production from cow manure. *Malays. J. Fundam. Appl. Sci.* **2018**, *14*, 353–359. [CrossRef]
- 119. Dollhofer, V.; Dandikas, V.; Dorn-In, S.; Bauer, C.; Lebuhn, M.; Bauer, J. Accelerated biogas production from lignocellulosic biomass after pre-treatment with Neocallimastix frontalis. *Bioresour. Technol.* **2018**, 264, 219–227. [CrossRef] [PubMed]
- 120. Aziz, N.I.H.A.; Hanafiah, M.M.; Gheewala, S.H. A review on life cycle assessment of biogas production: Challenges and future perspectives in Malaysia. *Biomass Bioenergy* **2019**, 122, 361–374. [CrossRef]
- 121. Abdul-Manan, A.F.N.; Baharuddin, A.; Chang, L.W. Application of theory-based evaluation for the critical analysis of national biofuel policy: A case study in Malaysia. *Eval. Program Plan.* **2015**, *52*, 39–49. [CrossRef] [PubMed]
- 122. Hassan, M.N.A.; Jaramillo, P.; Griffin, W.M. Life cycle GHG emissions from Malaysian oil palm bioenergy development: The impact on transportation sector's energy security. *Energy Policy* **2011**, *39*, 2615–2625. [CrossRef]
- 123. Elbehri, A.; Segerstedt, A.; Liu, P. Biofuels and the Sustainability Challenge: A Global Assessment of Sustainability Issues, Trends and Policies for Biofuels and Related Feedstocks; Food and Agriculture Organization of the United Nations (FAO): Rome, Italy, 2013; ISBN 9251074143.
- 124. Lam, M.K.; Lee, K.T.; Mohamed, A.R. Life cycle assessment for the production of biodiesel: A case study in Malaysia for palm oil versus jatropha oil. *Biofuels Bioprod. Biorefin. Innov. Sustain. Econ.* **2009**, *3*, 601–612. [CrossRef]
- 125. Abdul-Manan, A.F.N. Lifecycle GHG emissions of palm biodiesel: Unintended market effects negate direct benefits of the Malaysian Economic Transformation Plan (ETP). *Energy Policy* **2017**, *104*, 56–65. [CrossRef]
- 126. International Organization for Standardization. *Environmental Management: Life Cycle Assessment; Principles and Framework*; ISO: Geneva, Switzerland, 2006.
- 127. Prasad, S.; Singh, A.; Korres, N.E.; Rathore, D.; Sevda, S.; Pant, D. Sustainable utilization of crop residues for energy generation: A life cycle assessment (LCA) perspective. *Bioresour. Technol.* **2020**, 303, 122964. [CrossRef]
- 128. Hanif, M.; Mahlia, T.M.I.; Aditiya, H.B.; Bakar, A. Energy and environmental assessments of bioethanol production from Sri Kanji 1 cassava in Malaysia. *Biofuel Res. J.* **2017**, *4*, 537–544. [CrossRef]
- 129. YUSOF, M.; Hanim, S.J.; Roslan, A.M.; Ibrahim, K.N.; ABDULLAH, S.; Soplah, S.; Zakaria, M.R.; Hassan, M.A.; Shirai, Y. Life Cycle Assessment for Bioethanol Production from Oil Palm Frond Juice in an Oil Palm Based Biorefinery. *Sustainability* **2019**, *11*, 6928. [CrossRef]
- 130. Yee, K.F.; Tan, K.T.; Abdullah, A.Z.; Lee, K.T. Life cycle assessment of palm biodiesel: Revealing facts and benefits for sustainability. *Appl. Energy* **2009**, *86*, S189–S196. [CrossRef]
- 131. Farid, M.A.A.; Roslan, A.M.; Hassan, M.A.; Hasan, M.Y.; Othman, M.R.; Shirai, Y. Net energy and techno-economic assessment of biodiesel production from waste cooking oil using a semi-industrial plant: A Malaysia perspective. *Sustain. Energy Technol. Assess.* **2020**, *39*, 100700. [CrossRef]
- 132. Chin, M.J.; Poh, P.E.; Tey, B.T.; Chan, E.S.; Chin, K.L. Biogas from palm oil mill effluent (POME): Opportunities and challenges from Malaysia's perspective. *Renew. Sustain. Energy Rev.* **2013**, *26*, 717–726. [CrossRef]
- 133. Aziz, N.I.H.A.; Hanafiah, M.M. Life cycle analysis of biogas production from anaerobic digestion of palm oil mill effluent. *Renew. Energy* **2020**, *145*, 847–857. [CrossRef]
- 134. Sharvini, S.R.; Noor, Z.Z.; Chong, C.S.; Stringer, L.C.; Glew, D. Energy generation from palm oil mill effluent: A life cycle assessment of two biogas technologies. *Energy* **2020**, *191*, 116513. [CrossRef]
- 135. Choo, Y.M.; Muhamad, H.; Hashim, Z.; Subramaniam, V.; Puah, C.W.; Tan, Y. Determination of GHG contributions by subsystems in the oil palm supply chain using the LCA approach. *Int. J. Life Cycle Assess.* **2011**, *16*, 669–681. [CrossRef]
- 136. Ab Hamid, M.F.; Basar, U.A.; Asid, R.; Sulaiman, W.F.W.; Bahri, E.N.A.; Sulaiman, N.F.C.; Ramli, N. *Issues and Challenges in the Malaysian Economy: Towards Inclusive Growth*; Emerald Group Publishing: Bingley, UK, 2019; ISBN 1838674799.

137. Chang, R.-D.; Zuo, J.; Zhao, Z.-Y.; Zillante, G.; Gan, X.-L.; Soebarto, V. Evolving theories of sustainability and firms: History, future directions and implications for renewable energy research. *Renew. Sustain. Energy Rev.* **2017**, 72, 48–56. [CrossRef]

- 138. Kaman, Z.K.; Salleh, S.F.; Ishak, W.W.M. Renewable Energy (RE) and Theory on Business Sustainability: Malaysia Policy Development. *Int. J. Eng. Adv. Technol.* **2019**, *8*, 623–627.
- 139. Johari, A.; Nyakuma, B.B.; Nor, S.H.M.; Mat, R.; Hashim, H.; Ahmad, A.; Zakaria, Z.Y.; Abdullah, T.A.T. The challenges and prospects of palm oil based biodiesel in Malaysia. *Energy* **2015**, *81*, 255–261. [CrossRef]
- 140. Rahim, N.A.; Che, H.S.; Hasanuzzaman, M.; Habib, A. Toward Cleaner Cities: Renewable Energy Initiatives in Malaysia. In *Devising a Clean Energy Strategy for Asian Cities*; Springer: New York, NY, USA, 2019; pp. 165–185.



© 2020 by the authors. Licensee MDPI, Basel, Switzerland. This article is an open access article distributed under the terms and conditions of the Creative Commons Attribution (CC BY) license (http://creativecommons.org/licenses/by/4.0/).